# THE MAHATMA GANDHI UNIVERSITY UNDER GRADUATE PROGRAMMES (HONOURS) SYLLABUS

**MGU-UGP** (Honours)

(2024 Admission Onwards)



**Faculty: Science** 

**BoS: Zoology** 

Bachelor of Science (Honours) Zoology

Mahatma Gandhi University Priyadarshini Hills Kottayam – 686560, Kerala, India

#### **CONTENTS**

#### Title

- 1. Preface
- 2. Board of Studies & External Experts
- 3. Syllabus Index
- 4. Semester I
- **5.** Introduction to Zoology
- **6.** Biological Basis of Behavior I (for those who are opting Behavioral Biology as Minor)
- 7. Ornamental Fish Farming and Aquarium Keeping
- 8. Semester II
- 9. Environmental Biology
- 10. Biological Basis of Behavior II (for those who are opting Behavioral Biology as Minor)
- 11. Pet Care and Management
- 12. Semester III
- 13. Protistan Diversity and Animal Diversity Non Chordata- I
- 14. Animal Diversity Non Chordata- II
- 15. Ethology
- 16. Value Added Products of Animals
- 17. Applied Zoology
- 18. Biological Basis of Behavior III (for those who are opting Behavioral Biology as Minor)
- 19. Human Diseases and Their Management
- 20. Science of Happiness & Human Rights
- 21. Semester IV
- 22. Animal Diversity Chordata-I
- 23. Biological Chemistry
- 24. General Toxicology
- 25. Health, Nutrition and Wellness
- 26. Functional Zoology
- 27. Biological Basis of Behavior IV (for those who are opting Behavioral Biology as Minor)

- 28. Emergency Life Support and First Aid
- 29. Comprehensive Fitness

#### 30. Semester V

- 31. Animal Diversity Chordata –II
- 32. Cell Biology and Molecular Biology
- 33. Fundamentals of Genetics
- 34. Biotechnology Principles and Practices
- 35. Wildlife Management
- 36. Climate Change and Disaster Risk Reduction
- 37. Food and Water Quality Management
- 38. Aquarium Fabrication and setting (for those who are opting Aquaculture as Minor )

#### 39. Semester VI

- 40. Microbiology and Basic Immunology
- 41. Physiology and Endocrinology
- 42. Reproductive Biology and Teratology
- 43. Zoogeography and Evolutionary Biology
- 44. Fundamentals of Parasitology
- 45. Responsible Tourism
- 46. Artificial Fish Feed Preparation (for those who are opting Aquaculture as Minor)
- 47. Reproductive Health and Sex Education

#### 48. Semester VII

- 49. Biophysics, Instrumentation and Diagnostic Imaging Techniques
- 50. Biostatistics and Research Methodology
- 51. Advanced Genetics
- 52. Economic Entomology
- 53. Aquafarming
- 54. Live Stock and Poultry Management
- 55. Solid Waste Management

#### 56. Semester VIII

- 57. Advanced Immunology
- 58. Animal Systematics
- 59. Pandemic Science
- 60. Developmental Biology
- 61. Aquatic Biology
- 62. Fishing and Fish Processing Technologies
- 63. Biological Specimen Preparation Techniques
- 64. Bioinformatics and Computational Biology
- 65. Guidelines for evaluation of internship programme
- 66. Guidelines for Project Evaluation
- 67. Participants of Syllabus Revision Workshop

#### **PREFACE**

University Grants Commission has put forward the concept of Four Year Under-Graduate Program which envisions a paradigm shift from a teacher-centric to student centric higher education system in India. The same has been recommended for implementation by Kerala Higher Education Council. As per the Regulations of Mahatma Gandhi University, Board of Studies of Zoology has designed a curriculum which gives importance to skill - based education where the graduate attributes are first set to design the programs, courses and supplementary activities.

The framework provides an exit option at the end of third year, with BSc Degree in Zoology. Continuing into the fourth year a student can either opt for BSc Honours in Zoology, or BSc Honours with Researchin Zoology. The learning outcomes-based curriculum framework is intended to provide a comprehensive foundation to the subject and to help students develop the ability to successfully continue with further studies and research in the subject while they are equipped with required skills at various stages. The framework is designed to equip students with valuable cognitive abilities and skills so that they are successful in meeting diverse needs of professional careers in a developing and knowledge-based society. The curriculum framework considers the need to maintain globally competitive standards of achievement in terms of the knowledge and skills in Zoology and allied courses, develop scientific orientation, spirit of enquiry, problem solving skills and human and professional values which foster rational and critical thinking in the students. This course opens a plethora of opportunities in different fields right from classical to Applied Zoology.

Our curriculum is carefully crafted to blend theoretical foundations with practical applications, ensuring that the student develops both a deep understanding of core concepts and the skills necessary to apply them in real-world contexts. Through a combination of lectures, laboratory work, field trips, and research projects, student will gain hands-on experience and cultivate critical thinking, problem-solving, and analytical skills essential for success in the field of Zoology.

The curriculum integrates a variety of skill enhancement courses, value-added courses, and multidisciplinary courses to complement the core studies in Zoology. These additional components are carefully curated to enhance the academic journey and prepare students for the challenges and opportunities ahead.

**Field studies** complement laboratory research by providing real-world validation of experimental findings. Field courses and field trips allow students to gain hands-on experience in zoological research and foster a deeper appreciation for the natural world.

A student of BSc Zoology (Honours) with Research have to undertake a **research project** of 12 credits. It offers several significant benefits, promoting inquiry-based learning, where students take an active role in driving their own learning process and develop a strong foundation for future academic or professional endeavours in the field of their interest and spark further inquiry.

**Internship** during the summer vacation of second year provides students with the opportunity to gain real-world experience in their chosen field of study. It offers the chance to develop and enhance a wide range of skills, including communication, teamwork, problem-solving, time management, adaptability and professional growth.

The BoS of Zoology proudly submit this newly designed curriculum for Four Year Under-Graduate Program in Zoology for implementation from the coming academic year onwards, earnestly hoping to provide a comprehensive and enriching learning experience to the students preparing them for the challenges and opportunities of the future. We place on record our heartfelt and boundless thanks to the entire team of Mahatma Gandhi University as well as faculty of Zoology of the colleges under Mahatma Gandhi University whose constant and selfless efforts has been instrumental in designing this syllabus.



# Courses which have study tour/ field visits/institution visit

SI.No.	Semester	Course type	Name of Course	Site
1	1	DSC A	Introduction to Zoology	<ol> <li>Nature camp, butterfly garden, museum, pearl culture farm.(any 2)</li> <li>Any 2 research institutes</li> <li>Visit and interact with any two entrepreneurs from different fields and submit the report</li> </ol>
2	1	MDC	Ornamental Fish Farming & Aquarium Keeping	1. An ornamental fish farm
3	2	DSC A	Environmental Biology	1. Any polluted site and preparation of a report with observation and remedial measures.
4	2	MDC	Pet Care and Management	1. Nearby Veterinary hospital & report submission on different pet diseases
5	3	DSC B	Applied Zoology	1. Any 2 units (Poultry, Dairy, Apiculture or Aquaculture
6	3	VAC	Science of Happiness & Human Rights	1.An old age homes/hospitals/slum areas or any other disadvantaged groups and Extend help and social service
7	5	DSC	Animal Diversity Chordata II	1. Zoo/Protected Area (2 fields) 4 days
8	5	DSE	Climate Change & Disaster Risk Reduction	<ol> <li>Field work at areas with history of natural disasters in Kerala – Report submission and Presentation.</li> <li>Visit to disaster prone areas and report</li> </ol>
9	6	SEC	Responsible Tourism	<ol> <li>Survey on the award winners in the Responsible Tourism sector locally for the past 2 years &amp; prepare the case study report.</li> <li>Identify an unpopular tourist spot &amp; formulate strategies to revive &amp; turn it to successful</li> <li>Visit different tourist destinations and prepare report on their functioning.</li> </ol>
10	7	DCC	Biophysics, Instrumentation & Diagnostic Imaging Techniques	Institutional Visit for understanding the instrumentation and working of Techniques
11	7	DCE	Aquafarming	1. To Aquaculture systems to survey diseases/parasites/ feeds used
12	8	DCC	Advanced Immunology	1. Lab visit to see WIDAL Test, Western Blotting, ELISA, VDRL Test
13	8	DCC	Animal Systematics	1. To Zoology museum

14	8	DCE	Pandemic	Science		1. Research institution visit						
15	8	DCE	Aquatic B	iology		1. To a Sewage treatment plant/Marine						
			_			bioreserve/Fisheries Institutes						
16	8	DCE	Fishing	&	Fish	1. Net	factories,	boat	building			
			Processing	technol	ogies	yards/	institutions.					

#### **Courses with Practical and Records**

Sl.	Semester	Course	Name of Course							
No		type	traduction to 700 logy							
1	1	DSC A	Introduction to Zoology							
2	1	MDC	Ornamental Fish Farming and Aquarium Keeping							
3	2	DSC A	Environmental Biology							
4	2	MDC	Pet care and management							
5	3	DSC A	Protistan Diversity & Animal Diversity Non-Chordata- I							
6	3	DSC	Animal Diversity Non-Chordata- II							
7	3	DSC B	Applied Zoology							
8	4	DSC A	Animal Diversity Chordata-I							
9	4	DSC A	logical Chemistry							
10	4	DSC B	actional Zoology							
11	5	DSC	imal Diversity Chordata –II							
12	5	DSC	ell Biology and Molecular Biology							
13	6	DSE	Reproductive Biology and Teratology							
14	6	DSC	Microbiology & Basic Immunology							
15	6	DSC	Physiology and Endocrinology							
16	7	DCC	Biophysics, Instrumentation & Diagnostic Imaging							
		710	Techniques							
17	8	DCC	Advanced Immunology							
18	8	DCC	Animal Systematics							
19	8	DCE	Pandemic Science NOURS							
20	8	DCE	Bioinformatics & Computational Biology							
21	8	DCE	Aquatic Biology							
22	8	DCE	Developmental Biology							
23	8	DCE	Biological Specimen Preparation Techniques							
24	8	DCE	Fishing and Fish Processing Technologies							

# **Courses with Practical and Records for the Minor (Behavioral Biology)**

Sl. No	Semester	Course type	Name of Course
1	1	DSC B	Biological Basis of Behavior I
2	2	DSC B	Biological Basis of Behavior II
3	3	DSC B	Biological Basis of Behavior III
4	4	DSC B	Biological Basis of Behavior III

#### **BOARD OF STUDIES AND EXPERTS**

#### **BOARD OF STUDIES**

- 1. Dr. Rema.L.P (Chairperson), Prof. Of Zoology & Principal, Govt. Arts & Science College, Vypin
- 2. Dr. Mini K D, Associate Professor, Dept .of Zoology, Sree Sankara College Kalady
- 3. Dr. Susha T. K, Associate Professor & Head (Retd), Dept. of Zoology, St. Peter's College, Kolenchery
- 4. Dr. R. Aruna Devy, Asst Prof. and HOD, Dept of Zoology, St.Thomas College, Ranni.
- 5. Dr. Mathew Thomas, Assistant Professor in Zoology, St. Thomas College Palai
- 6. Hayarnnisa.M, Asst Prof., Dept. of Zoology, Govt Arts and Science College, Elanthoor, Pathanamthitta.
- 7. Dr. Tessa Thomas, Assistant Professor, St. Aloysius College, Edathua
- 8. Reemy Sara Mathai, Asst Prof. & Head, Department of Zoology, Mar Thoma College for Women, Perumbayoor
- 9. Dr. Elizabeth V Mathew, Assistant Professor in Zoology, U C College, Aluva.
- 10. Dr. Prakasan. K, Associate Professor, Dept. of Zoology, Maharaja's College, Ernakulam.
- 11. Dr. Anilakumari K S, Assistant Professor & HoD (Retd), Dept. of Zoology, K G College, Pampady

#### EXTERNAL EXPERT

Dr. Jeeja Tharakan, Assistant Professor and Head, Department of Zoology, St. Aloysius College, Elthuruth, Thrissur.

1GU - UGP

#### INTERNAL EXPERT

Dr. Meera Jan Abraham, Associate Professor in Zoology, St. Teresa's College, Ernakulam.

# **Syllabus Index**

Name of the Major: Zoology

Semester: 1

CourseCode	Title of the Course	Type of the Course DSC,	Credit	Hours/ week	Ho-/we		stribu	tion
	MAGAIN	MDC, SEC etc.		WCCK	L	Т	P	О
MG1DSCZGY100	Introduction to Zoology	DSC A	4	5	3		2	
	Biological Basis of Behavior I (for those who are opting Behavioral Biology as Minor)	DSC B	4	5	3		2	
	Ornamental Fish Farming and	MDC	3	4	2		2	
MG1MDCZGY100	Aquarium Keeping		<b>3//</b>					

#### Semester 2

	/ ( A 277 377 377 377							
CourseCode	7,4047 311	Type of the			Но	ur Di		tion
	Title of the Course	Course DSC,	Credit	Hours/ week		/w	eek	
	MGU	MDC,		WOOK	L	Т	P	О
		SEC etc.						
MG2DSCZGY100	Environmental Biology	DSC A	4	5	3		2	
	Biological Basis of Behavior II (for	DSC B	4	5	3		2	
	those who are opting Behavioral	~ ~ ~ ~ ~ ~ ~ ~ ~ ~ ~ ~ ~ ~ ~ ~ ~ ~ ~ ~						
MG2DSCZGY101	Biology as Minor)							
MG2MDCZGY100	Pet Care and Management	MDC	3	4	2		2	

# Semester: 3

CourseCode	Title of the Course	Type of the Course DSC,	Credit	Hours/ week	Но	ur Dis /w	stribu eek	tion
				Week	L	Т	P	О
	Protistan Diversity and Animal	DSC A	4	5	3		2	
	Diversity							
MG3DSCZGY200	Non Chordata- I							
MG3DSCZGY201	Animal Diversity Non Chordata- II	DSC A	4	5	3		2	
MG3DSEZGY200	Ethology Any 1	DSE	4	4	4			
	Value Added Products of	JH/						
MG3DSEZGY201	Animals	~ ()						
MG3DSCZGY202	Applied Zoology	DSC B	4	5	3		2	
	Biological Basis of Behavior III (for	DSC B	4	5	3		2	
	those who are opting Behavioral							
MG3DSCZGY203	Biology as Minor)							
		MDC	3	3	3			
MG3MDCZGY200	Management		1911					
	Science of Happiness & Human	VAC	3	3	3			
MG3VACZGY200	Rights		-3//					

# Semester: 4

CourseCode	Title of the Course		Type of the Course DSC,	Credit	Hours/ week	Но		stribu eek	tion
	~ ~					L	Т	P	О
MG4DSCZGY200	nimal Diversity Chordata-I DS		DSC A	4	5	3		2	
MG4DSCZGY201	Biological Chemistry		DSC A	4	5	3		2	
MG4DSEZGY200	2		DSE	4	4	4			
	Health, Nutrition and Wellness								
MG4DSCZGY202	Functional Zoology		DSC B	4	5	3		2	
	Biological Basis of Behavior	r IV (for	DSC B	4	5	3		2	
	those who are opting Behavi	ioral							
	Biology as Minor)								
	Emergency Life Support and	l First	SEC	3	3	3			
MG4SECZGY200	Aid								
MG4VACZGY200	Comprehensive Fitness		VAC	3	3	3			
MG4INTZGY200	Internship			2					

# Semester: 5

CourseCode	Title of the Course	Type of the Course DSC,	Credit	Hours/ week	Но	ur Dis /we	stribu eek	tion
		MDC, SEC etc.		WCCK	L	T	P	О
MG5DSCZGY300	Animal Diversity Chordata -II	DSC	4	5	3	-	2	
	Cell Biology and Molecular Biology	DSC	4	5	3	-	2	
MG5DSCZGY302	G5DSCZGY302 Fundamentals of Genetics		4	4	4		ı	
	Biotechnology - Principles and Practices	DSE	4	4	4	-		
	Wildlife Management Any l Climate Change and Disaster Risk Reduction	DSE	4	4	4			
	Food and Water Quality Management Aquarium Fabrication and Setting (for those who are opting Aquaculture as Minor)	SEC	3RS//>/	3	3			

# Semester: 6

CourseCode	Title of the Course		Type of Course DSC/ MDC,	Credit	Hours/ week	Hour Distribution /week			
			SEC etc.		Week	L	T	P	О
MG6DSCZGY300	Microbiology and Basic Immunology	DSC	4	5	3		2		
MG6DSCZGY301	Physiology and Endocrine	ology	DSC	4	5	3		2	
MG6DSEZGY300	Reproductive Biology and Teratology	d	DSE	4	5	3		2	
MG6DSEZGY301	Zoogeograph y and Evolutionary Biology Fundamentals of	Any1	DSE	4	4	4			
MG6DSEZGY302	Parasitology								
MG6SECZGY300	Responsible Tourism		SEC	3	3	3			
MG6SECZGY301	Artificial Fish Feed Preparation (for those who are opting Aquaculture as Minor)								
MG6VACZGY300	Reproductive Health and Education	Sex	VAC	3	3	3			

# Semester: 7

CourseCode	Title of the Course I		Credit	Hours / week	Но	ur Dis /w	stribu eek	tion
		MDC, SEC			L	T	P	О
	Biophysics, Instrumentation	DCC	4	5	3		2	
	and							
MG7DCCZGY400	Diagnostic Imaging Techniques							
	Biostatistics and Research	DCC	4	4	4		-	
MG7DCCZGY401	Methodology							
MG7DCCZGY402	Advanced Genetics	DCC	4	4	4		-	
MG7DCEZGY400	Economic Entomology   Any	DCE	4	4	4			
MG7DCEZGY401	Aquafarming 1	~ ()						
	Live Stock and Poultry	DCE	4	4	4			
MG7DCEZGY402 Management								
		DCE	4	4	4			

#### Semester: 8

				3///						
CourseCode	Title of the 0	Type of Course DSC,	Credit	Hours / week	Hour Distribution /week					
	190	DCC, MDC,	1 100	Week	L	T	P	O		
		SEC	- 111							
MG8DCCZGY400	Advanced Immunolog	у	DCC	4	5	3		2		
MG8DCCZGY401	Animal Systematics	ICII.	DCC	4	5	3		2		
MG8DCEZGY400	Pandemic Science	Any 1	DCE	4	5	3		2		
	Developmental D: 1	¥	~(							
MG8DCEZGY401	Biology	<b>S</b> 1111	7 1111	NAV	<b>V</b>	_				
MG8DCEZGY402	Aquatic Biology	auu)	DCE	4 ( )	5	3		2		
MG8DCEZGY403	Fishing and Fish Processing Technologies	Any 1								
	Biological Specimen Preparation		DCE	4	5	3		2		
MG8DCEZGY404	Techniques	Any 1								
	Bioinformatics and	11119 1								
	Computational									
MG8DCEZGY405	Biology									
	Project			12						
MG8PRJZGY400										



MGU-UGP Syllabus Index



# Mahatma Gandhi University Kottayam

Programme	BSc (Hor	BSc (Honours) ZOOLOGY				
Course Name	INTROE	UCTION	TO ZOOL	OGY		
Type of Course	DSC A					
<b>Course Code</b>	MG1DS	CZGY100	NDH			
Course Level	100	A				
Course Summary	which can towards th	The course includes several marvelous facts about the animal world which can foster sense of interest, connection, empathy and caring towards the animals. They feel responsible and enthusiastic to learn more about the animal world.				
Semester	14	Credi	its	15	4	Total
Course	Learning	Lecture	Tutorial	Practical	Others	Hours
Details	Approach	3		1		75
Pre- requisites, if any		NOT.	TAYA			

# **COURSE OUTCOMES (CO)**

CO No.	Expected Course Outcome	Learning Domains*	PO No
1	Identify the wonders of the animal world and the facts behind the phenomena.	U	2,3
2	Explain Coloration, Mimicry & Parental care.	U	2,3
3	Discover the research avenues & career opportunities in Zoology	U	2,3
4	Predict the Entrepreneurial Possibilities in the field of Zoology	Е	1,2,3
5.	Prepare detailed report of field visits to environmentally important places, research institutions and career orientation centers	A	2,3

<sup>\*</sup>Remember (K), Understand (U), Apply (A), Analyse (An), Evaluate (E), Create (C), Skill (S), Interest (I) and Appreciation (Ap)

# **COURSE CONTENT**

# **Content for Classroom transaction (Units)**

Module	Units	Course description	Hrs	CO No.
1		Wonders of Animal world	15	
	1.1	Incredible Animal Architects Introduction to Animal Societies Honeybees – Skilled Engineers of Nature		
	1.2	Comb building in Honey bees Architectural secret of Termite hills	7	1
	1.4	Weaver Bird-Wonderful Architect		
	1.5	Glowing Wonders Bioluminescence – Mechanism Noctiluca – Sparkle of the sea Firefly- Stars on earth Octopus – Wild Glowing Wonder Angler fish – the glowing monster	8	1
	1.6	Story of Pearl, Types of Pearl, Pearl Formation, Process of Picking best Pearl		
2		Coloration, Mimicry & parental care	15	
	2.1	Coloration & Mimicry Fakers of Nature- Secret behind Coloration & Mimicry Beautiful Butterflies, Colorful Earthworms, Painted Starfish Blue beauty Frog, Lovely Chameleon, Handsome Peacock Magnificent Owl Butterfly Leaf insect – The Walking leaves	7	2
	2.2	Parental care Animal Parenting – Facts & examples Who will take care? Father or Mother. Mother – Velvet Spider - Epitome of sacrifice Father – Water bug - Model father Pregnant Father – Sea Horse Father Brooder – Male Darwin frog. Sophisticated parents – Python parenting Supermom – Humming Bird Aggressive Mother – Otter	8	
3	_	Major Research Areas & Careers in Zoology	15	
	3.1	Exciting avenues for research Bioinformatics, Molecular biology, Biostatistics, Wildlife Biology, Toxicology & Pharmacology, Forensic biology, Physiology, Genetics,	5	3

		Microbiology, Immunology, Developmental		
		Biology, Ethology, Biotechnology, Environmental		
		Biology, Animal Systematics, Marine biology,		
		Fisheries, Cell biology, Entomology, Biochemistry,		
		Parasitology, brief description only		
		Attractive career opportunities		
	3.2	General- All general UPSC jobs especially IFS (Indian Forest Service), Kerala PSC (all general degree based jobs), jobs in Kerala Forest and wildlife department (Range Forest Officer and Beat Forest officer), Scientists, Research assistants, Lab technicians, Animal house keepers in reputed research centers like ZSI, CSIR, ICAR, RGCB, KFRI, NCBS, TIFR, SACON, BARC, ICZN etc. Jobs in NGOs like WWF, ATREE, Wildlife SOS, Wildlife Trust of India, Center for Wildlife Studies, Nature Conservation Foundations etc.  Specific- Entomologist in Vector control board and in research institutes like KFRI; Teaching; Biologist and Curator in Museum and Zoological Parks; Fisheries officer in Fisheries department, Junior scientific assistant in pollution control board, District Malaria Officer, forensic assistant in police department and health department; ecologist, conservation biologist and nature education officers in various wildlife sanctuaries and protected areas; jobs in Pharmaceutical companies. Embryologist,	5	4
		Cytological specimen preparation, Cytogeneticist in diagnostic labs and hospitals. Medical coding		
	3.3	Lucrative Entrepreneurial Possibilities Products, byproducts & value added products of: Apiculture, Sericulture, Dairy Farming, Poultry Farming, Pets and their management, Aqua culture (Edible and ornamental) and Vermiculture	5	
4		Practical	30	
	4.1	Identification of any 10 specimens coming under the following categories  1. Animal architects, 2. Glowing animals, Animal mimicry, 4 Animal coloration,  Parental care.  5.	8	5
	4.2	Search wonders of animal world and make short videos/reports/photos: 1. Animal architects, 2. Glowing animals, 3. Animal mimicry, 4 Animal coloration, 5. Parental care.	5	

	4.3	<ol> <li>Field visit - Nature camp, butterfly garden, museum, pearl culture farm.(any 2)</li> <li>Visit to any 2 research institutes</li> <li>Visit and interact with any two entrepreneurs from different fields and submit the report</li> <li>Career Orientation class by experts</li> </ol>	17	
5.		Teacher Specific Module		

#### **EVALUATION AND ASSESSMENT**

Teaching and	Classroom Procedure (Mode of transaction)
Learning Approach	Lecture, group interaction, seminar, presentations  Note: Only a brief description of the focal topic is required.  Teaching aids like photographs, models, videos, short films, documentaries related to the topic may be used
Assessment Types	MODE OF ASSESSMENT  A. Continuous Comprehensive Assessment (CCA)  Theory Total = 25 marks  Quiz, Test Papers, seminar  Practical Total = 15 marks  Lab performance, record, field report, entrepreneur interaction report  B. End Semester Examination  Theory Total = 50 marks, Duration 1.5 hrs  Short Essays - 5 out of 7 x4 = 20 marks  Short questions - 10 out of 12 x2 = 20 marks  Fill in the blanks -10x1=10 marks  Practicals Total = 35 marks; Duration - 2 hrs  Record 10 marks,  Examination 25 marks: spotter identification - 16 marks

#### **REFERENCES**

1. Animal Encyclopedia: Wonders Of Learning Omnibus; North Parade Publishing

Syllabus Index

- 2. Barnes R. D. (1982) Invertebrates Zoology 6th endn. Toppan International Co
- 3. Barrington, E. J. W. (1969) Invertebrate Structure and functions. English Language Book Society.
- 4. Bhaskaran. K. K. and Biju Kumar. A. (2003). Chordate Zoology. Manjusha Publications. Calicut.
- 5. Borradile, L.A. (1955) The Invertebrata.2nd endn. Cambridge University Press.3
- 6. Burney D. (2001) Animal; Kayla Morey.

- 7. Carter, G. S. A. (1946) General Zoology of Invertebrates 2nd endn. (Wick and Jackson Ltd., London).
- 8. Colbert, E.H. (1955) Evolution of the Vertebrates. John Wiley and Sons Inc. N.York.
- 9. Ekambaranatha Iyer M. and Anantakrishnan T. N. (1990); Manual of Zoology. Vol. II .S. Viswanathan and Co.
- 10. Frank W. L. (2014). Animal Wonder World; M. Evans & Company.
- 11. Gardinar, M. S. (1972) Biology of the invertebrates, Mc Graw Hill Book Co., New York.
- 12. Halstead, L.B. (1969). The Pattern of Vertebrate Evolution. Freeman and Co. San Francisco. U. S. A.
- 13. Hammerton J.A. (2008). Wonders of Animal Life: by Famous Writers on Natural History; Logos Press India.
- 14. Hobart M. Smith. Evolution of Chordate structure, Holt, Rinehart and Winston. Inc. N. York.
- 15. Jordan E. L. and P. S. Verma. (2002). Chordate Zoology, S. Chand and Co. N.Delhi.
- 16. Kapoor, V.C. (1991) Theory and Practice of Animal Taxonomy. Oxford and IBH Publishing Co., Pvt. Ltd. New Delhi.
- 17. Kotpal, R.L. (1982) Protozoa, Porifera, Coelenterata, Helminthes, Annelida, Arthropoda, Mollusca, Echinodermata and Minor Phyla. Rastogi Publications.
- 18. Meera J.A. (2020). Chordate Zoology of Kerala Zoological Society of Kerala.
- 19. Moore, R. C. Lalicker, C. G. and Fisher, A. G. (1952) Invertebrate Fossils, Mc. Graw Hill Book Co., New York.
- 20. Waterman, AJ. (1971) Chordate Structure and Function. Macmillan Co. London.
- 21. Young, J.Z. (1950) Life of Vertebrates. Clarendon Press Oxford.

#### **SUGGESTED READING**

- 1. Jolie, M. (1968) Chordate Morphology. East West Press.
- 2. Parragon Publishing India. (2023) Fascinating facts Animals.Parragon Publishing India.
- 3. William S. Beck. Karel, F.. Liem and George Gaylord Simpson. (2000). Life: An introduction to biology. Harper Collins Publishers, New York.
- 4. Young J.Z. (2006). The life of Vertebrates. Oxford University Press.



# Mahatma Gandhi University Kottayam

Programme	BSc (Honor	ırs) ZOOLO	OGY			
Course Name	BIOLOGIC	CAL BASIS	OF BEHA	VIOUR-I		
Type of Course	DSC B (For as Minor)	DSC B (For those who are opting BEHAVIORAL BIOLOGY as Minor)				
<b>Course Code</b>	MG1DSCZ	GY101	Du?			
Course Level	100	Gran	70/			
Course	This cours	e provides	a compr	ehensive e	xploration	of the
Summary	foundationa	l aspects con	nnecting bio	logy to the	study of be	haviour.
-	Beginning v	vith an overv	view of natu	ral selection	1 & the evol	lution of
	the human	species, inc	cluding the	developme	nt of large	brains,
	students del	ve into the	ethical cons	iderations su	urrounding	research
	with human	& nonhuma	n subjects. I	Encompasse	s a detailed	study of
	the cells of the nervous system, its structure, membrane potential					
	dynamics & the role of neurotransmitters in impulse transmission.					
	Provides a nuanced understanding of the basic features of central and					
	peripheral nervous system. The course incorporates activity-based					
	studies on various neurological disorders- tumors, seizure disorders,					
	cerebrovasc					-
	& Alzheime			3.111		
Semester	I		Credits		4	Total
Course	Learning	Lecture	Tutorial	Practical	Others	Hours
Details	Approach	3		1		75
Pre-requisites,		MGII	- UGP			
if any			001			

# COURSE OUTCOMES (CO) Spilahus Index

CO No.	Expected Course Outcome	Learning Domains *	PO No
1	Understand the biological roots of behaviour, gaining insights	U	1
	into the intricate relationship between the nervous system and		
	behavior		
2	Create a responsible and informed approach to the ethical	C	6, 8
	challenges inherent in studying the physiological aspects of		
	behaviour.		
3	analyze and explain the intricate components of the nervous	U, An	2
	system.		

	laying the foundation for advanced studies in neurological		
	basis of behaviour.		
5	Develop a mastery of knowledge by accurately identifying	$\mathbf{C}$	7
	and describing the characteristics, causes, and symptoms of		
	diverse neurological conditions		
6	Evaluate the significance of this knowledge in the context of	E	7, 9
	research, diagnosis, and potential therapeutic interventions for		
	neurological condition		
*Rei	member(K),Understand(U),Apply(A), Analyze(An),Evaluate(E),	Create	
	Skill(S), Interest (I) and Appreciation(Ap)		

# COURSE CONTENT

# **Content for Classroom transaction (Units)**

Module	Units	Course description		CO No.
1		Biological Underpinnings of Behaviour	6	
	1.1	Biological roots of Behaviour-an introduction	1	
	1.2	Natural selection and evolution: Evolution of human species, evolution of large brains.	2	1
	1.3	Human and nonhuman subjects in in physiological psychology. Ethical issues in research with animals. Careers in neuroscience	3	1
2		Foundations of Neural Communication	19	
	2.1	Cells of the Nervous System-Neurons, Structure of neuron, External, internal and supporting structures, types of neurons.	8	
	2.2	Maintenance of Membrane potential, resting potential, depolarization, hyper polarization, action potential	7	2
	2.3	Neurotransmitters- Role of neurotransmitters in transmission of impulses. Excitatory and inhibitory post synaptic potentials	4	
3		Anatomy and Functionality of the Nervous System: From Central to Peripheral Structures	20	
	3.1	Basic feature of the Nervous System. Central Nervous system, Forebrain, Midbrain and hindbrain, Hypothalamus, Cortex, Spinal cord.	9	
	3.2	The Peripheral Nervous System: Spinal nerves, cranial nerves, the autonomic nervous system.	5	3,4
	3.3	Structure of neocortex, capabilities of the right & left hemispheres.	6	

4		Practical	30	
	1	Brain evolution order in reference to human evolution – based on diagram arrange in chronological order and comment		1
	2	Identify & comment on different types of Neurons		
	3	Identify, Sketch and label parts of Neuron		
	4	Conduction of action potential – Using Physioex (Use of PhysioEX 9.0 : Laboratory Simulations in Physiology by P.Zao., T.Stabler., L.A.Smith and E .Griff. 2011 for nerve physiology practical)		2
	5	Identification of different parts of brain and comment on functions—forebrain, midbrain and hindbrain—using diagram/model		
	6	Identify and comment on different parts in limbic system— Using diagram/model		3,4
	7	Identification of different parts of Spinal cord (Filum terminale and cross-section)		
	8	Identification of Selected Cranial nerves		
5.		Teacher Specific Module		

# EVALUATION AND ASSESSMENT

Teaching and	Classroom Procedure (Mode of transaction)		
Learning	Interactive Lectures and Discussions, Group discussions to explore		
Approach	evolutionary principles, ethical considerations, and the broader		
Approach	implications of physiological psychology, Case Studies and Real-		
	world Examples, Guest Speakers and invited talks, Activities and		
	± ' ±		
	Seminars, Technology Integration: Utilize multimedia resources,		
	virtual models, and interactive platforms to enhance visual		
	understanding of complex physiological processes.		
	MODE OF ASSESSMENT		
	A. Continuous Comprehensive Assessment (CCA)		
	Theory Total=25 marks		
	Quiz/Test Papers/Report on Case Studies & Real-world		
	Examples/Report of invited talks/Seminar/Workshop/		
	Conference		
	Practical Total = 15 marks		
	Lab performance/record/ Test paper		
Assessment	B. End Semester Examination		
Types	Theory Total =- 50 marks, Duration 1.5 hrs		
	Short Essays 5 out of 7 x4=20 marks		
	Short questions 10 out of 12 x 2 = 20 marks		
	Fill in the blanks - $5x1 = 5$ marks; MCQ - $5x1 = 5$ marks		
	This in the blanks - 3x1 –3 marks, weQ - 3x1 – 3 marks		
	Practicals - Total = 35 marks; Duration- 2 hrs		
	Record - 10 marks,		
	Examination - 25 marks:		

- 1. Identify, arrange in chronological order & comment on brain evolution 6 Marks
- 2. Sketch and label the parts of a neuron 4 Marks
- 3. Identify and comment on the given type of neuron/ any one part of the forebrain, midbrain, hindbrain or part of limbic system 4 Marks
- 4. Identification of a Cranial nerve/ two parts of Spinal cord from the C.S of Spinal cord given 4 Marks
- **5.** Demonstrate the conduction of action potential using Physio Ex software 7 Marks

#### REFERENCES

- 1. Carlson.R.N. (2017). Foundations of Physiological Psychology (6th Ed.). New Delhi, Pearson Education, Inc
- 2. Gerard J. Tortora (2017). Principles of Anatomy and Physiology (14th Edition), John Wiley & Sons.Inc
- 3. Guyton, A. Medical Physiology (8th ed.), W. B. Saunders' Co.
- 4. Kalat, J.W. (2018). Biological psychology. Cengage
- 5. Kenneth.S. Saladin (2011), Anatomy and Physiology (Sixth edition), McGraw-Hill Primis
- 6. Pinel, J.P. (2007). Biopsychology. India: Dorling Kindersley Pvt. Ltd

#### **SUGGESTED READINGS**

- 7. Bear Mark F.(2016) Neuroscience Exploring the brain (4th Ed.), Wolters Kluwer.
- 8. Rosensweig, M.R., Breedlove, S. M., & Watson, N. V. (2004). Biological Psychology, (4thed.).USA: Sinauer Associates, Inc





# Mahatma Gandhi University Kottayam

Programme						
Course Name	ORNAMENTAL FISH FARMING AND AQUARIUM KEEPING					
Type of course	MDC					
<b>Course Code</b>	MG1MDCZGY100					
<b>Course Level</b>	100	100				
Course	The course	The course 'Ornamental fish breeding, culture and aquarium				
Summary	keeping' provides a comprehensive understanding of the varieties of ornamental fishes, management aspects of ornamental fish farming, fish transportation, breeding and rearing of ornamental fishes and construction and maintenance of aquarium.					
Semester	Í		Credits	/5//	3	Total
Course	Learning	Lecture	Tutorial	Practical	Others	Hours
Details	Approach	2	W. N	1		60
Pre-requisites,			TYP		•	•
if any				- 100		

# **COURSE OUTCOMES (CO)**

	MGII - IIGP					
CO No.	<b>Expected Course Outcome</b>	Learning Domains *	PO No			
1	Identify various commercially important freshwater ornamental fishes, aquarium accessories, aquarium fish diseases.	U, An, A	1			
2	Understand and apply fish transportation techniques while transporting brooders and fish seeds.	U, A	1			
3	Employ skills for breeding and rearing of egg-layers and live- bearers and aquarium setting.	A, S	1			
4	Apply the knowledge in aquascaping, water quality management and feed administration.	A	10			

<sup>\*</sup>Remember(K), Understand(U), Apply(A), Analyze(An), Evaluate(E), Create (C), Skill(S), Interest (I) and Appreciation(Ap)

#### **COURSE CONTENT**

# **Content for Classroom transaction (Units)**

Module	Units	Course description	Hrs	CO No.
1		Ornamental fish farming- Management aspects	15	
	1.1	Introduction to ornamental fish farming. Common freshwater ornamental fishes; Live bearers (Guppy, Platy, Molly, Sword tail), Egg layers (Varieties of Gold Fish, Gourami, <i>Betta</i> , Tetra, Angel Fish, <i>Puntius</i> sp.).	2	1
	1.2	Study of Two examples each of Indigenous, Endemic and Exotic ornamental fishes of Kerala	2	1
1.3		Food and feeding: Nutritional requirements of fishes. Types of Feed: Dry feeds, Non -Dry feeds (Moist feeds, Wet or paste feeds), Feeds for colour enhancement. Live feed and live feed culture. Preparation and composition of formulated fish feeds. Feeding rate and management.	4	1, 5
	1.4	Water quality management  (pH, hardness, salinity, oxygen, carbon dioxide, chlorine, ammonia, nitrites, temperature); Water filtration systems – biological, physical; types of filters. Aerators, Aquarium Plants.	3	5
	1.5	Common diseases of aquarium fishes  Parasitic (protistan, helminthic, arthropodan), microbial (Bacterial, Fungal, Viral) (Any two from parasitic and microbial) and nutritional deficiency diseases.	3	3
	1.6	Conditioning, packing, transport and quarantine methods.	1	2
2		Breeding and rearing of ornamental fishes & Construction and maintenance of aquarium	15	
	2.1	Breeding of Live bearers (Guppy, Molly, Sword tail) and Egg layers (Gold Fish, Gourami, <i>Betta</i> )any one from each group. Sex identification, brooder selection and conditioning, induced spawning, hatching and rearing of frys.	10	3
	2.2	Types of aquaria, Setting up of a freshwater aquarium.  ACTIVITY: Visit ornamental fish farm & submit a report	5	3,4

3		Practicals	30	
	1	Identification of aquarium fishes-Egg layers and live bearers, both indigenous, exotic and endemic.		
	2	Identification of fish diseases - symptom, causative organism and control measures.		
	3 Study of aquarium accessories			
	4	Determination of pH of water sample		1,3,
	5	Demonstration of construction and setting up of an aquarium		
	6	Study of breeding behaviour of any one ornamental fish.		
	7	Identification of live fish feeds and culturing of any one.		
4		Teacher Specific Module		

# **EVALUATION AND ASSESSMENT**

Teaching and Learning Approach	Classroom Procedure (Mode of transaction)  Lecture, Demonstration, ICT Enabled learning, Experiential Learning Tutorial					
Assessment Types	MODE OF ASSESSMENT  A. Continuous Comprehensive Assessment (CCA):  Theory Total - 15 Marks Submission of report on ornamental fish farm visit, Test paper, Viva, Seminar  Practical Total - 15 Marks Lab performance, record, Lab test  B. End Semester Examination Theory Total = 35 Marks; Duration - 1 hr Short Essays 5 out of 7 x4=20 Marks Short questions 5 out of 7 x 2 =10 Marks Fill in the blanks - 5x1=5 Marks  Practicals Total = 35 Marks, Duration - 2 hrs Record - 10 Marks, Examination - 25 Marks: Spotter identification 20 Marks, Determination of pH of two water samples - 5 Marks					

#### REFERENCES

- 1. Abidi, R., Khan, G. E. and Chauhan, U. K. (2011). Monogenean infestations among freshwater ornamental fishes: an overview. *Journal of Ecophysiology and Occupational Health*. 11(3-4), 199-203.
- 2. Ahilan, B., Felix, N., Santhnam, R. (2008). Textbook of Aquariculture. New Delhi, Daya Publ. House.
- 3. Anna Mercy, T. V., Gopalakrishnan, A., Kapoor, D. and Lakra, W. S. (2007). Ornamental Fishes of the Western Ghats of India. National Bureau of Fish Genetic Resources, Kochi. ISBN 81-902951-8-7.
- 4. Archana Sinha, (2021). Breeding and Culture of Fresh water Ornamental Fish, New Delhi, New India Publishing Agency.
- 5. Chauhan, R., Bhatt, M. H. and Lone, S. A. (2014). Pathogenic Effects of Three Species of Fungi (*Aphanomyces laevis, Aspergillus niger* and *Saprolegnia parasitica*) on Gold Fish (*Carrasius auratus L.*). *Indo Global Journal of Pharmaceutical Sciences* 4(2): 41-46.
- 6. Craig, S. and Helfrich, L. A. (2009). Understanding Fish Nutrition, Feeds, and Feeding. Virginia Cooperative Extension. Publication. 420-256.
- 7. Er Hunnam (1989). The Living Aquariums. NORDBOK.
- 8. Felix S. T. V. Anna Mercy & Saroj Kumar Swain (2013). Ornamental Aquaculture: Technology & Trade in India, Daya Publication House, New Delhi.
- 9. Ganguly, S., (2017). Viral Diseases Infecting Finfishes and Ornamental Fishes: A Review of Relevance to Sustainable Aquaculture. *Int. J. Pure App. Biosci.* 5(1): 282-284.
- 10. Halver, J. E., Hardy, R. W. (2002). Fish Nutrition. Academic Press.
- 11. Haridas, H. *et al.*, (2019), Training Manual on Freshwater Ornamental Fish Breeding and Aquascaping Techniques, ICAR, Port Blair, India.
- 12. Jayasree K. V., Tharadevi C. S., and Arumugam N., (2015). Home Aquarium and Ornamental Fish Culture. Saras Publication, Tamil Nadu, India.
- 13. John Dawes (1995). Live bearing Fishes (A guide to their Aquarium care, Biology and Classification). Cassell Pvt., London.
- 14. Mohanta, K. N. & Subramanian, S., (2011) Nutrition of common fresh water Ornamental Fishes, Technical Bulletin, No. 27, ICAR, Goa.
- 15. Sebastian J. Kuravamveli, (2002). The Aquarium Handbook. Amity Aquatech Pvt. Ltd., Cochin.
- 16. Sreekanth G. B., Trivesh S. Mayekar, Sudhir Kumar, Purva Rivonkar, Tincy Varghese, Sikendra Kumar, Chakurkar E. B. Fresh Water Ornamental Fish culture and Management, Technical Bulletin Number 69, Published by Dr. Eaknath B. Chakurkar, Director ICAR- Central Coastal Agricultural Research Institute, Old Goa



mgu - ugp Syllabus Index



# Mahatma Gandhi University Kottayam

Programme	BSc (Honor	urs) ZOOL	OGY				
Course Name	ENVIRON	ENVIRONMENTAL BIOLOGY					
Type of Course	DSC A						
<b>Course Code</b>	MG2DSCZ	ZGY100					
Course Level	100	GAN	DHI				
Course Summary	This comprehensive course covers the fundamental principles of ecosystems, populations, and communities, emphasizing biodiversity & its threats. It explores biogeochemical cycles, renewable and non-renewable resources, and ecological interactions. The module on biodiversity delves into its types, significance, and threats, including climate change & habitat destruction. Conservation efforts, both international & national, are detailed, along with key environmental laws. It concludes with a focus on managing environmental issues, addressing solid waste, watershed management, carbon-related concepts, and ecofriendly initiatives.						
Semester	II		Credi	ts	4	Total	
<b>Course Details</b>	Learning	Lecture	Tutorial	Practical	Others	Hours	
	Approach	3		1		75	
Pre- requisites, if any							
	N	1GU -	UGP				

# **COURSE OUTCOMES (CO)**

	Quillaham Makas	At .	
CO No.	Expected Course Outcome	Learning Domains *	PO No
1.	Explain the dynamics of Ecosystem and renewable resources.	A	1,2, 7
2.	Describe the attributes of Population, community and animal interaction.	U	1,2, 7
3.	Distinguish concepts of biodiversity, threats to biodiversity and measures to conserve Biodiversity.	A	1,2,6,7
4.	Employ strategies to manage environmental issues.	A	1,2,6,7
5.	Administer experiments in Environmental Biology.	A	2,6,10

<sup>\*</sup>Remember (K), Understand (U), Apply (A), Analyse (An), Evaluate (E), Create (C), Skill (S), Interest (I) and Appreciation (Ap)

# **COURSE CONTENT**

# **Content for Classroom transaction (Units)**

Module	Units	Course description	Hrs	CO No.
1		Dynamics of Ecosystem	10	
	1.1	Introduction to Environmental Biology; Scope and History.	1	1
	1.2	Basic concept and structure of ecosystem: Definition; Abiotic (Sunlight, temperature, soil, water, atmosphere) and Biotic components (Producers, consumers, decomposers)	2	1,2
	1.3	<b>Functions of ecosystem</b> : Productivity-Food chain-Food web- Energy flow-Laws of Thermodynamics	2	1
	1.4	<b>Types of Ecosystem: Terrestrial</b> (Forest-Grassland-Desert) and <b>Aquatic</b> -(Marine, Fresh water, Wetland); Biome; Ecological pyramids (number, biomass, energy)	2	1,2
	1.5	<b>Biogeochemical cycles:</b> Concept, gaseous (Carbon cycle, Nitrogen cycle) and sedimentary cycles (phosphorous cycle).	1	1,3
	1.6	Renewable resources (solar, wind, wave, hydroelectric, biomass and geothermal) and Non-renewable resources (mineral and metal ore, fossil fuels)	2	1,3
2		Population and Community	8	
	2.1	<b>Concept of population</b> : Population attributes- Population growth forms, Basic concepts of growth rates, density, natality, mortality, growth curves.	1	2,3
2.2		Animal interactions: Positive- Commensalism- Mutualism-Proto-cooperation, Negative-Predation- Parasitism-Competition-Antibiosis.	3	2,3
	2.3	Characteristics of a community: Species diversity-richness, evenness, stratification, dominance, ecological indicators, Ecotone and Edge effect, Keystone species, Flagship species, Umbrella species. Concepts of Ecological Niche and Guild, Ecological succession, community evolution-climax.	4	2,3
3		Biodiversity Conservation and Disaster Management	27	
	3.1	Introduction to Biodiversity: Types of biodiversity-Alpha, Beta and Gamma diversity.	7	1,2,

	Concept and importance of Biodiversity: Levels of Biodiversity-Species diversity, Genetic diversity, Microbial, Ecosystem diversity (in brief); Biodiversity indices (Shanon-Weiner index, Simpson's index); Basic sampling techniques (Quadrat and Transect methods).  Significance of Biodiversity - Ecosystem productivity (Ecosystem services, Biological resources, Social benefits), Ecosystem stability; India as a mega-diversity nation, Biodiversity hotspots.  Threats to Biodiversity: 1. Climate change and global warming (details of greenhouse effect and Ozone depletion to be included here), 2. Habitat destruction, 3. Pollution (air, water, noise and plastic pollution) - causes, effects and control measures in brief, Invasive species, Over-exploitation of natural resources.		
3.2	Conservation of Biodiversity Protected area concept: Wildlife Sanctuary, National Park, Biosphere Reserve, Conservation Reserve, Community Reserve	1	3,4
3.3	International Efforts in Biodiversity Conservation:  WWF, Convention on Biological Diversity (CBD), International Union for the Conservation of Nature and Natural Resources (IUCN), United Nations Environment Program-World Conservation Monitoring Centre (UNEP-WCMC), Red Data Book, Green Data Book, Blue Data Book; IUCN's Post 2020 Global Biodiversity Framework (GBF) Strategy Initiative, UN's Sustainable Developmental Goal 15 of 2030 Agenda. Overview of G20 Summit 2023 in terms of Biodiversity Conservation and Sustainable development.	3	4
3.4	National level initiatives National Biodiversity Strategy and Action Plan; People's Biodiversity Register. Regional level initiatives: The Chipko movement, Narmada Bachao Andolan, The Silent Valley Episode.	4	4
3.5	Environmental disasters: Natural disasters (Earthquakes, Cyclones, Floods, Tsunamis and Landslides) and Man-made disasters-case studies (Global level- Chernobyl nuclear power plant explosion, National level - Bhopal gas tragedy and Regional level- Endosulfan issue). PRRP for disaster management.	5	2,3
3.6	Management oF Environmental Issues	7	3,5

Rainwater Harvesting; International agreements: Montreal Protocol Kyoto Protocol, Inter-government Panel on Climate Change (IPCC), Overview of UN Climate Change Conferences (COP 2023 to be included); Ramsa Convention.  Carbon Credit; Carbon Trading (Emission trading) Carbon Sequestration; Carbon Footprint; Ecological Footprint  Environmental Laws (Brief accounts only): The Wildlife Protection Act, 1972; The Water (Prevention and Control of Pollution) Act, 1974; The Fores (Conservation) Act, 1980; The Air (Prevention and Control of Pollution) Act, 1981; Indian Forest Act (Revised) 1982; The Environment Protection Act 1986; The Biodiversity Act, 2002; National Green Tribunal Act, 2010; Environment (Protection Amendment Rule, 2022.	e e e e e e e e e e e e e e e e e e e	
4 Practicals	30	
1. Estimation of Dissolved Oxygen.	2	
2. Estimation of Carbon-di-oxide	2	
3. Analyze the pH and texture (sandy/silty/clayey) of any 2 soil samples.	2	
Preparation of Temporary mount of any one plankton	2	
5. Counting of planktons using plankton counting chamber	2	
Spotters:Plankton counting chamber, Secchi disc & Plankton net	2	
7. Individual visit to any polluted site and preparation o a detailed report (it should include observation and remedial measures)		4, 5
8. Present a report on the environmental challenge identified in your Locality and its mitigation measures.(group project of 5 members each)		
Jidentify five influential personalities (from India who have contributed towards the conservation of the environment and comment on their contributions (eg Vandana Shiva,Sundarlal Bahuguna, ,Daya Bhai Sugathakumari, M.K.Prasad, Prof.Sitaraman Sankaranarayana, Kallen Pokkudan)	2	

# **EVALUATION AND ASSESSMENT**

Teaching and Learning	Classroom Procedure (Mode of transaction)					
Approach	Lecturing, Field Visit to Ecologically significant areas					
	MODE OF ASSESSMENT A. Continuous Comprehensive Assessment (CCA):					
	Theory Total = 25 Marks Quiz, Test Papers, Seminar					
Assessment Types	Practical Total = 15 Marks  Lab performance, record, field report, entrepreneur interaction report  B. End Semester Examination:  Theory: Total =50 Marks, Duration 1.5 hrs  Short Essays 5 out of 7 x4=20 Marks  Short questions-10 out of 12 x2 =20 Marks  Fill in the blanks - 10x1 =10 Marks					
	Practical Total =35 Marks; Duration - 2 hrs Record - 10 Marks  Examination - 25 Marks: Spotter identification - 10 marks Viva - 5 marks, research institute visit report- 10 marks					

#### **REFERENCES**

- 1. Asthana M. and Astana D.K.(1990), Environmental pollution and Toxicology Alkaprinters.
- 2. Beeby A, Brennan A.M. (2006), First Ecology, Ecological principles and Environmental issues. International students edition Sec. edition Oxford UniversityPress.
- 3. Bharucha E. (2008), (UGC). Text Book of Environmental Studies of Undergraduate course. University Press.
- 4. Bhattacharya, K.S. Sharma. A. (2015), Comprehensive Environmental Studies Naiosa Publishing House Pvi.. Ltd., New Delhi, .
- 5. Gupta K.C, Bhamrah, H.S and G.S.Sandhu (2006) Research Techniques in Biological Sciences. Dominant Publishers and Distributors, New Delhi.
- 6. Landis, W. G. and Hing-hoYu,, (1995). Introduction to Environmental Toxicology: Impacts of chemicals upon Ecological systems: Baca Raton: Lewis Publishers
- 7. Misra S.P., Pandy S.N. (2009), Essential Environmental Students, Ane books Pvt. Ltd.
- 8. Nachiketa, N. (2018), Environment and Ecology' A dynamic approach, (1" Ed.). Noida: GKP Publication.
- 9. Odum, E.P. (1971). Fundamentals of Ecology. W.B. Saunders College Publishing, Philadelphia

- 10. Palai A. K. (1999) National Human Rights Commission of India, Atlantic publishers
- 11. Paul R.C., 2000. Situations of Human Rights in India. Efficient offset printers.
- 12. Peter D. S. (2002). Ecology: Theories and applications. Prentice Hall of India pvt.Ltd.New Delhi.
- 13. Rajagopalan, R. (2005). Environmental Studies from Crisis to Cure. Oxford University Press, New Delhi.
- 14. Ricklefs R (2001). The Ecology of Nature. Fifth Edition. W.H. Freeman and Company.
- 15. Ruxton, G.D. and Colegrave, N. (2006), Experimental design for the life sciences. Oxford University Press
- 16. Sharma J.B (2009), Environmental studies' 3<sup>rd</sup> Ed. University science Press
- 17. Sharma P.D(2012), Ecology and Environment' 11<sup>th</sup> Ed. Rastogi Publications
- 18. Sharma P.D. (2005) Environmental biology and Toxicology, Rastogi publication
- 19. Singh R.B & Suresh Mishra Paulami Maiti (1996), Biodiversity Perception, Peril and Preservation' PHI Learning, Environmental Law in India: Issues and Responses
- 20. Smith, T. M. Smith R. L. (2015). Elements of Ecology. (9<sup>th</sup> Ed.), New Jersey: Pearson Education.
- 21. https://www.footprintcalculator.org/home/en

MGU - UGP Syllabus Index



# Mahatma Gandhi University Kottayam

Programme								
Course Name	BIOLOGICAL BASIS OF BEHAVIOUR-II							
Type of Course	DSC B (for those who are opting BEHAVIORAL BIOLOGY as Minor)							
<b>Course Code</b>	MG2DSCZ	GY101						
Course Level	100							
Course Summary	molecular a covers a ran structure an processes of cell commusignaling, neurotransmoments component fundamenta experiments course delve the structure Genetic murdiscussed, a phenylketor syndrome emphasis or also touched eugenics, engain a processes of covers of the co	arse provides a comprehensive exploration of the r and genetic underpinnings of behavior. The syllabus range of topics starting with an overview of animal cell and function, encompassing cellular diversity and the sof cell division. Students delve into the intricacies of munication, including the basic principles and types of with a focus on signaling molecules such as ismitters, hormones, and growth factors. The genetic not of behavior is extensively examined, covering notal genetic terminology, Mendelian laws, and Mendel's notations including monohybrid and dihybrid crosses. The elves into the molecular basis of inheritance, exploring nature of DNA, replication, transcription, and translation. Institutions, both in terms of kinds and classifications, are largely associated disorders like albinism and tonuria. Chromosomal aberrations, including Down to haryotyping and pedigree analysis. The course ches upon important ethical considerations such as euthenics, and genetic counseling. Overall, students profound understanding of the intricate genetic terms shaping physiological and behavioral traits.						
Semester	II	Credits 4 Total						
Course Details	Learning Approach	Lecture 3	Tutorial	Practical 1	Others	Hours 75		
Pre- requisites, if any								

# **COURSE OUTCOMES (CO)**

CO No.	Expected Course Outcome	Learning Domains *	PO No				
1.	Understand the basics of cell biology and key components of cell structure and function.	R, U	1,10				
2.	Understand the fundamental genetic principles and molecular processes and to apply genetic principles by solving problems related to Mendelian genetics, & applying knowledge to analyze & interpret pedigrees.						
3.	Analyze gene mutations and chromosomal aberrations, and understand their implications in various genetic R, U, A, An disorders						
4.	Evaluate the ethical considerations associated with genetics, including euthenics, eugenics, and genetic counseling	R, U, A, An	2,6,8				
5.	Apply the knowledge gained from seminars and webinars to real-world scenarios, understand how the principles discussed influence health and well-being.	R, U, A, An	9				

<sup>\*</sup>Remember (K), Understand (U), Apply (A), Analyse (An), Evaluate (E), Create (C), Skill (S), Interest (I) and Appreciation (Ap)

# **COURSE CONTENT**

# **Content for Classroom transaction (Units)**

Module	Units	Course description	Hrs	CO No.
1		Foundations of Life: Cellular Diversity, Division, and Communication	16	
	1.1	Overview of animal cell - Cellular diversity	2	
	1.2	Cell division – Cell cycle, mitosis, meiosis	6	
	1.3	Cell communication - Basic principles of cell communications, Types of cell signaling (autocrine, paracrine, endocrine), signaling molecules (neurotransmitters, hormones, Growth Factors, Cytokines)	8	1
2		Exploring Genetic Foundations of Behaviour	15	
	2.1	Genetic terminology – gene, allele, locus, genotype, heterozygote, homozygote, phenotype, character.  Mendel's experiments- Monohybrid Cross, Dihybrid Cross, Mendel's Laws, Test Cross, Back Cross and Reciprocal Cross.	6	2

		Chromosome Theory of Inheritance. Sex - linked,	-	
	2.2	sex – limited, sex-influenced characters	6	
	2.3	Molecular basis of inheritance- Structure of DNA. Brief account on Replication, transcription and translation.	3	
3		Genetic Variation and Disorders	14	
	3.1	Gene mutation-Kinds of mutation, classification (Somatic, gametic, point, spontaneous, induced, dominant, recessive and silent mutations)	3	1,2,
	3.2	Chromosomal Aberrations - structural and numerical changes. Autosomal abnormalities (Down syndrome, Cri-du-chat syndrome) Sex chromosomal abnormalities (Klinefelters syndrome, Turner's syndrome)	5	3,4
	3.3	Ethical considerations in Human genetics- Karyotyping, Pedigree Analysis, Euthenics, Eugenics, Genetic Counseling	6	4
4		Practicals	30	
	1.	Study the structural features of DNA using a model		2
	2.	Identify and comment on Stages of Mitosis – based on images/permanent slides		1
	3.	Genetic problems on Monohybrid, Dihybrid Crosses.		2
	4.	Identify and comment on Mendelian disorders such as sickle cell anaemia, colour blindness – based on images		2
	5.	Identify and comment on the given Karyotype image - Normal male and female human karyotype		4
	6	Identify and comment on Chromosomal disorders based on the karyotype images – Downs, Edwards, Klinefelter's and Turner's syndromes		3
	7.	Identify and comment on the symbols used in pedigree charts		4
	8.	Construct a Pedigree chart for a given sex-linked inheritance (dominant and recessive)		4
5		Teacher Specific Module		

EVALUATION	AND ASSESSIVIEN I
Teaching and Learning	Classroom Procedure (Mode of transaction)
Approach	Interactive Lectures, Discussions, Group discussions to explore evolutionary principles, ethical considerations, and the broader
	implications of physiological psychology, Case Studies and Real-
	world Examples, Guest Speakers and invited talks, Activities and
	Seminars, Technology Integration: Utilize multimedia resources, virtual models, and interactive platforms to enhance visual
	understanding of complex physiological processes.
	MODE OF ASSESSMENT
	A. Continuous Comprehensive Assessment (CCA):
	Theory Total = 25 Marks
	Quiz, Test Papers, Report on Case Studies and Real-world
	Examples, Report of invited talks, Seminar, Workshop,
	Conference
	Practical Total = 15 Marks
	Lab performance, record, test paper
	B. End Semester Examination:
	Theory: Total = 50 Marks, Duration 1.5 hrs
	Short Essays - 5 out of 7 x4=20 Marks
Assessment	Short questions - 10 out of 12 x 2 = 20 Marks
Types	Fill in the blanks - $5 \times 1 = 5$ Marks, MCQ - $5 \times 1 = 5$ marks
	Practical Total = 35 Marks; Duration - 2 hrs
	Record - 10 Marks
	Examination - 25 Marks:  1. Identify the molecular composition of DNA using model – 5
	Marks
	2. Identify and comment on stages of mitosis/mendelian
	disorders/karyotype of Chromosomal disorders/normal
	karyotype of human - 6 Marks
	3. Solve the given genetic problem - 8 Marks
	4. Identify and comment on symbols in pedigree chart-2 Marks;
	5. Construct a pedigree chart for the given inheritance - 4 Marks

#### **REFERENCES**

- 1. Pierce, B.A. (2008). Genetics: A conceptual approach. W H Freeman and Company
- 2. Snustad, D.P. and Simmons, M.J. (2010). Principles of Genetics. John Wiley and Sons

#### **SUGGESTED READINGS**

- 1. Carlson.R.N. (2017). Foundations of Physiological Psychology (6th Ed.). New Delhi, Pearson Education, Inc
- 2. Gerard J. Tortora (2017). Principles of Anatomy and Physiology (14th Edition),

John Wiley & Sons.Inc

- 3. Guyton, A. Medical Physiology (8th ed.), W. B. Saunders' Co.
- 4. Kalat, J.W. (2018). Biological psychology. Cengage
- 5. Kenneth.S. Saladin (2011), Anatomy and Physiology (Sixth edition), McGraw-Hill Primis
- 6. Pinel, J.P. (2007). Biopsychology. India: Dorling Kindersley Pvt. Ltd.



MGU - UGP Syllabus Index



Programme						
Course Name	PET CARE	AND MAN	NAGEMEN	NT		
Type of course	MDC	GANL	JH!			
Course Code	MG2MDC2	ZGY100				
Course Level	100					
Course Summary	Pet care and management course provides a sound introduction to caring for a wide variety of different pets including dogs, cats, birds and some other pets like rabbits, and rodents. This course covers the aspects like diets & nutrition, breeding health and hygiene, care of litters and young animals and more. Pet Care is designed as an introductory course for those seeking to work with animals in positions such as vet nurses, animal welfare and animal rescue.					
Semester	/II		Credits	700	3	Total
Course Details	Learning Approach	Lecture 2	Tutorial	Practical 1	Others	Hours 60
Pre-requisites, if any	N	IGU -	UGP		1	

#### **COURSE OUTCOMES (CO)**

CO No.	Expected Course Outcome	Learning Domains *	PO No
1	Describe the legal and safety measures in keeping pets	K	1
2	Explain different breeds of dog,cat and bird, pet nutrition, grooming, reproductive biology & healthcare management.	U	2
3	Apply management techniques of pet care in starting and running a pet-related business, marketing, and customer service.	Е	1
4	Identify different breeds of pets and pet diseases.	K	7
*Ren	nember (K), Understand (U), Apply (A), Analyse (An), Evali	uate (E), Cr	eate

(C), Skill (S), Interest (I) and Appreciation (Ap)

Module	Units	Course description	Hrs	CO No.
1		Pet care sector Legal and safety measures	9	
	1.1	Introduction to Pet animals – Relevance of Pet animals – for leisure, revenue. Common pet animals. Cat, dog, birds, rabbits, hamsters, guinea pigs.	2	1
	1.2	Career Opportunities Associated with pet Animals-Pet breeding & marketing & pet food business.	1	1, 2
	1.3	Laws (animal & bird act regulations) & licenses	2	6
	1.4	Animal charities & societies - Animal Welfare Board of India:(AWBI); 'National Institute of Animal Welfare' (NIAW);  NGOs - Federation of Indian Animal Protection organisations (FIAPO); 'Blue Cross of India'- Chennai (BCI-Chennai) 'People for Ethical Treatment of Animals'- India (PETA'-India)	2	6
	1.5	Zoonotic diseases (rabies, capnocytophagosis, Swine flu, avian flu, toxoplasmosis and ecto-parasitic infections)	2	5
2		Pet Cats, Dogs ,birds and their care	21	
	2.1	Common cat breeds for Indian climate - Small cat breeds (Bombay cat, Siamese cat & Oriental Shorthair) Large cat breeds (Persian Cats, Bengal Cat, & British Shorthair)	2	1
	2.2	General Habits, nutrition and feeding, breeding and management of Pet cats. Newborn Kittens - Behaviour and grooming. Feed and nutrition.	3	2
	2.3	Common diseases of cats-their diagnosis, treatment and control. Care for a sick cat. Cattery design and management.	3	7
	2.4	Common dog breeds - Labrador, German Shepherd, Pug, Beagle, Indian Spitz & Doberman. Selection of dog breeds - Purebred and mix-breeds. Behaviour and Grooming. General habits, Feeding and nutrition. Detection of oestrus and Breeding of dogs. Desexing.	3	7
	2.5	Common diseases Microbial, parasitic, fungal and nutritional deficiency disorders. Clinical manifestations, diagnosis, treatment and control. Vaccination/ deworming schedules.	3	7

	2.6	<b>Pet Birds : Selection of Breeds</b> (eg. Canaries, Finches, Budgerigars, Small Parrots )	2	1,2
	2.7	Sexing, Desexing, Containment (Aviaries – selection, design, size, management). Feed and Feeding methods, Grooming (Wing trim, Beak Trim, Nail Trim), Hygiene	3	2
	2.8	<b>Common diseases</b> - diagnosis, treatment and control. Caring for the Sick Bird, Supportive therapy.	2	7
3		Practicals	30	
	1	Breed identification – dog,cat and bird.	6	
	2	Identification of ecto & endoparasites of dog, cat and bird	3	
	3	Composition of balanced diet for the pets; dog, cat & bird.	3	
	4	Visit to near by Veterinary hospital & report submission on different pet diseases	6	3,4
	5	Collaborate with veterinarians to organize joint workshops or informational sessions, combining medical advice with practical care tips.	6	
	6	Analyse incidence of different diseases on specific pets and submit the report (any two pets).	6	
4		Teacher Specific Module		

	THE PROPESSIVE IT
Teaching and	Classroom Procedure (Mode of transaction)  1. Lecture, Videos
Learning	2. Demonstrations: Conduct live demonstrations, either in person or
Approach	through videos, showcasing proper grooming techniques, training methods, or other aspects of pet care.
	MODE OF ASSESSMENT
	A. Continuous Comprehensive Assessment (CCA):
	Theory Total = 15 Marks Test paper, Viva, Seminar
	Practical Total = 15 Marks.
	Lab performance, record, Report submission
Assessment	B. End Semester Examination
Types	Theory Total = 35 Marks, Duration - 1 hr
	Short Essays 5 out of 7 x4=20 Marks,
	Short questions - 2 out of 4 $\times$ 5 = 10 Marks;
	Fill in the blanks -5x1=5 Marks
	Practicals Total = 25 Marks; Duration - 2 hrs
	Record - 10 Marks, Examination - 25 Marks:
	Breed identification with reasons (2 breeds) - 8 Marks,
	Parasite identification - 10 Marks,
	Composition of balanced diet for dog, cat & bird - 7 Marks

#### REFERENCES

- 1. Cheryl Lopate. (2012). Management of Pregnant and Neonatal Dogs, Cats, and Exotic Pets. John Wiley & Sons, Ltd.
- 2. Debiprasanna Das & Basanti Jena. (2021). A text book on animal Health management. Brillion publishers.
- 3. Devendra Kumar & Prakash Bhatt. (2022). A text book on Pet animal management. Om Publishers.
- 4. Don Harper. (1995). Keeping pet birds-A practical encyclopedia. Blitz Editions
- 5. Elish W. Burr. (1995). Companion bird medicine. Lowa State University Press.
- 6. Gary A. Callerstein. (2003). The complete bird owner's handbook. Howell book house, New York, Avian publishers.
- 7. Gary England. 2012. Dog Breeding, Whelping and Puppy Care. Wiley-Blackwell publishers.
- 8. Jacqueline Boyd. (2023). Canine Nutrition: Food Feeding and Function. The Crowood Press Ltd.
- 9. James Serpell. (1995). The domestic dog its evolution, behaviour and interaction with people. Cambridge University Press.
- 10. Jane, E., Sykes. (2013). Canine & Feline Infectious Diseases. Saunders publishers.
- 11. Linda. P. Case., 2005. The Dog, its behavior, nutrition and health. Lowa state university press, Wiley Blackwell Publishers.
- 12. Linda. P., Case. (2002). The Cat, Its behavior, Nutrition and Health. Lowa state university press, Wiley Blackwell Publishers.
- 13. Michael, E., Peterson & Michelle Kutzler. (2010). Small Animal Pediatrics: The First 12 months life. W B Saunders Co Ltd.
- 14. Myra Savant-Harris, R.N<u>.</u> (2005). Puppy Intensive Care A Breeder's Guide To Care of Newborn Puppies.
- 15. Nityanand Pathak. (2019). Textbook on Dogs for Veterinary graduates. Satish Serial Publishing House
- 16. Patricia A. Schenck. (2010). Home-Prepared Dog and Cat Diets. Wiley Blackwell publishers.
- 17. Rabinowitz. (2009). Human-Animal Medicine: Clinical Approaches to Zoonoses, Toxicants and Other Shared Health Risks. Elsevier- health publishers.
- 18. Suman Kumari Joshi., Manish Kr Singh & Srinivas Sathapath. 2015. A *Textbook On Zoonotic Diseases*. Sathish serial publishers.
- 19. Susan Little. (2011). The cat: clinical medicine and management. Saunders publishers.



mgu - ugp Syllabus Index



Programme	BSc (Honours) ZOOLOGY					
Course Name		PROTISTAN DIVERSITY AND ANIMAL DIVERSITY - NON CHORDATA- I				
Type of Course	DSC A	DSC A				
Course Code	MG3DSC	ZGY200	MDM			
Course Level	200	On.				
Course Summary	This course aims to provide a thorough understanding of various animal phyla, including Kingdom Protista, Phylum Orthonectida, Phylum Placozoa, Phylum Coelenterata, Phylum Ctenophora, Phylum Platyhelminthes, Phylum Aschelminthes and Phylum Annelida. The course structure focuses on the key features, classification, and special characteristics of representative examples within each phylum. Additionally, it explores topics such as economic importance, unique features, and adaptations. The course places a strong emphasis on practical knowledge in the area of invertebrate zoology, with a particular focus on developing students' hands-on skills, observational abilities, and collaborative work.					
Semester	III	रयर अ	Credits	-3 cs ///	4	Total
Course Details	Learning	Lecture	Tutorial	Practical	Others	Hours
	Approach	3	- ile	1		75
Pre- requisites, if any		MIGO	- 00			

# COURSE OUTCOMES (CO) THUS JULY

CO No.	Expected Course Outcome	Learning Domains*	PO No
1	Classify the Kingdom Protista, Phylum - Orthonectida, Placozoa, Coelenterata, Ctenophora, Platyhelminthes, Aschelminthes and Annelida.	U	1
2	Compare salient features of different phyla from Orthonectida to Annelida.	U	1
3	Describe the canal systems in Sponges, Parasitic Protists, Life cycle of <i>Plasmodium</i> , Coral and coral reefs and its conservation, Polymorphism in Coelenterates, Pathogenic nematodes in man.	U	1
4	Distinguish different parasitic/pathogenic Protists, Platyhelminthes, Nematodes and Annelids	U	2

	Practical		
1	Identification of specimens from Protista, Porifera, Cnidaria, Platyhelminthes, Nematoda & Annelida	U	1
2	Apply culture techniques of protists and prepare temporary whole mounts of specimens	A	1, 2

<sup>\*</sup>Remember (K), Understand (U), Apply (A), Analyse (An), Evaluate (E), Create (C), Skill (S), Interest (I) and Appreciation (Ap)

Module	Units	Course description	Hrs	CO No.
1		Kingdom Protista	15	
	1.1	Kingdoms of classification: Two-kingdom, Three Kingdom, Five kingdom and Eight kingdom classifications, Levels of animal organization. (Mention only)	1	1
	1.2	Animal -like protists  1. Phylum Rhizopoda 2. Phylum Actinopoda 3. Phylum Foraminifera 4. Phylum Ciliophora 5. Phylum Opalinata 6. Phylum Kinetoplasta 7. Phylum Metamonada 8. Phylum Choanoflagellata 9. Phylum Parabasalia 10. Phylum Sporozoa  Plant -like protists  11. Phylum Euglenophyta 12. Phylum Cryptophyta 13. Phylum Bacillariophyta 14. Phylum Chlorophyta 15. Phylum Rhodophyta 16. Phylum Dinoflagellata 17. Phylum Rhodophyta 18. Eg.: Euglena 19. Eg.: Euglena 19. Eg.: Cryptomonas 19. Eg.: Cryptomonas 10. Phylum Euglenophyta 11. Phylum Euglenophyta 12. Phylum Cryptophyta 13. Phylum Bacillariophyta 14. Phylum Chlorophyta 15. Phylum Rhodophyta 16. Phylum Dinoflagellata 17. Phylum Protists  Eg.: Euglena Eg.: Cryptomonas Eg.: Volvox Eg.: Volvox Eg.: Noctiluca Eg.: Noctiluca	7	1
		17. Phylum Mycetozoa Eg.: Slime moulds 18. Phylum Microsporidia Eg.: Nosema (Brief description only)		
	1.3	Type: - Paramecium –  Morphology (Mention - cyclosis, respiration, osmoregulation and excretion), asexual reproduction (Binary fission) and sexual reproduction (Conjugation).  General topics:  1. Parasitic Protists (Entamoeba and Leishmania)  2. Lifecycle of Plasmodium	7	1

2		Kingdom Animalia Classification, Phylum Porifera and Cnidaria	15	
	2.1	Basis of classification Germ layers: diploblastic, and triploblastic Symmetry – Asymmetry, Spherical, Radial, Biradial and Bilateral Coelom – Acoelomates, Pseudocoelomates and Eucoelomates -Schizocoelom, Enterocoelom, Protostomia and Deuterostomia Metamerism Outline classification of Kingdom Animalia Three branches – Mesozoa, Parazoa and Eumetazoa Mesozoa: Phylum Orthonectida - Eg. Rhopalura Parazoa: Phylum Placozoa – Eg. Trycoplax adherens	5	1
	2.2	Phylum Porifera – Classification up to classes. Salient features of phylum and classes.  Class I – Calcarea Eg. Sycon Class II – Hexactinellida Eg. Euplectella Class III – Demospongia Eg. Cliona General topic:  1. Canal system in Sponges.	4	1, 2
	2.3	Eumetazoa Phylum Cnidaria Classification up to classes. Salient features of phylum and classes. Class I- Hydrozoa Eg. Obelia (Mention metagenesis) Class II- Scyphozoa Eg. Rhizostoma Class III- Anthozoa Eg. Metridium General topics: 1. Coral and coral reefs and its conservation. 2. Polymorphism in Coelenterates	5	1, 3
	2.4	Phylum Ctenophora - Salient features Eg. Pleurobrachia	1	1
3		Phylum Platyhelminthes, Nematoda and Annelida	15	
	3.1	Phylum Platyhelminthes — Classification up to classes. Salient features of phylum and classes. Class I- Turbellaria Eg. Planaria Class II- Trematoda Eg. Fasciola hepatica Class III- Cestoda Eg. Taenia solium	5	1, 4
		General topics:  1. Life history of Fasciola hepatica.  2. Platyhelminth parasites of Man and Dog (Schistosoma, Taenia solium, Echinococcus)		

		Dhydyn Newstada Classification of the land	F	1 5
	3.2	<b>Phylum Nematoda -</b> Classification up to classes. Salient features of phylum and classes.	5	1, 5
		Class- Phasmidia Eg. Enterobius, Ascaris		
		Class -Aphasmidia Eg. Trichinella		
		General topics:		
		Pathogenic nematodes in man.		
		_		
		(Wuchereria bancrofti, Ancylostoma duodenale,		
		Enterobius vermicularis, Ascaris lumbricoides)		
	3.3	Classification up to classes. Salient features of phylum and classes.  Class I- Archiannelida Eg. <i>Polygordius</i> Class II -Polychaeta Eg. <i>Chaetopterus</i>	5	1
		Class III- Oligochaeta Eg. Megascolex.		
		Class IV- Hirudinea Eg. Hirudinaria		
		General topic:		
		1. Ecological and parasitic Adaptations with reference		
4		to the above examples.	20	
4		Practicals (D)	30	-
		1. General identification and classification (Phylum,	10	1
		Class, Genus and Species) a) Protista (any 6)		
		b) Porifera- 1		
		c) Cnidaria - 3		
		d) Platyhelminthes- 2		
		e) Nematoda – 1		
		f) Annelida – 2		
		2. Identification of any four economically important	2	1
		parasitic protists (Slides/ photographs may be used)		
		3. Identification of Protistans from pond water (any 2).	4	2
		4. Mounting of earthworm setae.	2	3
		5. Study of sections (Any Two) a. T.S. of <i>Hydra</i> b. T.S. of <i>Ascaris</i> c. T.S. of <i>Fasciola</i> d. T.S. of Earthworm	4	1
		6. Identification of larval stages. (Any two, Slides or	4	1
		photographs may be used)		
		(miracidium, sporocyst, redia, cercaria, metacercaria)		
		<b>ACTIVITY</b> 1. Poster making as a group project on parasitic protists infesting humans and presentation by a group representative	4	4
5		Teacher Specific Module		
1		<u> </u>		l

Teaching and Learning Approach	Classroom Procedure (Mode of transaction) Lecture, Tutorial, ICT enabled learning, Group activity, Assignment, Seminar
	MODE OF ASSESSMENT THEORY A. Continuous Comprehensive Assessment (CCA):  Theory Total = 25 Marks Quiz, Test Papers, Seminar Practical Total = 15 Marks Lab performance, record, other assignments  B. End Semester Examination
Assessment Types	Theory Total = 50 Marks; Duration 1.5 hrs Short Essays - 5 out of 7 x4 = 20 Marks; Short questions - 10 out of $12 \times 2 = 20$ Marks Fill in the blanks - $10 \times 1 = 10$ Marks
	Practical Total = 35 Marks, Duration - 2 hrs Record - 10 Marks, Examination - 25 Marks: Spotter identifications:  1. Identification & classification - 6 Marks 2. Identification of economically important parasitic protist - 4 Marks 3. Identification, sketch and labeling of section (any one) - 6 Marks 4. Identify and write notes on larval stage - 4 Marks 5. Mounting of setae - 5 Marks

#### **REFERENCES**

- 1. Arumugam, N., T. Murugan, B. Ramanathan and M.G. Ragunathan. (2019). A Text Book of Invertebrates, Saras Publications, Nagercoil, Tamil Nadu.
- 2. Dhami P. S. and Dhami J. K., (1979). Invertebrate Zoology. R. Chand and Co. Delhi.
- 3. Ekambaranatha Ayyar M., (1990). A Manual of Zoology, Volume I, Invertebrates Part I S. Viswanathan (Printers and Publishers) Pvt. Ltd.
- 4. Jordon, E. L. and P. S. Verma, (2014). Invertebrate Zoology. S. Chand and Co. Ltd., New Delhi
- 5. Kotpal, R. L., (2017). Modern Text book of Zoology-Invertebrata, (Animal Diversity- I). Rastogi Publications, New Delhi.
- 6. Parker and Hanswell, (2004), Text Book of Zoology, Vol I (Invertebrate), 7th Edition, A.Z.T,B.S. Publishers and Distributors, New Delhi 110 051
- 7. Zoological Society of Kerala Study Material, (2002). Animal Diversity

#### **SUGGESTED READINGS:**

- 1. Anderson, D. T., (2001). Invertebrate Zoology, 2nd edition Oxford University Press
- 2. Barnes, R. D. (1987). Invertebrate Zoology, Vth Edition, W. B. SAUNDERS, New York
- 3. Cavalier-Smith, T. (2017). Kingdom Chromista and its eight phyla: a new ynthesis emphasising periplastid protein targeting, cytoskeletal and periplastid evolution, and ancient divergences. Protoplasma 255, 297-357. https://doi.org/10.1007/s00709-017-1147-3
- 4. Cavalier-Smith, T., Chao, E. E., Lewis, R. (2018). Multigene phylogeny and cell evolution of chromist infrakingdom Rhizaria: contrasting cell organisation of sister phyla Cercozoa and Retaria. Protoplasma 255, 1517 1574. https://doi.org/10.1007/s00709-018-1241-1



MGU - UGP Syllabus Index



Programme	BSc (Hono	BSc (Honours) ZOOLOGY				
Course Name	ANIMAL I	DIVERSIT	Y- NON C	HORDATA	A II	
Type of Course	DSC A					
<b>Course Code</b>	MG3DSCZ	ZGY201	II.			
<b>Course Level</b>	200	GA	MUH			
Course Summary	This course aims to provide a thorough understanding of various animal phyla, including Phylum Onychophora, Phylum Arthropoda, Phylum Mollusca, Phylum Echinodermata, Hemichordata, and Minor Phyla.					
Semester	III	Cred	lits	2	4	Total
Course	Learning	Lecture	Tutorial	Practical	Others	Hours
Details	Approach	3				75
Pre- requisites, if any						

## COURSE OUTCOMES (CO)

No.	<b>Expected Course Outcome</b>	Learning Domains *	PO No
	Differentiate salient features of Phylum Onychophora,	An	1,2
1	Arthropoda, Mollusca, Echinodermata, Hemichordata,		
	and Minor Phyla.		
	Describe different systems of Prawn, pearl culture, edible	U, S	1,2
2	molluses, the economic importance of insects, water		
	vascular systems, and larval forms of Echinodermata.		
	Dissect the prawn and cockroach nervous systems and	A, S	1,2
3.	mount the prawn appendages, mouth parts of the		
	cockroach, plant bug, and mosquito.		
4.	Sketch invertebrates scientifically.	A, S	1,2
_	Classify species belonging to the minor phyla and	An, S	1,2
5	phylum Arthropoda, Mollusca, and Echinodermata.	•	

<sup>\*</sup>Remember (K), Understand (U), Apply (A), Analyse (An), Evaluate (E), Create (C), Skill (S), Interest (I) and Appreciation (Ap)

Module	Units	Course description	Hrs	CO No.
1		Phylum Onychophora and Phylum Arthropoda	15	
	11	Phylum Onychophora Salient features of the phylum Eg. <i>Peripatus</i> (Mention its affinities).	1	1, 5
	1.2	Classification up to classes. Salient features of phylum and classes. (Brief mention only)  1. Sub Phylum - Trilobitomorpha Class - Trilobita (mention the salient features). Eg. Triarthrus  2. Subphylum - Chelicerata Class 1 Merostomata (Xiphosura) (Eg. Limulus-Living fossil) Class 2. Arachnida (Eg., Palamnaeus- Scorpion) Class 3 Pycnogonida (Eg. Pycnogonum - Sea spider)  3. Subphylum- Crustacea Class 1 Branchiopoda Eg. Daphnia Class 2 Ostracoda Eg. Cypris -seed shrimp Class 3 Copepoda Eg. Cyclops Class 4 Remipedia Eg. Speleonectes (eyeless crustacean seen in caves) Class 5. Branchiura Eg., Argulus (common fish louse) Class 6 Cirripedia Eg. Sacculina Class 7 Malacostraca Eg. Squilla (spot tail mantis shrimp)  4. Subphylum- Uniramia Class 1 Chilopoda Eg. Scolopendra - (Centipede) Class 2 Symphyla Eg. Scutigerella - (garden centipedes or pseudocentipedes) Class 3 Diplopoda Eg. Spirostreptus- (Millipede) Class 4 Pauropoda Eg. Pauropus Class 5 Hexapoda (Insecta) Eg. Bombyx mori - (silk moth)	14	
2		Type study & General topic	15	
		Type: Prawn – Fenneropenaeus sp. General Topic: Economic importance of insects		2
3		Phylum Mollusca and Echinodermata	15	

_	ı		1	1
	3.1	Phylum Mollusca Classification up to classes. Salient features of phylum and classes. (Brief mention only) Class I- Aplacophora Eg. Neomenia Class II- Monoplacophora Eg. Neopilina Class III Amphineura Eg. Chiton Class IV Gastropoda Eg. Aplysia Class V Scaphopoda Eg. Dentalium Class VI Pelecypoda (Bivalvia) Eg. Pinctada Class VII Cephalopoda Eg. Sepia General Topics 1. Pearl culture 2. Edible molluscs	7	1, 2
	3.2	Phylum Echinodermata Classification up to classes. Salient features of phylum and classes. Class I- Asteroidea Eg. Astropecten Class II- Ophiuroidea Eg. Ophiothrix Class III- Echinoidea Eg. Echinus Class IV- Holothuroidea Eg. Holothuria Class V – Crinoidea Eg. Antedon General Topics 1. Water vascular system in Echinodermata	6	
	3.3	Phylum Hemichordata Salient features and affinities Eg. Balanoglossus	1	
	3.4	Minor Phyla Salient features of 1. Phylum Chaetognatha Eg. Sagitta 2. Phylum Sipunculida Eg. Sipunculus	1	1,5
4		Practicals	30	
	1	Scientific Drawing: Make scientific drawings of 5 locally available invertebrate specimens belonging to different phyla.	5	4
	2	General identification and classification (Phylum, Class, Genus and Species)  a). Arthropoda - 6  b). Mollusca - 4  c). Echinodermata – 3  d) Minor Phyla – 2	2	5
	3	Dissections 1. Prawn - Nervous system 2. Cockroach - Nervous system	8	3
	4	Mounting:- 1. Prawn appendages. 2. Mouth parts - Cockroach/ Plant bug/ Mosquito. (Any Two)	6	3
L	1			

	5	Taxonomic identification with key Identification of insects up to the level of order (Any Three).	3	5
	6	Larval identification (Any Two). (Nauplius, Zoea, metazoea, Mysis)	1	2
	7	Group activity on identification and classification of any five arthropods from college campus. (Group of 3 to 5) Geotagged photo submission in the form of print out	5	5
5		Teacher Specific Module		

Teaching and	Classroom Procedure (Mode of transaction)
Learning Approach	Lecture, Tutorial, ICT enabled learning, Individual/Group activity, Assignment, Seminar
	MODE OF ASSESSMENT A. Continuous Comprehensive Assessment (CCA):
	Theory Total = 25 Marks Quiz, Test Papers, Seminar
Assessment	Practical Total = 15 Marks
Types	Lab performance, record, Submission of group activity reports
	B. End Semester Examination
	Theory Total = 50 Marks; Duration 1.5 hrs
	Short Essays 5 out of 7 x4=20 Marks;
	Short questions 10 out of $12 \times 2 = 20 \text{ Marks}$
	Fill in the blanks - $10 \times 1 = 10 \text{ Marks}$
	Practical Total = 35 Marks, Duration - 2 hrs
	Record - 10 Marks, Examination - 25 Marks:
	Dissection - 15 Marks, Mounting/scientific drawing – 5 Marks
	Spotter identification/taxonomic identification – 5 Marks

#### **REFERENCES**

- 1. Dhami, P.S. and Dhami, J.K., (1979). Invertebrate Zoology. S. Chand and Co. New Delhi.
- 2. Ekambaranatha Ayyar M., (1990). A Manual of Zoology, Volume I. Invertebrate Part I and part II. S. Viswanathan Printers & Publishers. Pvt. Ltd.
- 3. Ekabaranatha Ayyar M., (2000). A Manual of Zoology. Volume 2. S. Viswanathan Printers & Publishers. Pvt. Ltd.
- 4. Ghosh, K. C. and Manna, B. (2004). Fundamentals of Zoology. New Central Book Agency. Kolkata.

- 5. Jordan E. L and Verma P.S (2007). Invertebrate Zoology. S.Chand and Co.New Delhi.
- 6. Kotpal, R. L. (2012). Modern Textbook of Zoology: Invertebrates. R. K. Rastogi Publications.
- 7. Zoological Society of Kerala Study Material. Animal Diversity 2002 & 2010.

#### SUGGESTED READINGS

- 1. Barnes, R.D., (1987). Invertebrate Zoology, W.B. Saunders, New York.
- 2. Barrington, E.J.W., (1967). Invertebrate Structure and function. ELBS and Nelson, London.
- 3. Hall, B. K., and Hallgrimsson, B. (2008). Strickberger's Evolution, 4th Edition. Jones and Bartlett Publishers.
- 4. Mayer, E. (1980). Principles of Systematic Zoology. Addison-Wesley Publishing Company, Inc.
- 5. Mayr, E. and Ashlock (1991). Principles of Systematic Zoology, 2nd Edition. McGraw Hill and Company.
- 6. Minnelli, A. (1993). Biological Systematics. Chapman & Hall.

विद्याया





Programme	BSc (Hono	BSc (Honours) ZOOLOGY					
Course Name	ETHOLO	GY					
Type of Course	DSE						
Course Code	MG3DSE2	ZGY200	NDW				
Course Level	200	Gitt					
Course Summary	This course is designed to unravel the intricate connections between animal behavior and cognitive processes and the fascinating dynamics of how organisms learn, evolve, and exhibit behavioral plasticity in response to their environment.						
Semester	III	Cred	its	15	4	Total	
Course Details	Learning Approach	Lecture 4	Tutorial	Practical	Others	Hours 60	
Pre- requisites, if any		1077	AYA	M		'	

## COURSE OUTCOMES (CO)

CO No.	Expected Course Outcome	Learning Domains *	PO No
1	Explain the basics and advances in ethology.	U	1,2,6
2	Describe the role of neural plasticity in learning, memory and behavior.	U	1,2,3, 10
3	Analyze the different patterns & mechanisms of animal behavior.	An	1,2,4, 10
4	Distinguish the nature and characteristics of social behaviour.	U	1,2,3
5	Interpret different animal communications.	A	1,2,8, 10

<sup>\*</sup>Remember (K), Understand (U), Apply (A), Analyse (An), Evaluate (E), Create (C), Skill (S), Interest (I) and Appreciation (Ap)

Module	Units	Course description	Hrs	CO No.
1		Introduction to Ethology	3	
	1.1	Historical background and Scope of ethology, Branches of Ethology, Significance of ethology during animal conservation., animal welfare and human society, Ethogram. Contributions of Pavlov, Frisch and Lorenz		1
2		Learning, Memory and Neural mechanisms	17	
	2.1	Neurobiology and Neuroplasticity Structure of brain-overview. Describe briefly Hypothalamus, Hippocampus and Amygdala; Learning centers in brain- Broca's areas, Wernicke's area and angular gyrus; Motor areas. Physiological changes during learning. Neural Mechanisms of Behavior	6	2
	2.2	Motivation & Learning Innate and learned behavior, motivation- learning model- Lorenz's Psycho-Hydraulic Model of Motivation Types of learning: Habituation, Sensitization, Associative learning – Classical Conditioning, Operant Conditioning, Taste Aversion, Cognitive learning- Latent learning, Trial and error learning, Insight learning, Imitation, learning set learning, Imprinting, Instinct	9	2
	2.3	Memory Short term & long term memory., Consolidation of memory. Role of sleep in memory consolidation.	2	2
3		Patterns & Mechanisms of Animal Behaviour	22	
	3.1	Reproductive behavior & Parental care Reproductive strategies, Types of Mating systems, Sexual selection, Courtship behavior in invertebrates (Scorpion) & vertebrates (Stickle back fish), Parental care & investment. Influence of hormones on sexual behavior, maternal behavior and parental behavior.	7	1,3
	3.2	Complex behavior Orientation, Navigation, Migration (birds), Homing instinct, Hibernation, Aestivation, Biological rhythms – Circadian, Circannual, lunar periodicity, tidal rhythm, Biological clock, Physiological concepts of wakefulness and sleep. Physiological basis for emotionality and stress	9	1, 3

	3.3	Defensive behavior and biomimicry Camouflage, Cryptic coloration, Disruptive coloration, Aposematic coloration, Mimicry – Batesian, Mullerian and Aggressive Mimicry, Biomimicry.	6	1, 3
4		Social Behavior	18	
	4.1	Socio – biology (brief account), Cost and benefits of group living, Group selection, Kin selection, Altruism, Reciprocal altruism, Alarm call	4	4
	4.2	Social organization Territoriality- territory marking in animals, Aggressive behavior, Foraging behavior, Aggregation – schooling in fish. Social organization in insects (ants, honeybees), Mammals (Primates) Activity –Behavioral study/ behavioral conditioning of any one organism based on observation	6	4
	4.3	Animal Communication Components of Communication, Types of Communication – Visual, Auditory, Olfactory, Tactile, Chemical – Pheromones, Types of pheromones, Pheromonal communication in ants and mammals. Bee Dance in honeybees.	8	5
5		Teacher Specific Module		

	//Brry 311 - 119-1- N. N.				
Teaching and	Classroom Procedure (Mode of transaction)				
Learning	ICT Enabled Learning, Experiential learning, Tutorial,				
Approach	Lecturing,				
	MODE OF ASSESSMENT A. Continuous Comprehensive Assessment (CCA) Theory Total = 30marks				
	Quiz, Test Papers, Seminar, Activity Report (on behavioral study)				
Assessment	B. End Semester Examination				
Types	Theory Total = 70 marks, Duration 2 hrs				
	Short Essays 8 out of $18 \times 4 = 32$ Marks;				
	Short questions - 14 out of 16 x $2 = 28$ Marks				
	Fill in the blanks - $10x1 = 10$ Marks				

#### **REFERENCES**

- 1. Agarwal V.K(2009), Animal Behaviour (Ethology), S Chand and Company Pvt. Ltd, New Delhi.
- 2. Alcock, J. (2009), Animal Behaviour : An Evolutionary Approach, Sinauer Associates Inc: Sunderland, Massachusetts

- 3. Aubrey M. and Dawkins M.S. (1998), An Introduction to Animal Behaviour. CambridgeUniversity Press,UK
- 4. Dawkins, M.S (1995), Unravelling Animal Behaviour, Harlow: Longman.
- 5. Fatik Baran Mandal (2009), A textbook on Animal Behaviour, PHI Learning Private Limited, New Delhi.
- 6. Gundevia J.S. and Singh H.G. (1996), A Textbook of Animal Behaviour. S. Chand and Company Pvt. Ltd., New Delhi
- 7. McFarland, D. (1999), Animal Behaviour. Pearson Education Ltd. Essex, England.
- 8. Sherman P.W and Alcock J., (2001) Exploring Animal Behaviour- Readings from American Scientist 3rd Edn. Sinauer Associates Inc. MA,USA

9. Wilson, E.O. (1975), Sociobiology. Harvard University Press, Cambridge, Mass. USA.



MGU - UGP Syllabus Index



Programme	BSc (Honor	urs) ZOOL(	OGY			
Course Name	VALUE AI	VALUE ADDED PRODUCTS OF ANIMALS				
Type of Course	DSE					
<b>Course Code</b>	MG3DSEZ	GY201				
<b>Course Level</b>	200	GHIN	701)			
Course Summary	raw produce prepare and present-day interested to selling of fr					
Semester	III	OTTA	Credits		4	Total
Course	Learning	Lecture	Tutorial	Practical	Others	Hours
Details	Approach	277 43143	तगरन	1		60
Pre-requisites, if any						

## **MGU - UGP**

#### **COURSE OUTCOMES (CO)**

CO No.	<b>Expected Course Outcome</b>	Learning Domains*	PO No
1	Describe products and value-added products of bee keeping.	U, S	1,2
2	Explain Fishery products, by-products and value-added products.	A, S	1,2
3	Explain Meat and Poultry Products	A, S	2,9.10
4	Describe testing and grading of raw milk, preparation of cultured milks and milk products.	U, S	1,2,9, 10
5	Deduce employment and entrepreneurship opportunities in value-added animal products.	An, S	1,2,9, 10

\*Remember (K), Understand (U), Apply (A), Analyse (An), Evaluate (E), Create (C), Skill (S), Interest (I) and Appreciation (Ap)

Module	Course description	Hrs	CO
1	Products and value added products of bee keeping	15	
	Honey – bee wax, bee venom – Honey Production, chemical composition – Economic importance of Honey bee wax.  Value added products of honey- Fermented honey (mead), honey paste for dressing wounds, honey jelly, honey caramels, creamed honey, comb honey, honey beer, honey fruit syrup, honey with fruits and nuts and honey gums their manufacture,		1,5
2	Fishery products, by-products and value added products	15	
	Fish protein concentrate, fish oils- fishliver oil and body oil, squalene from shark liver oil, fish gelatin, fish glue, fish maws and isinglass, fish wafers, fish silage, fish skin leather, shark cartilage, fertilizer from fish waste, chitin and chitosan, surimi, roe, ambergris, ready to cook and ready to eat products - Additives and classes of additives.		2,5
3	Meat & Poultry Products	15	
	Meat Products: Canned meat, Frozen meat, Cooked and Refrigerated meat, Dried and preserved meat, Cured meat, Prepared meat products, Production methods for Intermediate moisture and dried meat products, Different kinds of goat meat products -Curried goat, Goat Sausage, Goat Hamburger. Organ products for food and pharmaceuticals.  Poultry Products: Poultry meat processing operations in detail along with equipment used — Packaging of poultry products, refrigerated storage of poultry meat, by products — eggs, egg products, Whole egg powder, Egg yolk products, their manufacture, packaging and storage.		3,5
4	Milk Products	15	
	Testing and grading of raw milk. Pasteurized, standardized, toned, double toned, sterilized, homogenized, reconstituted, recombined and flavoured milks. Preparation of cultured milks, cultures and their management, yoghurt, Dahi, Lassi and Srikhand. Milk products such as Cream, Butter, Peda, Paneer, Burfi, Ghee, Khoa, Cheese, rasagolla mix, condensed, evaporated, dried milk and baby food, Ice cream and Kulfi, butter milk, lactose and casein.		4,5


	ACTIVITY:	
	1. Assignment and submission of various preparations.	
	2. Survey or refer sources and list out other value-added products of animals.	
	3. Organizing of food fest.	
	4. Exhibition of value added products ( any 2)	
5	Teacher Specific Module	

Teaching and	Classroom Procedure (Mode of transaction):				
Learning Approach	Lectures, demonstrations using videos				
Assessment Types	MODE OF ASSESSMENT  A. Continuous Comprehensive Assessment (CCA)  Theory Total = 30marks  Quiz, Test Papers, seminar, report submission of activity  B. End Semester Examination  Theory Total = 70 marks, Duration - 2 hrs				
	Short Essays 8 out of 10 x4=32 marks; Short questions 14 out of 16 x2 =28 marks Fill in the blanks -10x1 =10 marks				

#### **REFERENCES**

- 1. Aneja, R.P., Mathur, B.N., Chandan, R.C. and Banerjee, A.K. (2002). Technology of Indian Milk Products. A Dairy India Publ., Delhi, India.
- 2. Aneja, R.P., Vyas, M.N., Nanda, K. and Thareja, V.K. (1977). Development of an Industrial process for the manufacture of shrikhand. J. Food Sci. Technology.14:159-163.
- 3. Chandran, K.K., (2000). Post- Harvest Technology of Fish and Fish Products. Daya publishing House, New Delhi.
- 4. Dharam Pal and Narender Raju, P. (Eds). (2006). Developments in Traditional Dairy Products, Lecture Compendium of the 21st Short Course, CAS in Dairy Technology, NDRI, Karnal.
- 5. Ghosh, J. (1991). Process development for the manufacture of instant kulfi milk powder. Ph.D. Thesis Kurukshetra University, Kurukshetra
- 6. Gopakumar, K. (1997). Tropical Fishery Products. Oxford & IBH Publications.

- 7. Krell (1996). Value-added products from bee keeping. FAO agricultural services bulletin no.124, FAO, United Nations, Rome. http://www.fao.org/docrep/woo76Eoo.htm.
- 8. La Bell, F. (1988). Honey: Traditional food finds new uses. Food Process.11:111-114.
- 9. Pal, D., Rajorhia, G.S., Garg, F.C. and Verma, B.B. (1993). Development of technology for dried rasogolla mix. NDRI Annual Report 1992-93, pp. 90.
- 10. Rajorhia, G.S. (2002). Opportunities in production and marketing of khoa and its packaging Proc.XXXI Dairy Industry Conference, Mumbai, IDA, New Delhi, pp. 51-57.
- 11. Spottel, W (1950). Honey and dried milk. J.A. Barth, Leipzig, Germany, p.323.



MGU - UGP Syllabus Index



Programme							
Course Name	APPLIED 2	APPLIED ZOOLOGY					
Type of Course	DSC B	GAN	DHI				
Course Code	MG3DSCZ	MG3DSCZGY202					
Course Level	200	200					
Course Summary		To understand experiential learning on the methodology of Poultry Farming, Dairy Farming, Aquaculture, Vermiculture And Entomology					
Course Code	MG3DSCZ	GY202		/5//			
Semester	Ш		Credits	. 7/	4	Total	
Course Details	Learning	Lecture	Tutorial	Practical	Others	Hours	
	Approach	3		1		75	
Pre- requisite, if any	Tac.	या अग	तमक	111162			

#### **COURSE OUTCOMES (CO)**

MCII - IICD					
CO No.	Expected Course Outcome	Learning Domains*	PO No		
1	Distinguish different breeds of cattle, poultry, duck, quail, and cultivable fish and shellfish species.	An, S	1,2, 3. 10		
2	Explain common diseases of cattle, poultry, and fish.	A, S	1,2, 3,10		
3	Identify economically important insects, castes of honeybees, bee products, pollen basket and cocoon.	R, S	1,2, 3,10		
4	Explain different aquaculture methods as well as the management of dairy, quail, ducks, and poultry.	An, S	1,2, 3,10		
5	Explain milk, milk by-products, Biogas production and test the purity of milk.	An, S	1,2, 3,10		
* Rom	ombor (R) Understand (U) Apply (A) Analyse (An) Fyo	luate (F) C	ronto		

<sup>\*</sup>Remember (R), Understand (U), Apply (A), Analyse (An), Evaluate (E), Create (C), Skill (S), Interest (I) and Appreciation (Ap)

Module	Units	Course description	Hrs	CO No.
1		Poultry and Dairy Farming	15	
	1.1	Poultry Farming Introduction, Poultry breeds in India, Broilers and layers, Poultry Housing and Equipment, Poultry feed and its composition, Importance of egg production, Nutritive value of eggs and meat, Diseases and their management.	5	1, 3,
	1.2	Husbandry of quail - Breeds in India, Advantages of quail rearing - Housing, feeding and management of quail.	2	1, 4
	1.3	Husbandry of ducks - Breeds in India, Advantages of duck rearing - Housing, feeding and management of ducks	2	1, 4
	1.4	Dairy Farming Importance, Scope and management of farm animals. Breeds of cattle, housing system, nutrition requirements. Importance of artificial insemination	3	1, 4
	1.5	Milk, milk by-products. Biogas production.	1	5
	1.6	Common Cattle diseases: Anthrax, Foot and Mouth disease, Rinderpest	2	3
2		<b>Economically Important Insects</b>	15	
	2.1	Useful Insects: Honey bee, silk worm, Black soldier fly. Apiculture	9	3
	2.2	Pests of paddy - <i>Leptocorisa acuta</i> (Rice bug)]; Pests of coconut - <i>Oryctes rhinoceros</i> (Rhinoceros beetle), Pests of stored products - <i>Sitophilus oryzae</i> (Rice weevil).	3	3
	2.3	Vectors of public health importance – Mosquitoes- elephantiasis, malaria, chikun guinea, dengue, zika & Housefly – typhoid, dysentery	3	3
3		Aquaculture	15	
	3.1	Introduction & scope, Advantages and salient features, Types of aquaculture, Biotic and abiotic factors affecting aquaculture.	4	4
	3.2	Pond culture, Brief Description of common cultural fishes of Kerala, Composite fish culture. Integrated Fish Culture, Induced breeding in fishes, Mussel culture, Prawn culture. Important Fish Diseases. Fish preservation and processing.	8	4, 2
	3.3	Aquarium management: Setting up of an Aquarium.	3	4

4		Practicals	30	
	4.1	Poultry breeds (picture identification)	6	1
	4.2	Cattle breeds (picture identification), Purity analysis of milk	8	1
	4.3	Study of Pests of paddy <i>Leptocorisa acuta</i> (Rice bug), Pests of coconut <i>Oryctes rhinoceros</i> (Rhinoceros beetle) Pests of stored products [ <i>Sitophilus oryzae</i> (Rice weevil) through damaged plant parts /photographs.	8	3
		Identification different species and castes of honey bees and bee products. Identification of pollen basket using picture, photograph.  Identification of Silk worm moth, cocoon.  Identification of black soldier fly-		
	4.4	General Identification, scientific names and common names of the following a. cultivable fish species (Catla, Rohu, Mrigal, Etroplus, Tilapia) and b. shellfish species (Any 3: Fenneropenaeus indicus / F.monodon / Macrobrachium, Perna viridis / P. indicus)	8	1
		<b>ACTIVITY</b> - Visit to any 2 units (Poultry, Dairy, Apiculture or Aquaculture) and submit report		4
5		Teacher Specific Module		

Teaching and Learning Approach	Classroom Procedure (Mode of transaction) Tutorial, Videos, Visit to any 2 units (Poultry, Dairy, Vermiculture or Aquaculture).
	MODE OF ASSESSMENT A. Continuous Comprehensive Assessment (CCA):  Theory Total = 25 Marks Quiz, Test Papers, Seminar Practical Total 15 Marks
	Lab performance, record, Activity Reports
Assessment Types	B. End Semester Examination  Theory Total = 50 Marks; Duration 1.5 hrs  Short Essays 5 out of 7 x4=20 Marks;  Short questions 10 out of 12 x2 =20 Marks  Fill in the blanks 10x1 =10 Marks
	Practical Total = 35 Marks, Duration - 2 hrs Record - 10 Marks, Examination - 25 Marks: Spotter Identification - 16 Marks Field Study Report - 4 Marks, Viva - 5 Marks

#### REFERENCES

- 1. Amrul, N. F et.al., A Review of Organic Waste Treatment Using Black Soldier Fly (Hermetia illucens), Sustainability 2022, 14 (8), 4565; https://doi.org/10.3390/su14084565
- 2. Brown, T. (2010). Poultry Farming. Apple Academic Press, Inc.
- 3. Chapman, R.F. (1998). The Insects: Structure and Function. (4th ed.). Cambridge University Press.
- 4. ICARD. (1990/97). Handbook of Animal Husbandry.
- 5. Jabde, P.V. (2005). Textbook of Applied Zoology. Discovery Publishing House.
- 6. Kadam, M., et al. (2017). Animal Husbandry and Dairy Management: A Basic Approach to Livestock Production and Management. LAP LAMBERT Academic Publishing.
- 7. Khanna, S.S., & Singh, H.R. (2014). A Textbook Of Fish Biology And Fisheries. Narendra Publishing House-Delhi.
- 8. Richards, O.W., & Davies, R.G. (2013). Imms' General Textbook of Entomology: Volume 2: Classification and Biology. Springer Science & Business Media.
- 9. Pedigo, L.P. (2002). Entomology and Pest Management. Prentice Hall.
- 10. Pillai, T.V.R., & Kutty, M.N. (2011). Aquaculture: Principles and Practices. Wiley India Pvt Ltd.
- 11. Pillai, T.V.R., & Kutty, M.N. (2005). Aquaculture: Principles and Practices of Fishing. Wiley-Blackwell.
- 12. Rathoure, A.K., et al. (2015). Applied and Economic Zoology. Daya Publishing House.
- 13. Sastry, N.S.R., et al. (1982). Farm Animal Management and Poultry Production. (2nd ed.). Vikas Publishing House PVT Ltd.
- 14. Sarkar, Kundu, & Chaki. (2014). Introduction to Economic Zoology. NCBA Publisher.
- 15. Shukla, & Upadhyaya. (2002). Economic Zoology. Rastogi Publishers.
- 16. Snider, C. (2016). Dairy Farming: Animal Husbandry and Welfare. Syrawood Publishing House.
- 17. Sudheeran, M.S., & John, P.C. (1989). Economic Zoology. Prathibha Publ.
- 18. Santhanam, R. (1990). Fisheries Science. Daya Publishing House.
- 19. Singh, H., & Mossa. Livestock & Poultry Production. PHI.
- 20. Sreenivasaiah, P.V. (2015). Textbook of Poultry Science. Write and Print Publications.
- 21. Tembhare, D.B. (1997). Modern Entomology. Himalaya Publishing House.
- 22. Venkit Sivaraman, P.R. (1983). Text Book of Economic Zoology. Sudarsana Publ. Cochin.
- 23. Yadav, M. (2003). Economic Zoology. Discovery Publishing House.
- 24. Zoological Society of Kerala. (2002). Applied Zoology
- 25. Composting with Black Soldier Flies, Direct Compost Solutions, https://directcompostsolutions.com > composting-with black flies



Programme	BSc (Hono	urs) ZOOL	OGY			
Course Name	BIOLOGICAL BASIS OF BEHAVIOUR-III					
Type of Course	DSC B (for tas Minor)	DSC B (for those who are opting BEHAVIORAL BIOLOGY as Minor)				
<b>Course Code</b>	MG3DSCZ0	GY203		21		
<b>Course Level</b>	200			2		
Course Summary	The course explores the complex biology of sensory systems, providing a comprehensive exploration of various senses and their neural pathways. Starting with olfaction, the sense of smell, the course covers the structure of olfactory receptors and the neural pathway for olfaction. Gustation, the sense of taste, is examined, encompassing the five primary tastes and the gustatory pathway to the brain. The visual and auditory system is explored, including the anatomy and connections with the neuroendocrine system is studied, providing an overview of the endocrine system and delving into the major gland functions and abnormalities arising from hormonal variations. The course concludes an activity-based module featuring scientific talks, lectures, and seminars, enhancing students' understanding of the biological basis of sensory perception and neuroendocrine regulation					
Semester	III		Credits		4	Total
Course Details	Learning Approach	Lecture 3	Tutorial	Practical 1	Others	Hours 75
Pre-requisites, if any	z VIII		2)11	ULA		13

## COURSE OUTCOMES (CO)

CO No.	Expected Course Outcome	Learning Domains*	PO No
1	To demonstrate the ability to recall and identify key structures and functions of the sensory systems	U	1
2	To understand the neural pathways associated with various sensory systems.	U	1
3	To apply the knowledge gained to analyze and explain defects affecting visual perception.	A	2

4	To critically analyze the anatomy of the skin and its receptors in the somatosenses	An	2
5	To understand the functions, and abnormalities of major glands and its role in stress response.	U	1,3, 10

<sup>\*</sup>Remember (K), Understand (U), Apply (A), Analyse (An), Evaluate (E), Create (C), Skill (S), Interest (I) and Appreciation (Ap)

Module	Units	Course description	Hrs	CO No.
1		Biology of sensory systems I	12	
	1.1	Special senses and homeostasis	2	1
	1.2 Olfaction (sense of smell) Structure of the olfactory receptors and neural pathway for olfaction.  1.3 Gustation (Sense of taste)-The five primary tastes, The gustatory pathway to the brain		5	1, 2
			5	1, 2
2		Biology of sensory systems II	15	
	2.1	Visual System- Anatomy of the eye, connection between eye and brain. Defects affecting visual perception - visual agnosia, Charles Bonnet syndrome	7	1,2,
	2.2	Auditory system- Anatomy of the Auditory system, Nervous connections of the ear.	5	1, 2
	2.3	Somatosenses – anatomy of the skin and its receptors, perception of cutaneous stimulation – touch, temperature and pain	3	4
3		Neuroendocrine System	18	
	3.1	IOverview of Major glands of endocrine system- adrenal, thyroid, gonad, pituitary and hypothalamus	9	5
	3.2	Hypothalamohypophysial endocrine system (HPT axis, HPA axis).	4	5
	3.3	Hormones and stress response Hormones and Mental health - Brief account on Anxiety disorders, Bipolar disorders, Polycystic Ovary Syndrome, Premenstrual Dysphoric Disorder, Postpartum depression	5	5
4		Practicals	30	
	1	Identification of sensory areas in brain - visual, auditory, and somatosensory area - mark/shade the areas on the given image		2
	2	Identification of different parts of eye - based on models/image - comment on the function of the important parts		1

	3	Identify and comment on the function of different parts of the ear - based on models/image	1
	4	Construct the visual pathway in the correct order based on the given instructions	2
	5	Construct the auditory pathway in the correct order based on the given instructions	2
	6	Identify and comment on the Refractory errors Myopia, Hypermetropia, Cataract, and Astigmatism – based on the images	3
	7	Identify and comment on endocrine glands – based on images/models	5
	8	Identify and comment on major endocrine disorders associated with pituitary and thyroid glands – using images	5
5		Teacher Specific Module	

	Classroom Procedure (Mode of transaction)					
	Interactive Lectures and Discussions, Group discussions to explore					
Teaching	evolutionary principles, ethical considerations, and the broader					
and	implications of physiological psychology, Case Studies and Real-					
Learning	world Examples, Guest Speakers and invited talks, Activities and					
Approach	Seminars, Technology Integration: Utilize multimedia resources,					
	virtual models, and interactive platforms to enhance visual					
	understanding of complex physiological processes.					
	MODE OF ACCECMENT					
1	MODE OF ASSESSMENT					
	A. Continuous Comprehensive Assessment (CCA):					
	2 / 4 L3 4 1 O1 1 C1 1 C 1 1 C 1 ( ) ( ) ( )					
Assessment	A. Continuous Comprehensive Assessment (CCA):					
Assessment Tpes	A. Continuous Comprehensive Assessment (CCA): Theory Total = 25 Marks					
	A. Continuous Comprehensive Assessment (CCA): Theory Total = 25 Marks Quiz, Test Papers, Report on Case Studies and Real-world					
	A. Continuous Comprehensive Assessment (CCA):  Theory Total = 25 Marks  Quiz, Test Papers, Report on Case Studies and Real-world  Examples, Report of invited talks, Seminar, Workshop,					

#### **B.** End Semester Examination

#### Theory Total = 50 Marks; Duration 1.5 hrs

Short Essays 5 out of 7 x4=20 Marks; Short questions 10 out of 12 x 2=20 Marks Fill in the blanks - 5x1= 5 Marks, MCQ 5x1 =5 Marks

#### Practical Total = 35 Marks, Duration - 2 hrs Record - 10 Marks, Examination - 25 Marks:

- 1. Identify and mark the sensory areas of brain mark/shade the areas on the given image -5Marks
- 2. Identify and comment on the functions of any three labelled parts of eye/ear on models/image -6 Marks
- 3. Identify and comment on given refractory error giving reasons/ the endocrine gland/a major endocrine disorder -8 Marks
- **4.** Construct the visual/auditory pathway in the correct order-6 Marks

#### **REFERENCES**

- 1. Carlson.R.N. (2017). Foundations of Physiological Psychology (6th Ed.). New Delhi, Pearson Education, Inc
- 2. Gerard J. Tortora (2017). Principles of Anatomy and Physiology (14th Edition), John Wiley & Sons.Inc
- 3. Kalat, J.W. (2018). Biological psychology. Cengage.
- 4. Kenneth.S. Saladin (2011), Anatomy and Physiology (Sixth edition), McGraw-Hill Primis
- 5. Pinel, J.P. (2007). Biopsychology. India: Dorling Kindersley Pvt. Ltd.

#### **SUGGESTED READINGS**

- 1. Bear Mark F. (2016) Neuroscience Exploring the brain (4th Ed.), Wolters Kluwer
- 2. Guyton, A. Medical Physiology (8th ed.), W. B. Saunders' Co.
- **3.** Rosensweig, M.R., Breedlove, S. M., & Watson, N. V. (2004). Biological Psychology, (4th ed.). USA: \Sinauer Associates, Inc.



Programme						
Course Name	HUMAN DISEASES & THEIR MANAGEMENT					
Type of Course	MDC					
Course Code	MG3MDCZGY200					
Course Level	200					
Course Summary	Familiarizing various causative organisms and factors for human diseases, how and what preventive and therapeutic measures can be adopted against these diseases, the need to keep away/manage communicable diseases and life style diseases, thereby creating a healthy society, the need for maintaining vectors below damage threshold levels.					
Semester	III		Credits	1511	3	Total
Course	Learning	Lecture	Tutorial	Practical	Others	Hours
Details	Approach	3	/	\'J#		45
Pre-requisites, if any		OTTA	VAM			

## COURSE OUTCOMES (CO)

CO No.	<b>Expected Course Outcome</b>	Learning Domains*	PO No
1	Explain the aetiology, symptoms, diagnosis, treatment, and preventive measures of common airborne, waterborne, foodborne, and microbial infectious diseases.	U	1,2,
2	Distinguish infectious zoonotic diseases and diseases spread by mosquito vectors.	U	1,2, 3
3	Differentiate the aetiology, symptoms, diagnosis, treatment, and preventive measures of disorders of the central nervous system, immune system, and blood vascular system, as well as genetic, lifestyle, and nutritional deficiency diseases.	An	1,2,
4	Explain the causes and types of cancer, the characteristics of cancer cells, and theories of carcinogenesis.	U	1,2,

<sup>\*</sup>Remember (K), Understand (U), Apply (A), Analyse (An), Evaluate (E), Create (C), Skill (S), Interest (I) and Appreciation (Ap)

#### **COURSE CONTENT** Content for Classroom transaction (Units)

Module	Units			CO No.
1		Infectious diseases	15	
	1.1	Introduction, health:- Need for being healthy. Classification of diseases:- infectious and non - infectious	5	
	1.2	Infectious diseases:-Description of disease, etiology, symptoms, diagnosis, treatment and preventive measures required for 2 disease each from a category.  Air borne (Covid 19, measles), water borne (typhoid, hepatitis A), food borne (Botulism, shigellosis),  Microbial —bacterial (TB, whooping cough), viral, (Covid 19, chickenpox) fungal (Candidiasis, Aspergillosis), protozoan (Malaria, leishmaniasis), helminthic (Schistosomiasis, ascariasis)  Mosquito the terrible vectors — Dengue, Zika, chikunguinea. Bats- Nipah	10	1, 2
		Zoonotic diseases- plague, rabies	4 =	
2		Non infectious diseases - 1	15	
	2.1	Non infectious diseasesDescription of disease, etiology, symptoms, diagnosis, treatment and preventive measures required for 2 diseases each from a category.  1. Genetic disorders (autism, sickle cell anaemia, haemophilia) Life style diseases (Diabetes, obesity).  2. Nutritional Deficiency diseases- Kwashiorkar, Night Blindness, Hypovitaminosis, Pernicious Anaemia.	15	3, 4
3		Non infectious diseases - 2	15	
	3.1	Non infectious diseases 3. Disorders of blood vascular system (Atherosclerosis, myocardial infarction), disorders of immune system:-Immune deficiency disorders (AIDS, SCID), Autoimmune disorders (Rheumatoid arthritis, SLE), Allergy. Disorders of central nervous system (Parkinson's disease, Alzheimer's disease)	8	3, 4
	3.2	4. Cancer: causes, types, characteristics of cancer cells, theories of carcinogenesis	7	
4		Teacher Specific module		

Teaching and Learning Approach	Classroom Procedure (Mode of transaction)  Lecture, Presentation of report of the activity.
Assessment	MODE OF ASSESSMENT  A. Continuous Comprehensive Assessment Theory Total = 25 Marks Quiz, Test Papers, Seminar
Types	B. End Semester Examination  Theory Total = 50 Marks, Duration 1.5 hrs  Short Essays 5 out of 7 x4 = 20 Marks  Short questions 10 out of 12 x 2 = 20 Marks  Fill in the blanks 10 x1 = 10 Marks

### REFERENCES

- 1. Anil Aggarwal (2001) Modern Diagnostics; National Book Trust
- 2. Bhattacharya K. & G.K. Chakraborty, (1999) Hand Book of Clinical Pathology. Amer Society of Clinical; 2nd edition
- 3. Chaterjee K D (2019): Parasitology- Protozoology and Helminthology, Chatterjee Medical Publishers. Kolkatta.
- 4. Emily Reisner and Howard Reisner (2004) Crowley's An introduction to human diseases: Pathology and Pathophysiology Correlations. 11<sup>th</sup> edition, Jones and Bartlett Learning
- 5. Margaret Schell Frazier and Tracie Fuqua (2020) Essentials of human diseases and conditions. 7<sup>th</sup> edition. Published by Elseivier Health sciences.
- 6. Marianne Neighbors, Ruth Tannehill Jones (2018) Human diseases 5<sup>th</sup> Edition, Delmar Cengage Learning.





Programme						
<b>Course Name</b>	SCIENCE	OF HAPP	NESS &	HUMAN	RIGHTS	
Type of Course	VAC					
<b>Course Code</b>	MG3VAC	ZGY200	DU			
Course Level	200	200				
Course Summary	Developme experience determine cultural co stress. To d	Helps the students to synthesize the insights developed by Human Development experts, Psychologists, Anthropologists towards the experience of happiness, to illustrate various factors that determine the subjective experience of happiness in a cross-cultural context, to achieve a life-saving skill to cope with the stress. To develop the real sense of Human rights – its concepts & manifestations				
Semester	Ш		Credits	. //	3	Total
Course	Learning	Lecture	Tutorial	Practical	Others	Hours
Details	Approach	3		- 1000		45
Pre- requisites, ifany	140	या अ	ियमक	-7 st 1111		

# COURSE OUTCOMES (CO) GU - UGP

CO No.	Expected Course Outcome	Learning Domains*	PO No
1	Identify the factors contributing to happiness in the personal, familial and community life of an individual.	U	1,2,6
2	Describe different theories of Happiness.	U	1,2
3	Distinguish potential sources and consequences of stress.	An	1,5
4	Integrate individual approaches of Managing stress.	С	1,5
5	Explain the fundamental concepts of human rights, the human rights provisions stipulated in the Indian Constitution, and the UN's involvement in these areas.	A	6,7,8, 10

<sup>\*</sup>Remember (K), Understand (U), Apply (A), Analyse (An), Evaluate (E), Create (C), Skill (S), Interest (I) and Appreciation (Ap)

### **COURSE CONTENT**

# **Content for Classroom transaction (Units)**

Module	Units	Course description	Hrs	CO No.
1.		Science of Happiness	15	
	1.1	Human Ecology and Happiness. Definitions/Factors of Happiness: Environmental and Social. Physical, emotional and psychological well-being for happiness Physiological and hormonal basis of happiness Perspectives of happiness-Hedonic (Subjective Wellbeing) Eudaimonic (Psychological well-being). Happiness pie-chart" of Lyubomirsky.	5	1
		Theories of Happiness: - Need/ goal satisfaction theory, Process/ activity theory, Genetic/ personality theories. Idea of Self and other, Hierarchy and stages of happiness.		
	1.2	New ways of thinking and rewiring the brains and be happy: 1. Be authentic 2. Change your perspective 3. Grow positive feelings 4. Cultivate mindfulness 5. Develop and foster healthy relationships 6. Create meaning  Happiness: Cross-cultural Contexts: Culture and Happiness, Interpersonal Relationship: Comparative Perspective, Towards Self-Actualization.  Local and Global Perspective of Happiness, Measuring happiness: Key indicators, Happiness	10	2
2		Index, India in Global Happiness Indices  Stress management	15	
	2.1	Coping with Stress- A life-saving skill: Stress can be bad and good as well.  Potential sources of stress - Environmental factors, organizational factors, personal factors.	3	
	2.2	Consequences of stress- Physiological –headache, high blood pressure, heart disease; Psychological- anxiety, depression, decrease in job satisfaction; Behavioural-changes in productivity, absenteeism, sleeping disorders, changes in eating habits etc.	5	3,4
	2.3	Individual approaches of Managing stress- a) implementing time management techniques - ✓ making daily lists of activities to be accomplished; ✓ prioritizing activities by importance and urgency; ✓ scheduling activities according to the priorities set; and	7	

	ı		1	
		<ul> <li>✓ knowing your daily cycle and handling the most demanding parts of your job during the high part of your cycle when you are most alert and productive;</li> <li>b) increasing physical exercise - such as aerobics, walking, jogging, swimming, and riding a bicycle;</li> <li>c) relaxation training- meditation, hypnosis, biofeedback;</li> <li>d) expanding social support network –have friends, family and colleagues as an outlet of stress.</li> </ul>		
3		Human Rights	15	
	3.1	An Introduction to Human Rights, Meaning, concept and development –History of Human Rights-Different Generations of Human Rights- Universality of Human Rights- Basic International Human Rights Documents - UDHR, ICCPR, ICESCRValue dimensions of Human Rights	5	
	3.2	Human Rights and United Nations Human Rights co-ordination within UN system-Role of UN secretariat- The Economic and Social Council-The Commission Human Rights-The Security Council and Human rights- The Committee on the Elimination of Racial Discrimination- The Committee on the Elimination of Discrimination Against Women- the Committee on Economic, Social and Cultural Rights-The Human Rights Committee- Critical Appraisal of UN Human Rights Regime.	5	5
	3.3	Human Rights National Perspective Human Rights in Indian Constitution – Fundamental Rights- The Constitutional Context of Human Rights-directive Principles of State Policy and Human Rights-Human Rights of Women-children –minorities-Prisoners- Science Technology and Human Rights-National Human Rights Commission- State Human Rights Commission- Human Rights Awareness in Education.	5	
		<ol> <li>ACTIVITY - Any two</li> <li>Workshops/ Sessions for the actualization of innate creative potential-(Music, Drawing, Calligraphy, Dramatics)</li> <li>Hands-on Happiness: Gardening, Cleaning, Cooking, etc.</li> <li>Extending help and social service by visiting old age homes/hospitals/slum areas or any other disadvantaged groups.</li> <li>Community surveys on the facilities promoting positive mental health practices such as Yoga and Meditation Centres, Recreation clubs, and Parks for youth and senior citizens</li> </ol>		

	<ul> <li>5. Survey on various factors that determine the subjective experience of happiness in various populations and its reporting, distributing questionnaires.</li> <li>6. Collection of newspaper reports on Global Human rights violations.</li> <li>(Any two)</li> </ul>	
4	Teacher Specific Module	

Teaching and Learning Approach	Classroom Procedure (Mode of transaction) Lectures, presentations, videos
	MODE OF ASSESSMENT A. Continuous Comprehensive Assessment (CCA) Theory Total =25 Marks Quiz, Test Papers, Seminar, Activity
Assessment types	B. End Semester Examination Theory Total = 50 marks, Duration - 1.5 hrs. Short Essays 5 out of 7 x4=20 Marks Short questions 10 out of 12 x2 = 20 Marks Fill in the blanks 10x1 = 10 Marks

### **REFERENCES**

- 1. Banavathy, V.K., Choudry, A. (2014) Understanding Happiness: A Vedantic Perspective. *Psychol.Stud* **59**, 141–152 https://doi.org/10.1007/s12646-013-0230.
- 2. Leontiev Dmitry. (2012) Anthropology of Happiness: the state of Well-Being & the way of Joy In Social Sciences Vol43 p 93-104.
- 3. Snyder. C.R., S.J. Lopez & J.T. Pedrotti (2015). Positive Psychology (The Scientific and Practical Explorations of Human Strengths): Sage Publication. (Chapter 5)
- 4. Eid Diener *et. al.*, (2016) Subjective Well-being: The Science of Happiness and Life Satisfaction, p 63 to 73. World Development Indicators. United States: World Bank Publications.
- 5. Baumgardner, S & Crothers, M. (2014).Positive Psychology. New Delhi: Pearson Education, India.
- 6. Goleman. D. (2007).Social Intelligence: The new science of human relationships, RHUK
- 7. Mathews, Gordon and Carolina Izquierdo. (eds). (2010). Pursuits of Happiness: Well-being in Anthropological Perspective. Berghan Books

- 8. Seligman.M. (2002). Authentic happiness: Using the new positive psychology to realize your potential for lasting fulfillment. New York: Free Press.
- 9. Sri Aurobindo, (1999). The Synthesis of Yoga, Part Three: The Yoga of Divine Love, Chapter 7, The Ananda Brahman, pp. 569-570.
- 10. John Zelenski (2019). Positive Psychology: The Science of Well-Being-Carleton University, Ottawa, Canada, Sage Publications, Chapter 3: Happiness. p 77 to 110.
- 11. Trivedi R.K., (2010) Handbook of Environmental Laws, Rules Guidelines, Compliances and Standards, Vol I and II, Enviro Media (Ref).
- 12. Amartya Sen, (2009). The Idea Justice, New Delhi: Penguin Books.
- 13. Chatrath, K. J.S., (ed.), (1998) Education for Human Rights and Democracy (Shimla: Indian Institute of Advanced Studies.)
- 14. Law Relating to Human Rights, Asia Law House, (2001).
- 15. Shireesh Pal Singh, (2019) Human Rights Education in 21st Century, Discovery Publishing House Pvt. Ltd, New Delhi.
- 16. S.K.Khanna (2011) Children And The Human Rights, Common Wealth Publishers.
- 17. Sudhir Kapoor, (2001) Human Rights in 21st Century, Mangal Deep Publications, Jaipur.
- 18. United Nations Development Program, Human Development Report (2004): Cultural Liberty in Today's Diverse World, New Delhi: Oxford University Press.

mgu - ugp Syllabus Index



mgu - ugp Syllabus Index



Programme	BSc (Honours) ZOOLOGY					
Course Name	ANIMAL	DIVERSI	TY - CHO	ORDATA I		
Type of Course	DSC A					
<b>Course Code</b>	MG4DSC	ZGY200	DW			
Course Level	200	Site				
Course Summary	The course gives an overall idea of the classification of chordates and highlights the differences between different classes of chordates up to Class Reptilia. It also sheds light on the evolutionary significance of certain animals, which form the connecting links between two groups. It also helps in the identification of poisonous and non-poisonous snakes. The course enables skill development in understanding the diversity, systematic position, and economic importance of chordates.					
Semester	IV		Credits		4	Total
<b>Course Details</b>	Learning Approach	Lecture	Tutorial	Practical	Others	Hours
4	Арргоасп	3		- I		75
Pre- requisites, if any						

# MGU - UGP

## **COURSE OUTCOMES (CO)**

CO No.	Expected Course Outcome	Learning Domains*	PO No
1	Classify Chordata up to class and Class amphibia and Reptilia up to order.	An	2
2	Examine the general characters of protochordates, agnatha, pisces, amphibia, and reptilia.	A	2
3	Describe fish migration, scales, parental care, and accessory respiratory organs.	U	2
4	Describe the different organ systems of frogs and the key characteristics of both poisonous and non-poisonous snakes.	U	2
5	Demonstrate expertise in the laboratory in mounting scales and identifying specimens.	A, S	2
*Ren	nember (K), Understand (U), Apply (A), Analyse (An), Eval	uate (E), C	reate

\*Remember (K), Understand (U), Apply (A), Analyse (An), Evaluate (E), Create (C), Skill (S), Interest (I) and Appreciation (Ap)

### **COURSE CONTENT**

## **Content for Classroom transaction (Units)**

Module	Units	Course description	Hrs	CO No.
1		Classification of Chordata	13	
	1.1	Introduction General Characters and outline classification of Chordata up to class	2	1,2
	1.2	<b>Protochordates</b> : General characters and Classification	1	1,2
	1.3	Sub phylum: Urochordata Class I Larvacea Eg. Oikopleura (mention paedogenesis and Oikopleuran house) Class II Ascidiacea Eg: Ascidia (Mention Retrogressive Metamorphosis) Class III Thaliacea Eg: Doliolum	4	1,2
	1.4	Sub phylum: Cephalochordata Example - <i>Amphioxus</i> (Structure and affinities)	3	1,2
	1.5	Sub phylum: Vertebrata General characters and Classification Division 1– Agnatha Class I Ostracodermi Eg: Cephalaspis Class II Cyclostomata Eg: Petromyzon Division 2 – Gnathostomata	3	1,2
2		Superclass Pisces	13	
	2.1	Super class Pisces General Characters and Classification	1	1,2
	2.2	Class: Chondrichthyes - General Characters Sub class – Elasmobranchii Eg: Shark Sub class - Holocephali Eg: Chimaera	2	1,2
	2.3	Class: Osteichthyes - General Characters Sub class - Choanichthyes Order 1 Crossopterigii (Coelocanths) Eg: Latimeria (Evolutionary Significance) Order 2 Dipnoi Eg: Lepidosiren Sub class: - Actinopterygii Super order 1. Chondrostei Eg: Acipencer Super order 2. Holostei Eg: Amia Super order 3. Teleostei Eg: Sardine	4	1,2
	2.4	General topics  1. Accessory respiratory organs in fishes.  2. Parental care in fishes.  3. Scales in fishes.  4. Migration in fishes	6	3

3		Super class: Tetrapoda	19	
	3.1	General characters	1	2
	3.2	Class Amphibia – General characters, Classification up to Orders. Mention the extinct orders. Order I Anura Eg: <i>Hyla</i> Order II Urodela Eg: <i>Ambystoma</i> (mention axolotl larva and Paedomorphosis /neoteny) Order III Apoda Eg: <i>Ichthyophis</i> . Mention Nasikabatrachus sahyadransis	3	1,2
	3.3	Class Amphibia - <b>Type Frog</b> ( <i>Euphlyctis hexadactylus</i>	10	4
	3.4	Class Reptilia - General characters, Classification up to Orders Sub class I: Anapsida Order Chelonia Eg: Chelone Sub class II: Parapsida Eg: Ichthyosaurus Sub class III: Diapsida Order I Rhynchocephalia Eg: Sphenodon Order II Squamata Eg: Chamaeleon Order III. Crocodilia Eg: Crocodylus Sub class IV: Synapsida Eg: Cynognathus	2	1,2
	3.5	<ol> <li>General topics</li> <li>Identification of venomous and non- venomous snakes</li> <li>Common venomous and non- venomous snakes of Kerala</li> </ol>	3	4
4		3. Biting mechanism of snakes  Practicals	30	
-	1	Scientific Drawing Make scientific drawing of 3 locally available vertebrate specimens belonging to different Classes	3	
	2	Dissections Frog: Photographs/diagrams/one dissected & preserved specimen each/models /virtual Dissections may be used for study 1. Frog Viscera 2. Frog Digestive System 3. Frog Arterial System 4. Frog 9 th & 1st Spinal nerve 5. Frog Sciatic Plexus 6. Frog Brain	6	5
	3	Mounting of placoid scales; study of cycloid and ctenoid scales	4	
	4	Osteology Frog vertebrae - typical, atlas, 8th and 9th Pectoral and pelvic girdles of Frog Turtle/Tortoise - plastron and carapace	4	

	5	Study of sections.  Amphioxus T. S. through pharynx/T.S. through intestine	1	
	6	Identification: A,General identification; Identify, classify and describe the following animals by their scientific names. Protochordata-1, Pisces-5, Amphibia-5, Reptilia-5	4	
		B. Taxonomic identification with key: i) Identification of fishes up to the level of order (any 4 different orders).	4	
		<ul> <li>ii) Identification of snakes up to family (any 2 venomous and 2 nonvenomous snakes).</li> <li>C. Identification of different types of caudal fins</li> </ul>	1	
	7	Group activity- Report presentation of homestead /campus biodiversity of Amphibia and Reptilia/ fish diversity of the locality	3	
5		Teacher Specific Module		

Teaching and	Classroom Procedure (Mode of transaction)
Learning	Lecture, Videos, PPT, Field trips, Zoo Visit, Fish landing center
Approach	visit
	MODE OF ASSESSMENT
	A. Continuous Comprehensive Assessment (CCA)
	Theory Total=25 marks
	Quiz, Test Papers, seminar
	Practical Total =15 marks
Assessment	Lab performance, record, submission of group activity
Types	B. End Semester Examination
	Theory Total = 50 marks, Duration 1.5 hrs
	Short Essays 5 out of 7 x4=20 marks
	Short questions 10 out of 12 x2 =20 marks
	Fill in the blanks 10 x 1=10 marks
	Practical Total = 35 marks, Duration - 2 hrs
	Record 10 marks, Examination 25 marks:
	Dissection – 15 marks
	Mounting/scientific drawing/section – 5 marks
	Spotter identification/ osteology/taxonomic identification –
	5 marks

### **REFERENCES**

1. Antony (2000). Chordate Diversity of Kerala (Third Ed.) Zoological Society of Kerala, Kottayam.

- 2. Deoras, PJ. (1981). Snakes of India (National Books Trust of India).
- 3. Dhami, P.S. and Dhami, J.K. (1988). Chordate Zoology. R. Chand & Co; New Delhi.
- 4. Ekambaranatha Ayyar, M. (1982). A Manual of Zoology. Vol II S. Viswanathan Pvt. Ltd; Madras.
- 5. Jordan, E.L. and Verma P.S. (2002). Chordate Zoology and Animal Physiology.S. Chand & Comp. Ltd. New Delhi.
- 6. Kotpal, R.L. (2000). Modern Text Book of Zoology, Vertebrates, Rastogi Publications, Meerut.
- 7. Majupuria, T.C. (1985). Introduction to Chordates. Pradeep Pub. Jalandhar.
- 8. Mayer, E. (1980). Principles of Systematic Zoology (Tata McGraw Hill Publishing Co., New Delhi).
- 9. Newman, H.H., (1939). Phylum Chordata, (Macmillian Pub. Co, New York).
- 10. Parker, TJ; and Haswell, W.A. (2004). Text Book of Zoology, Vol II (Chordata), A.Z.T, B.S.
- 11. Prasad, S.N. (1976). A Text Book of Vertebrate Zoology (Kitab Mahal, Allahabad).
- 12. Prema A.K., Suja Lukose, Antonia Roseline K.J., Gladys Francis, Vincent Terrence Rebello, Priya Lakshmi G., Meera Jan Abraham, Shirley Thomas, Sampath Kumar S., Mini K.D., Simi Joseph P. and Sherin
- 13. Storer, T.I; Usinger, R.L. Stebbins, R.C.; and Nybakken, J.W (1975). General Zoology, 5th ed. TMH, New Delhi.
- 14. Whitaker, R. (2006). Common Indian Snakes A Field Guide Macmillan and Co. of India Ltd. Young, J.Z. (1957). Life of Mammals (Oxford University Press).
- 15. Yapp, WB. (1963). Manual of Elementary Zoology, 14th ed. Oxford University Press, London.
- 16. Young J.Z. (2004). The life of Vertebrates, ((3 rdEd.) Oxford University Press, India Ed.

### SUGGESTED READINGS

- 1. Alexander, R.M. (1975), The Chordates, Cambridge University Press
- 2. Barrington, E.J.W. (1965), The Biology of Hemichordata and Protochordata. Edinburgh: Oliver and Boyd
- 3. Liem, K F., Bemis, W.E., Walker, W.F., & Ernde, L. (2001), Functional Anatomy of the Vertebrates: An Evolutionary Perspective, Brooks Cole
- 4. Marshall, A.J. (1995), Textbook of zoology: Vertebrates, The McMillan Press Ltd.
- 5. Nigam, H.C. and Sobti (2000), Functional Organization of Chordates, Shoban Lal Nagin Chand and Co., New Delhi.
- 6. Pough H. (2009) Vertebrate life, (8 th Ed.), Pearson International



Programme	BSc (Hono	BSc (Honours) ZOOLOGY				
Course Name	BIOLOGI	BIOLOGICAL CHEMISTRY				
Type of Course	DSC A	DSC A				
<b>Course Code</b>	MG4DSCZGY201					
Course Level	200	200				
Course Summary	This course provides a comprehensive exploration of bioenergetics, enzymology, biomolecules and metabolism. Students will have a deep understanding of the chemical foundations of life.					
Semester	IV		Credits	121	4	Total
Course Details	Learning	Lecture	Tutorial	Practical	Others	Hours
	Approach	3	VON	1		75
Pre-requisites if any			1110			

# COURSE OUTCOMES (CO)

CO No.	Expected Course Outcome	Learning Domains *	PO No	
1	Explain how energy is released into high-energy compounds capable of driving biochemical reactions.	U	1	
2	Describe the role of enzymes in catalyzing reactions.	U	2	
3	Illustrate the structure and function of the chemical building blocks of life -carbohydrates, proteins, lipids, and nucleic acids	U	2	
4	Explain the primary metabolic pathways that power cells and metabolic disorders.	U	2,3	
5	Prepare standard solutions and test the presence or absence of biomolecules in various samples.	A, S	1,2	
*Remember (K), Understand (U), Apply (A), Analyse (An), Evaluate (E), Create (C), Skill (S), Interest (I) and Appreciation (Ap)				

### **COURSE CONTENT**

## **Content for Classroom transaction (Units)**

Module	Units	Course description (Theory)	Hrs	CO No.
1		Biomolecules	17	
	1.1	Carbohydrates: Biological function. Classification-Monosaccharides- Fischer's and Haworth's structure of Glucose, Fructose, Galactose, Mannose. Oligosaccharides – Maltose, Lactose and Sucrose. Polysaccharides- Glycogen, Chitin, Hyaluronic acid. Enantiomers, Anomers, and Epimers.	5	3
	1.2	Proteins: Biological function. Amino acids- Basic structure. Zwitterions. Isoelectric point. Essential and non-essential amino acids. Ketogenic and Glucogenic amino acids (examples). Levels of organization of proteins - primary (Insulin), secondary (Collagen), tertiary (Myoglobin) and quaternary structure (Haemoglobin). Mention Ramachandran plot. Chaperons.	4	3
	1.3	Lipids: Biological function. Basic structure-Triglycerides. Fats, oils and waxes. Saturated and unsaturated fatty acids, Cis and trans fatty acids. Reactions- Saponification, Rancidity. Generation of free radicals and role of antioxidants. Cholesterol and its importance. Physiological functions of Sphingolipids and Phospholipids.	5	3
	1.4	<b>Nucleic acids:</b> Biological function. Basic structure-Purines and Pyrimidines, Nucleosides and nucleotides. RNA (m-RNA, t-RNA, r-RNA) and DNA (A, B and Z model).	3	3
2		Enzymology	9	
	2.1	Enzyme Chemistry Chemical nature of enzymes. Holoenzyme, Apoenzyme, Non-proteinaceous enzymes: ribozymes, DNA enzymes, Abzymes. Coenzyme, Cofactor. Classification (I.U.B. system).	2	2
	2.2	Enzyme Kinetics  Mode of action of enzymes- lowering of Activation energy, Michaelis-Menten Curve. Km and its significance. Factors affecting enzyme-catalyzed reaction.	4	2

				T
	2.3	Enzyme Inhibition Reversible inhibition (Mention competitive, uncompetitive and noncompetitive) (eg: methanol inhibition of ADH), irreversible inhibition (eg: Iodoacetate inhibition of SDH), and feedback enzyme inhibition (eg: citrate inhibition of glycolysis). Isoenzymes (eg: LDH) and Allosteric enzymes (eg: PFK-1).	3	2
3.		<b>Bioenergetics</b> & <b>Metabolism</b> (structural details not expected)	19	
	3.1	Free energy changes, coupled reactions, redox reactions. High energy compounds.	2	1
	3.2	Overview of Metabolic pathways- Anabolic and Catabolic pathways  Carbohydrate - Cellular respiration – Glycolysis - aerobic and anaerobic (alcohol and lactic acid fermentation), Krebs cycle, Oxidative phosphorylation. Glycogen metabolism-Glycogenesis, Glycogenolysis. Gluconeogenesis, HMP shunt	7	4
	3.3	Amino acid - Transamination, Deamination, Urea cycle	2	4
	3.4	<b>Lipid</b> - Fatty acid activation, Carnitine Shuttle, and Beta Oxidation of fatty acids.	5	4
	3.5	Metabolic disorders- Diabetes, Keto acidosis, Lactose intolerance, Hyperlipidemia, Atherosclerosis.	3	4
4		Practicals MGU - UGP	30	
		Calculation of Molarity and normality of solutions. Preparation of standard solutions.	6	5
		Study of the structure of Carbohydrates – Glucose and Fructose using Ball and stick model	2	3
		Study of the structure of Nucleic acids- DNA, RNA and Protein using software tools	6	3
		Qualitative analysis of Carbohydrates, Proteins and lipids	6	5
		Qualitative analysis of Urease	4	5
		Saponification test	6	5
5		Teacher Specific Module		

Teaching	Classroom Procedure (Mode of transaction)
and	Lectures and presentations
Learning	Case studies, Visual aids- charts, animations etc.
Approach	Interactive lectures, group discussions, Laboratory simulations,
	hands-on activities, Technology Integrating Laboratory Sessions
	MODE OF ASSESSMENT
	A. Continuous Comprehensive Assessment (CCA)
	Theory Total =25 marks
	Quiz, Test Papers, seminar
	Practical Total = 15 marks
	Lab performance, record, Test paper
Assessment	B. End Semester Examination
Types	Theory Total = 50 marks, Duration 1.5 hrs
<b>71</b>	Short Essays 5 out of 7 x4=20 marks
	Short questions 10 out of 12 x2 =20 marks
	Fill in the blanks $10x1 = 10$ marks
	Practical Total = 35 Marks, Duration - 2 hrs
	Record 10 marks, Examination 25 marks:
	Qualitative analysis- Carbohydrates, Proteins &lipids- 15 marks;
	Qualitative analysis urease – 4 marks
	Spotter identification – 6 marks

#### REFERENCES

1. Berg, J. M., & Tymoczko, J. L. (2018). Stryer biochemie (Vol. 8). Heidelberg: Springer Spektrum.

*विद्या अ*मृतम्

- 2. Chatterjee, M. N., & Shinde, R. (2000). Textbook of medical biochemistry. Metabolism of Carbohydrates. Jaypee Brothers Medical Publishers, New Delhi, India, 421.
- 3. Ferrier, D. R. (2014). Lippincott's illustrated reviews.
- 4. Nelson, D. L., & Cox, M. M. Lehninger Principles of Biochemistry 6th Edition (2013).
- 5. Reed, R., Weyers, J., & Jones, A. (2016). Practical Skills in Biomolecular Science 5th Edn. Pearson Education Limited.
- 6. Rodwell, V. W., Bender, D., & Botham, K. M. (2018). Harper's illustrated biochemistry. McGraw-Hill.
- 7. Vasudevan, D. M., Sreekumari, S., & Vaidyanathan, K. (2019). Textbook of biochemistry for medical students. Jaypee brothers Medical publishers.
- 8. Voet, D., Voet, J. G., & Pratt, C. W. (2018). Voet's Principles of Biochemistry. John Wiley & Sons.

9. Wilson, K., Hofmann, A., Walker, J. M., & Clokie, S. (Eds.). (2018). Wilson and Walker's BPrinciples and Techniques of Biochemistry and Molecular biology. Cambridge university press.

### SUGGESTED READINGS

- 1. https://openstax.org/books/concepts-biology/pages/2-3-biological-molecules
- 2. https://en.wikibooks.org/wiki/Biochemistry
- 3. https://biochem.oregonstate.edu/undergraduate/educational-resources
- 4. https://wou.edu/chemistry/courses/online-chemistry-textbooks/ch450-and-ch451-biochemistry-defining-life-at-the-molecular-level/ch450-biochemistry-i-student-and-teacher-resources/
- 5. https://www.abpischools.org.uk/topics/chemistry-of-life/the-importance-of-chemistry-in-biology/
- 6. https://home.csulb.edu/~cohlberg/songbook.html



MGU - UGP Syllabus Index



Programme	BSc (Hono	BSc (Honours) ZOOLOGY				
Course Name	GENERAL	GENERAL TOXICOLOGY				
<b>Type of Course</b>	DSE					
<b>Course Code</b>	MG4DSEZ	MG4DSEZGY200				
<b>Course Level</b>	200					
Course Summary	toxicology, living orga concepts of routes of	Provides an overview of the principles and practices of toxicology, focusing on the adverse effects of chemicals on living organisms. Students will explore the fundamental concepts of toxicology, including the mechanisms of toxicity, routes of exposure, dose-response relationships, risk assessment, and regulatory aspects.				
Semester	IV	4	Credi	ts	4	Total
Course	Learning	Lecture	Tutorial	Practical	Others	Hours
Details	Approach	4	71			60
Pre-requisites, if any	1190	या अ	गृतमक	34	<i>&gt;</i>	

# COURSE OUTCOMES (CO) GU - UGP

CO No.	Expected Course Outcome	Learning Domains*	PO No
1.	Distinguish different toxicants, their impacts on human health and environment and the principles of toxicity evaluation	E	1,2,6, 8, 10
2	Describe the toxicants of biological origin and various food additives & their impacts.	U	1,2,10
3	Analyze the toxicity of various products used in day today life.	A	1,2,6
4	Identify the branches of Applied Toxicology	U	1,2,10
5	Identify the occupational hazards, occupational diseases and their control measures	U	1,2,6, 10
			~

\*Remember (K), Understand (U), Apply (A), Analyze (An), Evaluate (E), Create (C), Skill (S), Interest (I) and Appreciation (Ap)

## **COURSE CONTENT**

# **Content for Classroom transaction (Units)**

Module	Units	Course description	Hrs	CO No.
1		Basic Concept of Toxicology	18	
	1.1	Introduction of toxicology, history of toxicology, definition of toxicology, definition of poison, definition of toxicity and classification of toxicants-occurrence/source. Mode of action of toxic agents.	9	1
	1.2	Evaluation of toxicity Principles, Acute, sub-acute and chronic assays LD50, LC50, NOEL. Maintenance and general handling of animals for toxicological laboratory.	3	1
	1.3	Toxicants of biological origin:- aflatoxin, botulinum toxin	3	2
	1.4	Food additives	3	2
2		Xenobiotics	17	
	2.1	Introduction, Important of xenobiotics concerned to Human health, absorption of xenobiotics, distribution of xenobiotics, accumulation of xenobiotics, elimination, biotransformation and excretion.	3	3
	2.2	Adverse effects of xenobiotics through Biological Magnification and Biotransformation, mechanism of Xenobiotic Translocation, Membrane permeability and mechanism of chemical transfer	8	3
	2.3	Pesticides and Heavy Metal Toxicity  Pesticides and their toxicological effects. Classification of Pesticides, Insecticides, Mode of action of Insecticide. Heavy Metal Toxicity: Introduction, dispersion, general principal of metal toxicity, sources, toxic metals and their toxicity. Arsenic, Aluminium, Cadmium (ItaiItai disaster), Chromium Lead, Mercury, Manganese, Zinc and Nickel	6	2,3
3		Applied Toxicology	13	
	3.1	<b>Cosmetic toxicology</b> - Toxicity of shampoos, conditioners, bleachers, dyes, allergic and respiratory disorders.	2	4
	3.2	Wildlife toxicology- Susceptibility of wildlife to chemicals, Acute ecological hazards, Toxicology of chemicals in birds and mammals, Integrated approach to wildlife toxicology	3	4
	3.3	<b>Medical toxicology</b> - acute drug poisoning, adverse drug effects, drug abuse, chemicals and hazardous materials	2	4

	3.4	Toxicology of chemical warfare agents- Chemical weapons, classification of chemical warfare agents, mustard gas, lewisite, nerve agents, hydrogen cyanide, management of chemical warfare agents	4	1,4
	3.5	Veterinary toxicology- Common toxicity in dogs, cats, horses and poultry, by herbicides, house hold chemicals, heavy metals, mycotoxins, blue green algae and toxic plants.	2	1
4		Occupational toxicology	12	
	4.1	Occupational hazards- Physical hazards, Chemical hazards, Biological hazards, Mechanical hazards, Psychosocial hazards	4	5
	4.2	Occupational diseases- Pneumoconiosis, silicosis, asbestosis, anthracosis, byssinosis, bagassosis, Farmers' lung Occupational Cancer- Skin cancer, Lung cancer, Bladder cancer, Leukaemia	4	
	4.3	Prevention of occupational diseases- Medical measures, Engineering measures, Legislative measures, Occupational health in India	4	
5		Teacher Specific Module		

Teaching and Learning Approach	Classroom Procedure (Mode of transaction) Lecture, Report on activities, Videos, Group discussions and presentation
	MODE OF ASSESSMENT  A. Continuous Comprehensive Assessment (CCA)  Theory Total =30 marks  Quiz, Test Papers, seminar, report submission of activity
Assessment Types	B. End Semester Examination Theory Total = 70 marks, Duration 2 hrs Short Essays 8 out of 10 x 4=32 marks Short questions 14 out of 16 x2 =28 marks Fill in the blanks 10 x1 =10 marks

### **REFERENCES**

- 1. Bryan Ballantyne, Timothy C. Marrs, Tore L. M. Syversen 2009, General and applied toxicology Wiley-Blackwell, Oxford
- 2. Clinical and Experimental Toxicology of organophosphates and carmabates: Bryan Ballantyne and C. Marrs.
- 3. Duffs, J. and Worth, H. (2006) Fundamental Toxicology, RSC Publication
- 4. Klaassen, C. the basic science of poisons Mcraw-Hill.
- 5. Pandey Kamleshwar, Sukla J.P. and Trivedi S.P. (2005); Fundamentals of Toxicology, New Central Book Agency (P) Ltd.. Kolkata, India.
- 6. Williams, P.L.; James, R. C. Roberts, S.M. (2003) Principles of Toxicology: Environmental and Industrial Applications, John Wiley & Sons, Inc.



Programme	BSc (Hono	ours) ZOOI	LOGY				
Course Name	HEALTH	HEALTH, NUTRITION AND WELLNESS.					
Type of Course	DSE						
<b>Course Code</b>	MG4DSE	ZGY201	DW.				
Course Level	200	A GIA					
Course Summary	This course explores the fundamental principles of nutrition, emphasizing the role of a balanced diet in promoting health and wellness. Topics include macronutrients, micronutrients, dietary guidelines, and their impact on various aspects of physical and mental well-being. Additionally, the course delves into lifestyle factors, such as exercise and stress management, contributing to overall health.						
Semester	IV	TON	Credits		4	- Total	
Course Details	Learning Approach	Lecture	Tutorial	Practical	Others	Hours	
Pre- requisites,	190	<i>1211</i> 4 31	गृतसः	19 AV		60	
if any					i.		

# COURSE OUTCOMES (CO)MGU - UGP

CO No.	Expected Course Outcome	Learning Domains *	PO No		
1	Explain the fundamental concepts of nutrition and their role in maintaining health and well-being.	U	1,6		
2	Employ healthy dietary practices to prevent disease.	A, S	2,6		
3	Describe healthy lifestyle choices.	A	1,10		
4	Explain how exercise, diet, and nutrition affect health.	A	1,3		
5	Create dietary plans for different age groups.	C, S	1,2,6		
*Remember (K), Understand (U), Apply (A), Analyze (An), Evaluate (E), Create (C), Skill (S), Interest (I) and Appreciation (Ap)					

# **COURSE CONTENT Content for Classroom transaction (Units)**

Module	Units	Course description	Hrs	CO No.
1		Introduction to Nutrition and Health	15	
	1.1	Overview of nutrition. Basic nutrients, Macronutrients, sources and functions (Carbohydrates, Proteins & Fats), Micronutrients (vitamins, minerals-Ca, Fe, I, Na & K) their functions and sources. vitamin toxicity (brief account only).  ACTIVITY - Observe and interpret the nutritional information on the labels of food packets /tin, Assignment on Common myths and facts related to nutrition.	9	1
	1.2	Dietary antioxidants. Importance of dietary fibers and water in the diet. Balanced diet and its importance. Basal Metabolic Rate and BMI.	3	1,3,5
	1.3	Common nutrition-related diseases and their prevention. (Obesity, Protein Energy Malnutrition-Kwashiorkor and Marasmus, Vitamin deficiency disorders etc.)	3	2
2		Health and well being	15	
	2.1	Health- concept and dimensions. Benefits of regular physical activity.	2	4
	2.2	Stress management and relaxation techniques. Importance of quality sleep for mental and emotional health, sleep deprivation. Sleep hygiene practices for improved sleep quality	3	3
	2.3	Types of exercises and their benefits – Aerobic and anerobic. Brief account on yoga and its health benefits  ACTIVITY - Short videos - Practice 3 yoga asanas or zumba or any other physical activity	10	4
3		Nutritional needs during different Life stages and Healthy dietary practices	16	
	3.1	Nutritional needs during different Life stages  Nutrition for different stages – Childhood, adolescence and adulthood.	4	5
	3.2	Special nutritional requirements during Pregnancy each trimester and lactation, The importance of breastfeeding. Composition and benefits of breast milk.	4	5

	3.3	Healthy dietary practices The role of nutrition in prevention and management of cardiac problems. The role of nutrition in prevention and management of diabetes Dietary strategies for addressing obesity Dietary management of hypertension and lactose intolerance	4	2
	3.4	Overview of different dietary practices: Gluten- free, Vegan and Keto diet	2	2
	3.5	Food adulteration: Impact on health, addressing concerns. Fast food culture and health implications)	2	2
4		Geriatric Nutrition	14	
		Overview of ageing (changes in metabolism,		
	4.1	digestion, and absorption in aged people) and the changes in nutritional requirements. The impact of common chronic conditions (eg., Diabetes, Hypertension) on dietary requirements	6	5
	4.1	digestion, and absorption in aged people) and the changes in nutritional requirements. The impact of common chronic conditions (eg., Diabetes,	8	5

Teaching and Learning Approach	Classroom Procedure (Mode of transaction) Lecture, Report on activities, Videos Group discussions and presentation
Assessment Types	MODE OF ASSESSMENT A. Continuous Comprehensive Assessment (CCA) Theory Total =30marks Quiz, Test Papers, seminar, report submission of activity  B. End Semester Examination Theory Total = 70 marks, Duration 2 hrs Short Essays 8 out of 10 x 4=32 marks Short questions 14 out of 16 x 2 =28 marks Fill in the blanks 10 x1 =10 marks

### **REFERENCES**

- 1. Forshaw, M. (2003). Advanced psychology: Health psychology. London: Hodder and Stoughton.
- 2. Greenberg, Jerol S and Dintiman George B (1997) Wellness Creating a life of Health and Fitness , London Allyn and Bacon Inc.

- 3. Gupta P and Thakhar R, (2003): Nutritional Disorder and Community Health, Pointer Publishers, Jaipur.
- 4. Hick, J.W. (2005). Fifty signs of Mental Health. A Guide to understanding mental health. Yale University Press.
- 5. Mudambi, SR and Rajagopal, MV. (2007) Fundamentals of Foods, Nutrition and Diet Therapy; Fifth Ed; New Age International Publishers
- 6. Raheena Begum(1989) A Test Book of Foods, Nutrition and Dietetics, Sterling Publishers, New Delhi.
- 7. Shills, M.E, Oslon, J.A, Shike, M and Ross, A.C. (1999): Modern Nutrition in Health and Disease, 9th Edition.
- 8. Shubhangini A. Joshi,(1992)' "Nutrition and Dietetics" Tata Mc Grow-Hill publishing Company Ltd, New Delhi.
- 9. Snyder, C.R., &Lopez, S.J.(2007). Positive psychology: The scientific and practical explorations of human strengths. Thousand Oaks, CA: Sage.
- 10. Srilakshmi. B.; (2021) "Nutrition Science", VII Edn., New Age International (P) Ltd., Publishers, Chennai
- 11. Swaminathan J (1995): "Food & Nutrition", The Bangalore Printing & publishing co ltd., Vol I, Second Edition, Bangalore.
- 12. Swaminathan M (1986) Handbook of Foods and Nutrition; Fifth Ed, The Bangalore Printing and Publishing.
- 13. Tom Sanders and Peter Emery. (2004) Molecular basis of human nutrition: Taylor & Francis Publishers Ane Book
- 14. Williams S.R. (1993): Nutrition and Diet Therapy, 7th Ed. Times Mirror / Mosby College Publishing, St. Louis.
- 15. Williams, R.(2002): Medications and older adults .FDA Consumer magazine.

# SUGGESTED READINGS

- 1. Carr, A. (2004). Positive Psychology: The science of happiness and human strength. UK: Routledge.
- National Institute of Nutrition, (2005): Dietary Guidelines for Indians A Manual, Hyderabad
- 3. Neiman N. Catherine, (1990), "Nutrition", Wm.C. Brown Publishers. USA.
- 4. Passmone R.and Eastwood M.A,(1986), "Human Nutrition and Dietetics", English language book Society/Churchill Livingstone, Eigth edition, Hong Kong.
- 5. Whitney, E.N. and Rolfes, S.R. (2005): Understanding Nutrition, 10th edition ,Thomson/Wadsworth Publishing company, Belmount. CA
- 6. Wilson, K.J.W and Waugh, A. (1996): Ross and Wilson, Anatomy and Physiology in Health and Illness, 8th Edition, Churchill Livingstone.



Programme	BSc (Hono	BSc (Honours) ZOOLOGY					
Course Name	FUNCTIONAL ZOOLOGY						
<b>Type of Course</b>	se DSC B						
<b>Course Code</b>	MG4DSCZ	ZGY202	D				
Course Level	200	200					
Course Summary	To impart immunolog	A CONTRACTOR OF THE PARTY OF TH	vledge in p	hysiology,	endocrinol	ogy and	
Semester	IV		Credits		4	Total	
Course Details	Learning	Lecture	Tutorial	Practical	Others	Hours	
Course Details	Approach	3		/5//		75	
Pre-requisite, if any							

## **COURSE OUTCOMES (CO)**

CO No.	Expected Course Outcome	Learning Domain*	PO No			
1	Explain the physiology of nutrition, respiration, circulation, excretion, and disorders.	A	1,2,3, 10			
2	Describe Muscle and Neuro physiology and neural disorders.	A	1,2,3, 10			
3	Explain Endocrine system and Hormonal disorders	U	1,2,3, 10			
4	Distinguish types of immunity, lymphoid organs, antigen-antibody reactions, auto-immune diseases, immunodeficiency diseases, hypersensitivity, and vaccines.	An	1,2,3, 10			
5	Test human blood groups, leukocytes, tonicity, lymphoid organs, estimate haemoglobin, monitor blood pressure, heart rate, and opercular movement in fish.	An, S	1,2, 3, 10			
4 D		1 ( (5)	<u> </u>			

\*Remember (R), Understand (U), Apply (A), Analyse (An), Evaluate (E), Create (C), Skill (S), Interest (I) and Appreciation (Ap)

### **COURSE CONTENT**

## **Content for Classroom transaction (Units)**

Module	Units	Course description	Hrs	CO No.	
1		Physiology	16		
	1.1	Nutrition: Introduction & Types, Nutritional requirements, nutritional disorders	1	1	
	1.2	Respiration: Transport of respiratory gases, Respiratory disturbances- Hypoxia, Hypercapnia, Physiological effect of smoking, carbon monoxide poisoning	3	1	
	Circulation: Composition and function of blood, 1.3 Mechanism of blood clotting, ECG, Blood pressure, Arteriosclerosis, Haemophilia				
	1.4	Excretion: Structure of nephron, Urine formation and concentration, Kidney stone, dialysis	3	1	
	Neuro physiology: Structure of neuron, Nerve impulse production and propagation, synapse and synaptic transmission, Neurotransmitters, EEG, Neural disorder: Parkinson's & Alzheimer's diseases				
	1.6	Muscle Physiology: Types of muscles, Structure of striated muscle, Mechanism of muscle contraction, Cori cycle, Muscle fatigue, Oxygen debt, Rigor mortis	3	2	
2		Endocrinology	15		
	2.1	Endocrinology: Introduction to Endocrine system, Mechanism of hormone action, Endocrine glands, Hormonal disorders (brief account only).	15	3	
3.		Immunology	14		
	3.1	Introduction to immunology, types of immunity (innate & acquired immunity, Humoral & Cell mediated)	2	4	
	3.2	Structure of immunoglobulins, Classes of immunoglobulins, Types of antigen.	3	4	
	3.3	Lymphoid organs, T cells, B cells and other cells of immune system.	2	4	
	3.4	Antigen-Antibody reactions (Precipitation test, agglutination test, WIDAL, VDRL, ELISA), monoclonal antibodies	3	4	
	3.5	Auto immune diseases (Rheumatoid arthritis), Immune deficiency diseases (AIDS), Hypersensitivity	2	4	
	3.6	Vaccines (BCG, DPT, Polio, recombinant vaccines, DNA & mRNA vaccine)	2	4	
4		Practicals	30		

	1	Preparation of blood smear and identification of leukocytes	8	5
	2	Identification of human blood groups	3	5
	3	Study of lymphoid organs	3	5
	4	Demonstration of effect of tonicity on RBC	3	5
	5	Estimation of haemoglobin (Demonstration)	5	5
	6	Effect of temperature on opercular movement of fish	4	5
	7	Instruments-(Principle and Use)-Sphygmomanometer, Stethoscope (Students are expected to learn how to monitor blood pressure and heart rate)	4	5
5		Teacher Specific Module		

Teaching and Learning Approach	Classroom Procedure (Mode of transaction) Tutorial, Videos
Assessment Types	MODE OF ASSESSMENT  A. Continuous Comprehensive Assessment (CCA):  Theory Total = 25 Marks    Quiz, Test Papers, seminar  Practical Total = 15 Marks    Lab performance, record, Other assignments  B. End Semester Examination  Theory Total = 50 Marks; Duration 1.5 hrs    Short Essays 5 out of 7 x4=20 Marks;    Short questions 10 out of 12 x2 = 20 Marks    Fill in the blanks 10 x1 = 10 Marks
	Practical Total = 35 Marks, Duration - 2 hrs Record - 10 Marks, Examination - 25 Marks:  Spotter Identification:  1. Identification – lymphoid organs, instruments -6 marks 2. Practicals 2/4/5/6 -4 marks 3. Blood smear preparation and identification of leucocytes -15 marks

### **REFERENCES**

- 1. Adelman, D. C., Casale, T. B., & Corren, J. (Eds.). (2002). Manual of allergy and immunology. Lippincott Williams & Wilkins..
- 2. Alberts, B. (2017). Molecular biology of the cell. Garland science
- 3. Ananthanarayan, R., & Jayaram Paniker, C. K. (2020). Textbook of Microbiology. Orient Longman Private Ltd.

- 4. Delves, P. J., et al. (2017). Roitt's Essential Immunology. John Wiley & Sons.
- 5. Doan, T., Melvold, R., & Waltenbaugh, C. (2005). Concise medical immunology. Lippincott Williams & Wilkins.
- 6. Janeway, Charles, et al. (2001) Immunobiology: the immune system in health and disease. Vol. 2. New York: Garland Pub., 2001.
- 7. Khonsary, S. A. (2017). "Guyton and Hall: Textbook of Medical Physiology." Surgical Neurology International, 8.
- 8. Kleine, B., & Rossmanith, W. G. (2016). Hormones and the Endocrine System. Cham: Springer International Publishing.
- 9. Larsen, P. R., et al. (2003). Williams Textbook of Endocrinology. Philadelphia: Saunders.
- 10. Loukas, M., et al. (2019). Gray's Clinical Photographic Dissector of the Human Body (2nd ed.). Elsevier Health Sciences.
- 11. Murphy, K., & Weaver, C. (2016). Janeway's immunobiology. Garland science.
- 12. Owen, J. A., Punt, J., & Stranford, S. A. (2013). Kuby Immunology (7th ed.). W.H. Freeman.
- 13. Parslow, T. G., Stites, D. P., Terr, A. I., & Imboden, J. B. (2001). Medical immunology. McGraw-Hill.
- 14. Paul, W. E. (2012). Fundamental immunology. Lippincott Williams & Wilkins.
- 15. Pommerville, J. C. (2012). Alcamo's Fundamentals of Microbiology: Body Systems. Jones & Bartlett Publishers.
- 16. Roitt, I. M., Brostoff, J., & Male, D. K. (2001). Immunology (6th ed.). Mosby.
- 17. Sompayrac, L. M. (2022). How the immune system works. John Wiley & Sons.

# MGU - UGP Syllabus Index



Programme	BSc (Hono	BSc (Honours) ZOOLOGY					
<b>Course Name</b>	BIOLOGIC	BIOLOGICAL BASIS OF BEHAVIOUR- IV					
Type of Course	DSC (for the as Minor)	DSC (for those who are opting BEHAVIORAL BIOLOGY as Minor)					
<b>Course Code</b>	MG4DSCZ	ZGY203	DHI				
<b>Course Level</b>	200	200					
Course Summary	Comprehensive exploration of immunology, sexual behavior physiology& biological rhythms. It covers innate & acquired immunity, passive & active immunity, & related topics like immunosuppression & autoimmunity. The course delves into sexual behaviour, addressing sexual development, hormonal control, and the sex response cycle. Focus is also on biological rhythms, covering various types, rhythm disorders, and practices for maintaining a healthy circadian rhythm. The inclusion of psychoneuroimmunology & the genetic/ neurological basis of biological rhythms offers a holistic perspective on the intricate connections within these physiological domains.						
Semester	IV	77 31	Credits	MI 61	4	Total	
Course Details	Learning Approach	Lecture 3	Tutorial	Practical 1	Others	Hours 75	
Pre-requisite, if any	N	<b>IGU</b>	- UGI	P		1	

# COURSE OUTCOMES (CO)

CO No.	Expected Course Outcome	Learning Domain*	PO No
1	Recall the basic principles of immunology, including the concepts of innate and acquired immunity	R	1,2,3, 10
2	Analyze the components and functions of cells and organs in the immune system, and consequences of immunosuppression, immune deficiency, hypersensitivity reactions, and autoimmunity, demonstrating an understanding of their impact on health.	An	1,2,3
3	Understand the hormonal control of sexual behavior, including the roles of androgens, estrogens, and love hormones.	U	1,2, 10

4	Evaluate the physiological aspects of sexual behavior in the context of health and well-being.	Е	1,2, 10
5	Appreciate the concept of the biological clock in humans and its role in regulating biological rhythms.	Ap	1,2, 10
6	Apply the knowledge gained from seminars and webinars to real-world scenarios, showcasing an understanding of how the principles discussed impact health and well-being.	Ap	9

<sup>\*</sup>Remember (R), Understand (U), Apply (A), Analyse (An), Evaluate (E), Create (C), Skill (S), Interest (I) and Appreciation (Ap)

# COURSE CONTENT Content for Classroom transaction (Units)

Module	Units	Course description	Hrs	CO No.
1		An Introduction to Immunology	14	
	1.1	Innate and acquired immunity, passive (natural and artificial) and active immunity (Natural and Artificial). Primary and Secondary Lymphoid organs		1
	1.2	Humoral immunity, cell mediated immunity, Hypersensitivity reactions, Brief account on immunosuppression, Immune deficiency and autoimmunity.	5	2
	1.3	Psychoneuroimmunology, Placebo effect.	2	1
2		Physiology of Sexual behaviour	16	
	2.1	Sexual development- development of sex organs	6	3
	2.2	Hormonal control of Sexual behaviour – brief account on androgens, estrogens and love hormones	8	3
	2.3	The sex response cycle (brief account only)	2	4
3.		Biological rhythms 2	15	
	3.1	Types of biological rhythms, zeitgebers, biological clock in humans, types of biological rhythm Disorders- sleep disorders, jet lag, mood disorders Practices to maintain a healthy circadian rhythm	10	5
	3.2	Genetic and neurological basis of biological rhythms in humans	5	5
4		Practicals	30	
	1	Identification and comment on functions and morphology of white blood cells – (demonstration/observation of permanent slides and comment)		2
	2	Sketch and label - Structure and parts of an Immunoglobulin		2

	3	Identify and comment on different lymphoid organs –	1,2
		based on images	-,-
		Identify and comment on the Hypersensitivity reactions	
	4	(using the model situation) - Erythroblastosis Foetalis	
		(complementmediated Type II), Contact dermatitis	2
		(Delayed type, Type IV),	
		Asthma, Rhinitis (Type I)	
		Identify and comment on the Autoimmune diseases –	
	5	myasthenia gravis, systemic lupus erythematosus	2,6
		(SLE); Rheumatoid arthritis – based on images	
		Identification and comment on the functions of the	
	6	different parts of male and female reproductive organs	4
		– based on images/model	
5		Teacher Specific Module	


	Classroom Procedure (Mode of transaction)			
	Interactive Lectures and Discussions, Group discussions to explore			
Teaching and	evolutionary principles, ethical considerations, and the broader			
Learning and	implications of physiological psychology, Case Studies and Real-			
U	world Examples, Guest Speakers and invited talks, Activities and			
Approach	Seminars, Technology Integration: Utilize multimedia resources,			
	virtual models and interactive platforms to enhance visual			
	understanding of complex physiological processes.			
	MODE OF ASSESSMENT			
	A. Continuous Comprehensive Assessment (CCA):			
	Theory Total = 25 Marks			
	Quiz, Test Papers, Report on Case Studies & Real-world			
	Examples, Report of invited talks, Seminar, Workshop, conference			
	Practical Total = 15 Marks			
	Lab performance, record, Test paper			
	B. End Semester Examination			
	Theory Total = 50 Marks; Duration 1.5 hrs			
	Short Essays 5 out of 7 x4=20 Marks;			
Assessment	Short questions 10 out of 12 x2 =20 Marks			
Types	Fill in the blanks $10 \text{ x}1 = 10 \text{ Marks}$			
	Practical Total = 35 Marks, Duration - 2 hrs			
	Record - 10 Marks, Examination - 25 Marks:			
	1. Identify and comment on function of any two white blood			
	cells - 6 Marks			
	2. Sketch and label of an Immunoglobulin (IgG) - 2 Marks			
	3. Identify & write notes on the lymphoid organ/ the			
	Autoimmune disease - 4 Marks			
	4. Identify and comment on the functions of any three parts of			
	male/female reproductive system - 6 Marks			
	5. Identify and comment on Hypersensitivity reactions using the			
	model situation - 7 Marks			
REFERENCES				

### **REFERENCES**

- 1. Carlson.R.N. (2017). Foundations of Physiological Psychology (6th Ed.). New Delhi, Pearson Education, Inc
- 2. Kenneth.S. Saladin (2011), Anatomy and Physiology (Sixth edition), McGraw-Hill Primis
- 3. Kalat, J.W. (2018). Biological psychology. Cengage
- 4. Kuby J, 2000. Immunology (7thedn.). WH Freeman & Co. New York
- 5. Pinel, J.P. (2007). Biopsychology. India: Dorling Kindersley Pvt. Ltd.

### **SUGGESTED READINGS**

- 1. Gerard J. Tortora (2017). Principles of Anatomy and Physiology (14th Edition), John Wiley & Sons. In
- 2. Guyton, A. Medical Physiology (8th ed.), W. B. Saunders' Co.



MGU-UGP Syllabus Index



Programme						
Course Name	EMERGE	EMERGENCY LIFE SUPPORT AND FIRST AID				
Type of course	SEC	AA	DU			
Course Code	MG4SECZGY200					
Course Level	200					
Course Summary	Equips the learner with life-saving techniques and knowledge about the fundamentals of first aid and safety protocols to respond confidently to emergencies					
Semester	IV		Credits	/5//	3	Total
Course	Learning	Lecture	Tutorial	Practical	Others	Hours
Details	Approach	3		\ <u>/</u>		45
Pre- requisites, if any		WIT.	AYBY			

## **COURSE OUTCOMES (CO)**

of first aid and crisis management.	A,S	1,2,
R ZITULA	A,S	1,2, 5, 6
for fractures, sprains, wounds, and	A,S	1,2, 3, 6
21	A,S	1,2, 3, 6
ic life support care and safety measures.	A,S	1,2, 3, 8
1	I for fractures, sprains, wounds, and treatments for various types of burns, sic life support care and safety measures.	PR A,S  I for fractures, sprains, wounds, and A,S  I treatments for various types of burns, A,S

विद्यया अमृतमश्र

\*Remember (K), Understand (U), Apply (A), Analyse (An), Evaluate (E), Create (C), Skill (S), Interest (I) and Appreciation (Ap)

### **COURSE CONTENT**

## **Content for Classroom transaction (Units)**

Module	Units	Course description Hrs			
1		First Aid Essentials	8		
	1.1	First aid - Definition, Importance of first aid, Rules of first aid, contents of an ideal first aid kit.	4	1	
	1.2	Crisis management  Dealing with an emergency- crisis management and emotional support including effective communication with casualities and bystanders, responses in casualities- AVPU (Alert, Voice, Pain, Unresponsive). Stroke symptom management-FAST(Face, Arms, Speech, Time)	4	1	
2		First aids for frequently encountered emergency situations	20		
	2.1	Initial care for falls, fractures, dislocations, sprains, and strains, including immobilization techniques.	5	3	
	2.2	Different Types of wounds Small cuts and abrasions, Head injury, nosebleed, bleeding gums, bleeding from varicose veins.	4	3	
	2.3	Burns Types, danger of burns, first aid in dry burns and scalds, electrical burns, chemical burns, sunburn, heatstroke.	4	4	
	2.4	Bites, Stings and Poisoning Snake bite, bed bug/ spider/ animal bite, wasp/ bee/ fire-ant/scorpion sting and poisoning- poisoning by swallowing, gases, injections, skin absorption.	5	4	
	2.5	<b>Drowning</b> – Rescue from water, First aid measures- Position(supine) Observe, alert medical service	2	3	
3		<b>Basic Life Support care &amp; Safety Education</b>	17		
	3.1	Cardiopulmonary Resuscitation  Airway, Breathing and Circulation (ABC), Cardiopulmonary Resuscitation (CPR) in adults, children and infants, automated external defibrillators (AED).	4	2	
	3.2	Choking Relief Techniques  Techniques in adults and children, recovery position.	5	5	

	3.3	Safety education: Fundamental principles		
	3.3	Accident prevention, hazard identification, risk assessment, and mitigation strategies, Safety at home and different workplaces like laboratories, construction sites, healthcare facilities, schools. Safety in sports.	4	5
	3.4	Safety management An overview on safety technologies, including sensors, alarms, personal protective equipment (PPE), and software tools for risk assessment and management.		
		<ol> <li>ACTIVITY: (Anyone)</li> <li>Preparation of First aid kit</li> <li>Role play (group) on given hypothetical situations/ Pamphlet preparation on emergency care &amp; distribution in community.</li> <li>Survey on safety management, its assessment and evaluation, if required conduct of awareness sessions in the area of concern in the survey (group)</li> <li>Demonstration class on CPR/ recovery position &amp; reporting         <ul> <li>(Anyone)</li> </ul> </li> </ol>	4	5
4		Teacher Specific Module		

Teaching and Learning Approach	Classroom Procedure (Mode of transaction) Lecturing, Participatory learning, Experiential learning, ICT enabled discussion. Tutorial, Focus group discussions,		
Assessment Types	MODE OF ASSESSMENT  A. Continuous Comprehensive Assessment (CCA)  Theory Total = 25 Marks  Quiz, Test Papers, activity		
	B. End Semester Examination  Theory Total = 50 marks, Duration - 1.5 hrs  Short Essays 5 out of 7 x4=20 marks,  Short questions 10 out of 12 x2 = 20 marks,  Fill in the blanks 10x1 = 10 marks		

### **REFERENCES**

1. Austin, M., Crawford, R. (2016). First Aid Manual: The Authorised Manual of St John Ambulance, St Andrews First Aid and the British Red Cross. United Kingdom: Dorling Kindersley.

- 2. First Aid Manual 11th Edition: Written and Authorised by the UK's Leading First Aid Providers. (2021). United Kingdom: Dorling Kindersley Limited.
- 3. First Aid –medical First Responder, Published by: District Disaster Management Authority, East Khasi hill District, Shillong Meghalaya
- 4. First Responder Manual, GVK Emergency Management and Research Institute, Secunderabad –500014, AP, India (https://www.redcross.org/take-a-class/cpr.)
- 5. Hunt, G. (2018). Health and Safety Pocket Book. United Kingdom: Taylor & Francis.
- 6. Keech, P. (2022). Practical First Aid: What to Do in an Emergency. United Kingdom: Anness Publishing.
- 7. Michael Stachim, Chris Bauer (Ed.) (2014) First Aid Guide Edition. Banarasidass Bhenot Publication
- 8. Park, K (2008) Park's Text Book of Preventive and Social Mediine 18th
- 9. Sharman, A. (2016). From Accidents to Zero: A Practical Guide to Improving Your Workplace Safety Culture. United Kingdom: Taylor & Francis.
- 10. Staywell. (2012). Responding to Emergencies: Comprehensive First Aid/CPR/AED.. United States: American National Red Cross.



MGU - UGP Syllabus Index



## Mahatma Gandhi University Kottayam

Programme								
Course Name	COMPRE	COMPREHENSIVE FITNESS						
Type of Course	VAC							
Course Code	MG4VACZGY200							
Course Level	200							
Course Summary	This course is designed to foster an overall well-being through an integrated approach that combines mental resilience, physical vitality, and the enriching practice of yoga. It explores the interconnected dimensions of health, promoting balance and harmony in both mind and body.							
Semester	IV		Credits		3	Total		
Course Details	Learning Approach	Learning Lecture Tutorial Practical Others Hour						
Pre- requisites, if any	विव	या अ	गृतगर	34	_			

## COURSE OUTCOMES (CO) GU - UGP

CO No.	<b>Expected Course Outcome</b>	Learning Domains*	PO No
1	Explain the factors affecting health and wellness.	U	1,2,3,4,6
2	Describe different types of fitness exercises.	U	1,3,6
3	Describe the effect of exercise on the body's systems.	A	1,2,3
4	Explain the importance of mental health.	A	1,2,3,6, 10
5	Analyze the holistic role of yoga.	An	1,2,3, 4,5
	1 (Y) Y 1 . 1 (Y) 4 1 (4) 4 1 (4)	F 1 . (1	<u> </u>

<sup>\*</sup>Remember (K), Understand (U), Apply (A), Analyse (An), Evaluate (E), Create (C), Skill (S), Interest (I) and Appreciation (Ap)

Module	Units	Course description	Hrs	CO No.
1		Fitness exercises & Physiology	19	
	1.1	Definition. Differentiate health and wellness. Importance of health and wellness education.	4	1
		Five dimensions of health.		
		Local, demographic, societal issues and factors affecting health and wellness.		
		Role of diet, exercise & sleep.		
	1.2	Exercise & health Definition. Health benefits- overview, Recovery, Regeneration	3	3
	1.3	Fitness exercises  Moderate exercises for body fitness, right postures of sitting & standing, stretching, walking, aerobic & flexibility exercises.	6	2
	1.4	Effect of exercise on the body systems  Effect on the blood vascular system, effect on the muscular system, effect on respiration & metabolism, effect on the endocrine system, effect on the skeletal system, body's adaptations.	6	3
2		Mental Health	14	
	2.1	Psychological well being Importance of mental health. Stress, anxiety, and depression. Factors affecting mental health.	6	4
		Mental health promotion activities/sessions.  Counselling, Agencies supporting Mental health		
	2.2	Substance abuse Substance abuse (Synthetic Drugs, tobacco products, Alcohol), de-addiction, counselling and rehabilitation.	8	4
3		Concept of Yoga	12	
	3.1	Yoga and its types Origin. Breathing- Exercise- Meditation Types.	6	5
		Asanas — Differences between Asanas and Physical exercises.		

	3.2	Yogic concept of health, wellness and illness, holistic health and importance in management of diseases & stress and its management.  ACTIVITY: (Any one)  1. Local, demographic, societal issues and factors affecting health and wellness- Focus group discussion & report submission  2. Drug awareness campaigns and its outcome assessment (local level survey & reporting)  3. Group presentation of the different asanas and reporting with geotagged photos of students doing Asanas	6	5
4		Teacher Specific Module		

Teaching and Learning Approach	Classroom Procedure (Mode of transaction) Lecturing, Participatory learning,, ICT Enabled Learning, Experiential Learning
	MODE OF ASSESSMENT A. Continuous Comprehensive Assessment (CCA)  Theory Total =25 Marks  Quiz, Test Papers, Activity
Assessment Types	B. End Semester Examination  Theory Total = 50 marks, Duration - 1.5 hrs.  Short Essays 5 out of 7 x4=20 Marks  Short questions 10 out of 12 x2 =20 Marks  Fill in the blanks 10x1 =10 Marks


#### **REFERENCES**

- 1. Basavaraddi, LY. How to manage Stress through Yoga MDNIY, New Delhi.
- 2. Bhogal, R. S. Yoga and Modern Psychology, Kaivalyadhama, Lonavala
- 3. Coulter, H D. (2001) Anatomy and Hatha Yoga, USA: Body and Breath Ic.
- 4. Curtis, T. (2017). Book 1: Introducing The Body Life Skills Program: 3 Steps to Understanding and Changing Behaviour. (n.p.): Fabic Publishing.
- 5. Gore, (1990), Anatomy and Physiology of Yogac Practices. Lonavata: Kanchan Prakashan.

- 6. Gore, M. M. (2008). Anatomy and Physiology of Yogic Practices. India: New Age Books.
- 7. Greenberg, Jerol S and Dintiman George B (1997) Wellness Creating a life of Health and Fitness, London Allyn and Bacon Inc.
- 8. Key Concepts in Public Health. (2008). United Kingdom: SAGE Publications.
- 9. Kirk Martin (2006) Hatha Yoga Illustrated Champaign: Humenkinetics.
- 10. Monro, R. D., Nagarathna, R., Nagendra, H. R., FordKohne, N. (1991). Yog a for common ailments. United States: Touchstone.
- 11. Robin, M., Nagendra, HR & Ford-Kohne, N. Yoga for Common Ailments Simon & Schuster, UK, 1990
- 12. The AI's Guide to Psychological Well-Being. (2023). (n.p.): Cevdet Acarsoy.
- 13. The Sadhaks. Yoga Therapy, The Yoga Institute, Santacruz, 2002
- 14. Waln Brown (1995) Drugs & the Brain. York, PA: Gladden Press
- 15. Waln Brown, Alcohol Addiction & Alcoholism: Drug Abuse Briefs for Kids & Teens (Drug Addiction & Drug Prevention Book 42) Kindle Edition



MGU - UGP Syllabus Index



mgu - ugp Syllabus Index



## Mahatma Gandhi University Kottayam

Programme	BSc (Hono	BSc (Honours) ZOOLOGY					
Course	ANIMAL	ANIMAL DIVERSITY CHORDATA - II					
Type of Course DSC							
Course Code	MG5DSCZGY300						
Course Level	300	300					
Course Summary	classification	on of Aves	and Mam	mals along	acteristics and with an attentive anatomy		
Semester	V		Credits		4	Total	
Course Details	Learning	Lecture	Tutorial	Practical	Others	Hours	
Course Details	Approach 3 1						
Pre-requisites, if any	12		X			•	

### **COURSE OUTCOMES (CO)**

CO No.	Expected Course Outcome	Learning Domains *	PO No.
1	Describe the classification and general characters of Aves and mammals.	U	1,2
2	Compare different systems of Euphlyctis, Pigeon, and Rabbit.	A	1,2
3	Identify the avian and mammalian fauna and their peculiarities.	U, I	1,2,3
4	Explain flight adaptations in birds, endemic birds of the Western Ghats, and aquatic mammals.	U	2
5	Dissect the pecten and hyoid of a bird.	A, I	2

<sup>\*</sup>Remember (K), Understand (U), Apply (A), Analyse (An), Evaluate (E), Create (C), Skill (S), Interest (I) and Appreciation (Ap)

## **COURSE CONTENT Content for Classroom transaction (Units)**

Module	Units	Course description Theory (45 Hrs)	Hrs	CO.
1		Class Aves	16	
	1.1	General characters - Aves Subclass Archaeornithes Eg.: Archaeopteryx Subclass Neornithes. Super order Paleognathae: eg: Struthio Super order Neognathae: Brahminy Kite	3	1,3
	Type: Pigeon (Columba livia)  External characters, Skeletal System (Skull may be excluded), Respiratory System, Digestive system, Circulatory system, Excretory system, Reproductive system, Nervous system and sense organs			
	1.3	General Topics. Flight adaptations in Birds. Endemic birds of Western Ghats with special reference to Kerala (Nilgiri - Wood Pigeon, Malabar Grey Hornbill, Malabar Barbet, Malabar Parakeet, Malabar Wood shrike, White-bellied Tree pie, Nilgiri Flower pecker, Crimson-backed Sunbird, Broadtailed Grass bird, Flame-throated Bulbul, Greyheaded Bulbul, Rufous Babbler, Wynand Laughing thrush, White-bellied Blue Flycatcher, Nilgiri Flycatcher, Malabar Starling, Black-and-orange Flycatcher, Palani Laughing thrush White-bellied Blue Robin) (brief mention only)	3	4
2		Class Mammalia	15	
	2.1	General characters and Classification of Mammals. (Modified version of McKenna and Bells Classification - Updated in 2005 with contributions from Don E. Wilson and DeeAnn M Reeder)  Subclass Prototheria - Order Tachyglossa. Eg: Echidna Order Platypoda. Eg: Platypus  Subclass Theria. Infra class- Metatheria Eg: Macropus  Infra class - Eutheria  Order Rodentia. Eg: Funambulus Order Chiroptera. Eg: Pteropus Order Soricomorpha Eg: Mole Order Afrosoricida. Eg: Tenrec	5	1,3

	1			
		Order Erinaceomorpha. Eg : Hedgehog		
		Order Primates Eg : Lion tailed Macaque		
		Order Artiodactyla. Eg . Camel		
		Order Perissodactyla Eg. Rhinoceros		
		Order Cetacea. Eg. Delphinus		
		Order Hyracoidea. Eg. Procavia		
		Order Sirenia. Eg .Dugong		
		Order Proboscidea. Eg : Elephas		
		Order Tubulidentata. Eg : Aardvark		
		Order Carnivora. Eg: Panthera tigris		
		Order Lagomorpha. Eg: Rabbit		
		Order Xenarthra. Eg: Armadillo		
		Order Scandentia. Eg: Tree shrews		
		Order Macroscelidea. Eg: Elephant Shrews		
		Order Pholidota. Eg: Pangolin		
		Type: Rabbit		
		External Characters, Integumentary system and		
		Glands, Axial and Appendicular Skeleton (Skull		
	2.2	bones may be avoided), Digestive System (Mention	8	2
		Dentition and Secondary digestion), Respiratory		
		System, Circulatory system, Urinogenital system,		
		Nervous system and sense organs		
		General Topic		
	2.3	Adaptations of aquatic mammals with representative	2	4
		examples from Sirenia and Cetacea		
3		Comparative Anatomy of Selected Vertebrates	14	
		Type Specimens (Euphlyctis, Pigeon and Rabbit -		
		Brief study only)		
		Integumentary System, Locomotor organs, Skeletal		
	3.1	System: Axial Skeleton (skull excluded),	14	2
		Appendicular skeleton, Digestive System,		
		Circulatory System, Respiratory system, Sense		
		organs, Urinogenital system		
4		Practical	30	
	1	Dissection of pecten and hyoid of a bird	6	5
	2	Study of specimens (5 Birds and 5 Mammals)	3	3
			3	3
		Prepare and write in the record, the list of the common names and scientific names of smallest/		
	3	biggest/tallest/ heaviest/ other peculiarities/ animals	1	
	3	of different states /national animal etc. from all	1	3
		classes of animals.		
	_	Study of Skeletal Structures: Bird- Heterocoelous	-	
	4	vertebra, Synsacrum, pygostyle, keel and sternum	8	2

		Mammals: Skull with special reference to dentition (Diastema/Carnassial teeth), vertebrae, pectoral girdle, pelvic girdle		
	5	Study of arterial system of bird and mammal using pictures	6	2
	6	Study of different parts of Heart and Kidney of rabbit from photograph/picture	4	2
		ACTIVITY  1. Digital photo book / Printed Album of local Avian and Mammalian Fauna  2. Prepare a list of common names, Malayalam names and scientific names of mammals of Kerala.  3. Field visit to Zoo/Protected Area (2 fields) and report submission	2	3
5		Teacher Specific Module		

Teaching and	Classroom Procedure (Mode of transaction)
Learning	Verbal Teaching, Video Classes, Documentaries, Seminars,
Approach	Album making,
	MODE OF ASSESSMENT
	A. Continuous Comprehensive Assessment (CCA)
Assessment Types	Theory Total = 25 marks Quiz, Test Paper, seminar
	Practical Total = 15 marks  Lab performance, record, submission of activity report
	B. End Semester Examination Theory Total = 50 marks, Duration 1.5 hrs Short Essays 5 out of 7 x4=20 marks; Short questions 10 out of 12 x2 =20 marks Fill in the blanks 10x1 =10 marks
	Practical Total = 35 marks  Record - 10 marks, Examination - 25 marks:  Minor Dissection - 8 Marks, osteology - 4 marks;  Spotter identification - 4 marks,  Taxonomic identification - 6 marks
	Identify the labelled parts and write notes on -3 marks

#### **REFERENCES**

- 1. Ali, S. (1969). Birds of Kerala. Oxford University Press, KeralaAnil
- 2. Ekambaranatha Iyer (2000), A Manual of Zoology Vol. II .S. Viswanathan & Co.

- 3. Hoar, W. S. (1983). General and comparative physiology. United Kingdom: Prentice-Hall.
- 4. Jhingran (1977), Fish and Fisheries of India, Hindustan Publishing Co.
- 5. Jordan E L and P.S. Verma, (2002), Chordate Zoology, S. Chand and Co. New Delhi
- 6. Joy P.J., George Abraham K., Aloysius M. Sebastian (1998). Animal Diversity. Zoological Society of Kerala, Kottayam
- 7. Kotpal R.L. (2000), Modern Textbook of Zoology, Vertebrates, Rastogi Publications, Meerut. 250 002.
- 8. Neelakantan, K. K. (1986). Keralathile pakshikal. (n.p.): Kerala Sahitya Academy.
- 9. Nigam, H. C. (1983). Zoology of Chordates, Vishal Publications, Jalandhar 1440036
- 10. Nigam, H.C. and Sobti (2000), Functional Organization of Chordates, Shoban Lal Nagin Chand and Co., New Delhi.
- 11. Parker and Hanswell, (2004), Textbook of Zoology, Vol II (Chordata), A.Z.T, B.S. Publishers and Distributors, New Delhi 110 051
- 12. Pough H. (2009) Vertebrate life, VIII Edition, Pearson International
- 13. Prema A.K., Terrence V.R. and Mini K.D.(Eds.) (2011). Chordate Diversity of Kerala, Zoological Society of Kerala, Kottayam.
- 14. Rema. L. P, Mammals, MJP Publishers Chennai 2012, ISBN 978 81 80941009
- 15. Praveen, J. (2015). A checklist of birds of Kerala, India. Journal of Threatened Taxa 7(13): 7983–8009; http://dx.doi.org/10.11609/jott.2001.7.13.7983-8009.
- 16. Thomas A. P. (Editor) (2010) Chordata .Green leaf publications Kottayam
- 17. Young J.Z.(2004), The life of Vertebrates, Oxford University Press (3<sup>rd</sup> Ed.)

#### SUGGESTED READINGS

- 1. Bentley, P.J. (1998): Comparative Vertebrate Endocrinology (3<sup>rd</sup> edition) Cambridge University
- 2. Physiology. Italy: Wiley Press.
- 3. Prosser C.L. (1991) Comparative Animal Physiology, Environmental and Metabolic Animal Animal Physiology, 4<sup>th</sup> Edition
- 4. The Book of Indian Animals by S H Prater BNHS Oxford University Press.
- **5.** William S. Hoar, General and Comparative Physiology



### Mahatma Gandhi University Kottayam

Programme	BSc (Honours) ZOOLOGY						
Course Name	CELL BI	OLOGY .	AND MO	LECULAR	BIOLOGY	7	
<b>Type of Course</b>	DSC	- NN	DI				
<b>Course Code</b>	MG5DSC	ZGY301					
<b>Course Level</b>	300	300					
Course Summary	Encompasses the study of cells at the molecular level, exploring topics such as cellular diversity, cell structure, membrane dynamics, cell cycle, DNA structure and replication, prokaryotic gene expression and regulation, and basics of cancer biology. The course emphasizes the practical applications of cellular and molecular biology.						
Semester	V		Credit	S	4	Total	
	Learning	Lecture	Tutorial	Practical	Others	Hours	
Course Details Approach 3 1							
Pre- requisites, if any	/ विद्या	म अम्	ियमश्र-	34 1111			

## COURSE OUTCOMES (CO)MGU - UGP

CO No.	<b>Expected Course Outcome</b>	Learning Domains*	PO No
1	Explain cell theory, cell structure, cellular diversity, cell communication, and the structure and functions of the cell organelles, nucleus, and plasma membrane.	U	1, 2
2	Compare the stages of mitosis and meiosis.	A	1, 2
3	Describe the types, diagnosis, and treatment of cancer.	A	1,2,3
4	Explain the nature of genetic material, the principles of prokaryotic gene expression, and its regulatory mechanisms.	A	1,2,3
5	Prepare blood and buccal smear to identify blood cells and the Barr body and extract DNA.	C	1,2,3

\*Remember (K), Understand (U), Apply (A), Analyse (An), Evaluate (E), Create (C), Skill (S), Interest (I) and Appreciation (Ap)

Module	Units	Course description	Hrs	CO No.
1		Overview of cells and cellular dynamics	16	
	1.1	Diversity of cells: Brief history, Cell theory	1	1
1.2		Prokaryotes - Bacteria in detail and Mycoplasma Eukaryotic cell (Brief account) Difference between Prokaryotes and Eukaryotes	2	1
		Virus, Virions and Viroids, Prions		
	1.3	Origin of Eukaryotic cell - Endosymbiotic theory Structure and functions of: Cytoskeleton, Endoplasmic reticulum, Ribosomes (Prokaryotic and Eukaryotic), Golgi complex, Lysosomes, Mitochondria	4	1
	1.4	Interphase nucleus, nuclear membrane, pore complex, nucleolus (in detail), Chromatin	3	1
	1.5	Cell cycle - Interphase, Mitosis, meiosis. Difference between Mitosis and Meiosis  Cancer - types, diagnosis and treatment (only brief account)	6	2,3
2		Plasma membrane	14	
	2.1	Structure of plasma membrane (Sandwich model, Unit membrane and Fluid mosaic model)	2	1
	2.2	Modifications of plasma membrane - Cell junctions - Tight junctions, Desmosomes, Gap junctions.  Cell coat and Cell recognition - Basic principles of cell communications	4	1
	2.3	Cell signaling - Types of signaling and signaling molecules - hormones, nitric oxide, neurotransmitters, vitamins A and D derivatives, cytokines.  Cell signaling pathways - (cAMP and RTK)	6	1
	2.4	Functions of Plasma membrane: Transport - Diffusion, facilitated diffusion, Osmosis, Passive transport, Active transport, bulk transport, role of cell membrane in cell communication.	2	1
3		Nature of Genetic material and Expression of Gene	15	
	3.1	Structure and types of DNA and RNA.	2	4
	3.2	Modern concept of gene (Cistron, muton, recon)., Brief account of the following Split genes (introns	3	4

		and exons), Junk genes, Pseudogenes, Overlapping genes, Transposons		
Central Dog characteristics  DNA replication Gene Express Reverse transcent Prokaryotic repressible systems.		characteristics of genetic code  DNA replication (theta and rolling circle)  Gene Expression: Transcription, Translation and Reverse transcription.	10	4
4		Practicals	30	
		Cell Biology	20	
	1	Squash preparation of onion root tip for mitotic stages.		2
	2	Squash preparation of grasshopper testes for meiotic stages (Demonstration).		2
	3	Identification of cell organelles (using models, pictures).		1
	4	Identification of Barr body from human buccal epithelium.		5
	5	Preparation of human blood smear and identification of leukocyte.		5
		Molecular Biology	10	
	1	Study and interpretation of electron micrographs/photograph of DNA, DNA replication, RNA different types.		4
	2	Study of Polytene chromosomes from <i>Chironomus/Drosophila</i> larvae (Demonstration).		4
	3	Extraction of DNA from plant/ tissue samples.		5
		1. Prepare posters on cellular diversity 2. Make models of DNA and RNA		
5		Teacher Specific Module		

Teaching	Classroom Procedure (Mode of transaction)
and	Lectures, Flipped classroom, Participative Learning, Interactive
Learning	Sessions, Seminars, Discussions, Practical based learning, Research-
Approach	based Learning, Technology-embedded Learning, Peer teaching
	MODE OF ASSESSMENT
	A. Continuous Comprehensive Assessment (CCA)
	Theory Total = 25 marks
	Quiz, Test Papers, seminar
	Practical Total = 15 marks
	Lab performance, record, Poster/Model
	B. End Semester Examination
	Theory Total = 50 marks, Duration 1.5 hrs
Assessment	Short Essays 5 out of 7 x4 = 20 marks;
Types	Short questions 10 out of $12 \times 2 = 20$ marks
Jpos	Fill in the blanks $10x1 = 10$ marks
	Practical Total = 35 marks, Duration - 2 hrs
	Record - 10 marks, Examination - 25 marks:
	Squash preparation of onion root tip for mitotic stages/ Preparation
	of human blood smear and identification of leukocyte. – 15 marks
	Barr body from human buccal epithelium/Extraction of DNA- 4 marks
	Spotter identification from Cell Biology – 3 marks
	Spotter identification from Molecular Biology – 3 marks

#### REFERENCES

- 1. Alberts, B., Johnson, A., Lewis, J., Raff, M., Roberts, K., & Walter, P. (2014). Molecular Biology of the Cell (6th ed.). Garland Science.
- 2. Becker, W. M., Kleinsmith, L. J., Hardin, J., & Bertoni, G. P. (2019). The World of the Cell (8th ed.). Benjamin Cummings.
- 3. Cooper, G. M., & Hausman, R. E. (2019). The Cell: A Molecular Approach (8th ed.). Sinauer Associates.
- 4. Karp, G. (2013). Cell and Molecular Biology: Concepts and Experiments (7th ed.). Wiley.
- 5. Lodish, H., Berk, A., Zipursky, S. L., Matsudaira, P., Baltimore, D., & Darnell, J. (2000). Molecular Cell Biology (4th ed.). W. H. Freeman.
- 6. Watson, J. D., Baker, T. A., Bell, S. P., Gann, A., Levine, M., & Losick, R. (2014). Molecular Biology of the Gene (7th ed.). Pearson

#### SUGGESTED READINGS

- 1. Alberts, B., Bray, D., Hopkin, K., Johnson, A., Lewis, J., Raff, M., Roberts, K., & Walter, P. (2019). Essential Cell Biology. Garland Science.
- 2. Berg, J. M., Tymoczko, J. L., & Gatto, G. J. (2018). Biochemistry. W. H. Freeman.
- 3. Lewin, B. (2020). Genes IX. Jones & Bartlett Learning.
- 4. Weaver, R. F. (2020). Molecular Biology (6th ed.). McGraw-Hill Education.



### Mahatma Gandhi University Kottayam

Programme	BSc (Honor	BSc (Honours) ZOOLOGY				
Course Name	FUNDAME	ENTALS O	F GENET	ICS		
Type of Course	DSC	CAN	Dui			
<b>Course Code</b>	MG5DSCZ	GY302	7//			
Course Level	300	300				
Course Summary	comprehensi	This course covers the foundational aspects of genetics, offering a comprehensive understanding of inheritance, molecular mechanisms, genetic variation, and their practical applications.				
Semester	V		Credi	ts	4	Total
Course	Learning	Lecture	Tutorial	Practical	Others	Hours
Details	Approach	4	VAV			60
Pre- requisites, if any	11300		11131 1	271117		

### **COURSE OUTCOMES (CO)**

CO No.	Expected Course Outcome	Learning Domains *	PO No
1.	Discuss Mendelian principles of inheritance and gene interactions; apply these to predict the outcome of genetic crosses	U, A, An	1,2
2.	Understand and analyze genetic recombination, linkage and sex determination, and solve problems related to these phenomena.	U, An	1, 2
3.	Evaluate the mechanism of mutation and generate awareness about the impact of various chemicals and drugs used in day-to-day life	E, A	2, 6
4.	Comprehend the organization of genetic material	U, An	2
5.	Familiarize with genetic diseases and analyze their pattern of inheritance	U	1, 6

\*Remember (K), Understand (U), Apply (A), Analyze (An), Evaluate (E), Create (C), Skill (S), Interest (I) and Appreciation (Ap)

Module	Units	Course description	Hrs	CO No.
1		<b>Principles of Transmission Genetics</b>	22	
	1.1	Mendelian inheritance and Chromosome Theory: Mendel's Experiments- Monohybrid cross, dihybrid cross, test cross, back cross, reciprocal cross (Genetic problems to be included). Principles of inheritance, Chromosome theory of heredity.  ACTIVITY Problems on Genetics	8	1
	1.2	Extension of Mendelism: Interaction of genes: (Brief account with one example each) Incomplete dominance, Co-dominance, Complementary, Supplementary, Dominant and Recessive epistasis, Polygenes, pleiotropism, Modifying genes, Lethal genes. Multiple allelism - ABO Blood group system, Rh group and its inheritance in human, Erythroblastosis fetalis. Pseudo autosomal genes, sexlimited, sex-influenced, sex-linked genes and holandric genes. Mitochondrial inheritance (Brief account only).	10	1
	1.3	Linkage and Recombination: Linkage and recombination of genes based on Morgan's work in Drosophila (Complete and incomplete linkage). Recombination mapping using two point test cross.	4	2
2		Sex determination _ UGP	10	
	2.1	<b>Basics of sex determination:</b> Chromosome theory of sex determination (sex chromosomes and autosomes), Chromosomal mechanism (XX-XO, XX-XY, ZW-ZZ). Genic balance theory	3	2
	2.2	Sex determination in Honey bees, Drosophila (Intersex) and Man. Role of SRY genes and gonad development. Hormonal influence & Environmental influence on sex determination.	4	2
	2.3	Barr bodies, Dosage compensation and Lyon hypothesis, gynandromorphs, sex mosaics, Hermaphroditism-Freemartin.	3	2
3		Mutations	10	
	3.1	Types of Mutations: Germinal & Somatic, Spontaneous & Induced mutations. Chromosomal mutation - structural and numerical aberrations.	3	3

	3.2	Molecular basis of gene mutation – tautomerism, addition, deletion, substitution, frame shift mutation.	3	3
	3.3	Factors affecting mutation, mutagens and their mode of action. Detection of mutation - CIB method	4	3
4		Cytogenetics and Genetic disorders	18	
	4.1	Nucleus & Chromosome structure: Chromatin (euchromatin, heterochromatin), Chromosome – structure, types, different levels of organization (Nucleosomes, Solenoid, Chromosome loop), Giant chromosomes (Polytene and Lampbrush chromosomes), Karyotyping - Normal human chromosome complement.	5	4
	4.2	Human chromosomal anomalies: Autosomal (Down syndrome, Edward's syndrome and Cri du chat syndrome). Sex chromosomal anomalies (Klinefelter syndrome, and Turners syndrome), Single gene disorders - Sickle cell anemia, cystic fibrosis, Tay Sachs disease.	5	5
		<b>ACTIVITY:</b> Study of syndromes and karyotypes using photograph		
	4.3	Inborn errors of metabolism: Genetic basis of Phenyl ketonuria, Alkaptonuria, Albinism.	3	5
	4.4	Multifactorial disorders - Cleft lip and cleft palate.	1	5
	4.5	Pedigree Analysis (Brief account only) – Pedigree symbols and construction of Pedigree.	2	5
	4.6	Human Genome Project (Brief account only), Genetic counselling- Eugenics and Euthenics.	2	5
5		Teacher Specific Module		

Teaching and Learning Approach	Classroom Procedure (Mode of transaction)
	MODE OF ASSESSMENT  A. Continuous Comprehensive Assessment  Theory Total = 30 marks
	Theory Total = 30 marks  Quiz, Test Papers, seminar, Activity
AssessmentTypes	B. End Semester Examination  Theory Total = 70 marks, Duration 2 hrs  Short Essays 8 out of 10 x4=32 marks  Short questions 14 out of 16 x2 = 28 marks  Fill in the blanks 10x1 = 10 marks

#### REFERENCES

- 1. Benjamin, L. (2004). Gene VIII. Oxford University Press.
- 2. Gupta, P.K. (2010). Cytogenetics. Rastogi Publications, Meerut, India
- 3. Hartl, L.D. and E.W.Jones. (2009). Genetics: Analysis of Genes and Genomes (7th edn) Jones and Barlett Publishers Inc, USA.
- 4. Klug, W.S and Cummings, M.R. (2011). Concepts of Genetics (7th edn). Pearson Education Inc.India.
- 5. Pierce, B. A. (2012). Genetics: a conceptual approach. Macmillan publication.
- 6. Roberts, K., Alberts, B., Johnson, A., Walter, P., & Hunt, T. (2002). Molecular biology of the cell. New York: Garland Science.
- 7. Shirly, A.O., Sampath Kumar S., and Jinsu Varghese (Editors). (2012). Gene to Genome. Zoological Society of Kerala, Kottayam.
- 8. Singh, B. D. (2022). Fundamentals of Genetics (6th edn). Kalyani Publishers, New Delhi.
- 9. Snustad, D. P., & Simmons, M. J. (2015). Principles of genetics. John Wiley & Sons
- 10. Thomas, A. P (Editor), (2012). Genetics and Biotechnology- The Fundamentals. Green Leaf Publications, TIES, Kottayam.
- 11. Vijayakumaran, N. K. (2017). Cell Biology, Genetics and Molecular Biology. Academica, Trivandrum.

mgu-ugp Syllabus Index



## Mahatma Gandhi University Kottayam

Programme	BSc (Hone	ours) ZOC	DLOGY				
Course Name	BIOTECH	BIOTECHNOLOGY: PRINCIPLES & PRACTICES					
Type of Course	DSE	DSE					
<b>Course Code</b>	MG5DSE	ZGY300					
Course Level	300	300					
Course Summary	principles into the tr	This course encourages the students to master the fundamental principles underpinning genetic engineering and provides insight into the transformative applications shaping the forefront of modern science and industry.					
Semester	V	Cre	edits		4	Total	
Course Details	Learning Approach	Lecture 4	Tutorial	Practical	Others	Hours 60	
Pre- requisites, if any	100		A				

## COURSE OUTCOMES (CO)

CO No.	Expected Course Outcome	Learning Domains *	PO No				
1	Explain the principles and techniques of rDNA Technology	U, S	1, 2, 9, 10				
2	Describe techniques in cell culture & genetic engineering.	U	1, 2, 3,10				
3	Analyze the biotechnological applications in various fields	An	1, 2, 3, 6,7, 8				
4	Describe biosafety concerns in biotechnology	U	1, 2, 4, 5, 6, 8				
5	Explain the provisions for the protection of intellectual property.	U, Ap	1, 5, 7, 8, 10				
*Re	*Remember (K), Understand (U), Apply (A), Analyse (An), Evaluate (E), Create						

(C), Skill (S), Interest (I) and Appreciation (Ap)

Module	Units	Course description	Hrs	CO No.
1		Fundamentals of Recombinant DNA Technology	20	
	1.1	Introduction to Biotechnology Historical background, Prospects of biotechnology	2	1
	1.2	Tools & Techniques  Enzymes- restriction enzymes, ligases, polymerases.  Vectors- Plasmids, Bacteriophage-derived vectors, artificial chromosomes.  Techniques- DNA Extraction (Brief account of RNA & plasmid extraction),  Electrophoresis- Agarose Gel, PAGE.  PCR-Principle & application.  Hybridization of nucleic acid- Southern and Northern blotting. DNA sequencing-Sanger sequencing, Next Generation Sequencing (NGS) (Brief account only)  Brief account of protein/proteome; identification/sequencing - (using a flowchart/schematic representation only)	10	1
	1.3	rDNA technology Gene isolation, integration of the desired gene into Vector, Insertion of rDNA into host cell. Screening methods of recombinants.  Gene transfer - Transformation, Transduction, Transfection, Retro-virus, Gene gun, Microinjection, Electroporation, Ultrasonication.  Genomic and cDNA library. (Brief description only)	8	1
2		Cell culture and Genetic Engineering	13	
	2.1	Cell culture  Animal cell culture-Media-Natural & Synthetic media (one example each)  Stem cell- type & uses	3	2
	2.2	Genetic Engineering Organismal cloning by nuclear transfer, transgenic technology: development of transgenic animals- Transgenic mice- knock-in, knock - out models, Transgenic C.elegans. Cell line transfections. Gene silencing - RNA interference, gene editing - CRISPR Cas (brief account only).	10	2

3		Biotechnology & Human welfare	17	
	3.1	Medical Biotechnology & Forensics Gene therapy (SCID). Stem cell therapy - regenerative medicine,		
		Personalized medicine.  Development of Pharmaceuticals- biopharmaceuticals of immune system –(interferons, IL)		
		Hormones (insulin, somatostatin),	7	3
		Antibiotics, monoclonal antibodies, vaccines.		
		DNA finger printing and its applications.  ACTIVITY  Case studies and report submission and presentation of: any criminal case, disputed paternity etc. based on DNA fingerprinting, from Newspapers [any one]		
	3.2	Agricultural & Environmental Biotechnology		
		Agriculture: Transgenic plants -Pest resistant (Bt-cotton), herbicide resistant, disease resistant varieties. Microbial pesticides. Qualitative improvement of livestock-Milk production in cows		
		Environment: Bioremediation of soil & water contaminated with oil spills, heavy metals and detergents.  Bio-fertilizers: Algal and fungal biofertilizers (VAM),	6	3
		Bioleaching.		
		Development of Biodegradable polymers-PHB.		
	3.3	Fermentation Biotechnology: Principles and applications		_
		Enzymes - Amylase, Invertase, Zymase, General overview of synthesis of vitamins, food and beverages Single Cell Proteins.	4	3
4		A. Biosafety concerns B. Intellectual Property Protection	10	
	4.1	A. Biosafety concerns		
	7.1	Levels of Biosafety.		
		Risks associated with Genetically Modified Organisms (terminators seeds, impact on biodiversity, transferring transgenes from food to intestinal microbes, toxins/allergens in foods).	5	4
		Biological warfare & biopiracy. Ethics in Cloning		

	4.2	B. Intellectual Property Protection Intellectual Property Rights (IPR)- Patents, Indian		
		Patent law (overview).Copyright-TRIPS agreement, Trade secret, trademark, Plant breeder's right,	5	5
		Geographical indication (GI)		
5		Teacher Specific Module		

Teaching and Learning Approach	Classroom Procedure (Mode of transaction) Lecturing, ICT Enabled Learning, Experiential learning, Participatory learning. Tutorial.
Assessment Types	MODE OF ASSESSMENT  A. Continuous Comprehensive Assessment (CCA)  Theory Total = 30 marks  Quiz, Test Papers, seminar, Case study report submission & presentation  B. End Semester Examination  Theory Total = 70 marks, Duration 2 hrs.  Short Essays 8 out of 10 x4=32 marks  Short questions 14 out of 16 x2=28 marks

#### REFERENCES

## MGU - UGP

- 1. Bhojwani, S.S. & Razdan (2004). Plant Tissue Culture and Practice.
- 2. Brown, T.A. (2006). Gene Cloning and DNA Analysis. 5th edition. Blackwell Publishing, Oxford, U.K.
- 3. Curell, B.R. et al., (2004) Techniques for Engineering Genes.
- 4. Freshney, I.R. (2010) Culture of Animal Cells: A manual of basic techniques and specialized applications, Wiley-Blackwell
- 5. Glick, B.R.& Pasternak, J.J. (2003). Molecular Biotechnology- Principles and Applications of recombinant DNA. ASM Press, Washington
- 6. Jackson, I.J. & Abott, C.M. (1999) Mouse Genetics and Transgenics: A Practical Approach—Oxford
- 7. Jördening, HJ & Winter, J. eds. (2005) Environmental Biotechnology: Concepts and Applications. Wiley-VCH Verlag GmbH & Co. KGaA
- 8. Lewis, B. (2008) Genes IX Oxford University & Cell Press.

- 9. Mohapatra, P.K. (2013). Environmental Biotechnology. I K International Publishing House Pvt. Ltd.
- 10. Nicholl. (2006), Introduction to Genetic Engineering Cambridge Low Price Edition.
- 11. Primrose, S.B. & Twyman, R.M. (2008) Principles of gene manipulation and Genomics, Blackwell Scientific Publications.
- 12. Rema.L.P.(2006) Applied Biotechnology,MJP Publishers Chennai, ISBN 818094012 8
- 13. Riddle, D.L., Blumenthal, T., Meyer, B.J., Priess, J.R. (1997) C. elegans II,—Cold Spring Harbor Press
- 14. Sambrook. J, Fritsch, E.F. and Maniatis, T. (2001). Molecular Cloning-A Laboratory Manual. 3rd edition. Cold Spring Harbor Laboratory Press.
- 15. Smith, R. H. (2012). Plant tissue culture: techniques and experiments. Academic Press.
- 16. Stephenson, F. H. (2016) Calculations for Molecular Biology and Biotechnology. Academic Press
- 17. Strickberger, M.W. (2004) Genetics, Garland

विद्याया

18. Wainwright , M. (2012). Introduction to Environmental Biotechnology. Springer, NY.





## MAHATMA GANDHI UNIVERSITY KOTTAYAM

Programme	BSc (Hono	BSc (Honours) Zoology					
Course Name	Wildlife M	Wildlife Management					
Type of Course	DSE	ANI	DHI				
<b>Course Code</b>	MG5DSEZ	ZGY301	7				
Course Level	300	300					
Course Summary		To convey basic information in Forests, Wildlife, Man wildlife conflict and Wildlife Conservation.					
Semester	V		Credits	121	4	Total	
Course Details	Learning	Lecture	Tutorial	Practical	Others	Hours	
	Approach	4	W-DV			60	
Prerequisite, if			11		•		
any				7007			

#### **COURSE OUTCOMES (CO)**

CO No.	<b>Expected Course Outcome</b>	Learning Domains *	PO No
1	Explain biodiversity hotspots, forest ecosystems, and species richness-diversity indices.	U	1,2,10
2	Describe primate biology, ecology, and behaviour; animal barriers; and wildlife, with special reference to mammals, birds, and reptiles.	U	1,2,6
3	Describe the consequences of the man-wildlife conflict.	A	1,2,6,7
4	Explain the threats faced by wildlife, protected areas; research institutes, and types of wildlife conservation.	A	1,2,10
5	Summarise the advances in wildlife conservation.	U	1,2,3,6, 7,10

Module	Units	Course description	Hrs	CO No.
1		Forest ecosystems	14	
	1.1	Introduction to Forest ecosystems. Structure and functioning, forest succession. Keystone species, flagship species, Umbrella species	5	1
	Types of Forests - classification, distribution, composition and structure. Estimation of volume of individual tree and forest stands. Species richness-diversity indices (Shannon Weiner; Simpson).		5	1
	1.3	Biodiversity hotspots with special reference to Western Ghats.	4	1
2		Introduction to wildlife & Man wildlife conflict	18	
	2.1	Wild life - with special reference to Mammals, Birds and reptiles in international, national and local perspective	4	2
	2.2	Introduction to Biology, ecology and behaviour of Primates (Bonnet Macaque), Carnivora (Tiger, Leopard) and Elephants.	7	2
	2.3	Man wildlife conflict- Case studies-(one each) Elephant, Monkey (Bonnet Macaque), Large carnivores (Tiger/leopard) & Wild boar.	6	3
	2.4	Animal barriers: Mechanical and electrical.	1	
		<b>ACTIVITY:</b> Compilation of newspaper reports and seminar presentation of Wildlife/ Man- Wildlife conflict.		2
3		Wildlife Conservation	15	
	3.1	Threats faced by wildlife. Conservation of wildlife-Ex-situ conservation and in-situ conservation.  Management of Protected Areas.	6	4
	3.2	National Park, Sanctuaries, Tiger reserves, Biosphere Reserves, Community reserves. Ramsar Sites. Protected areas of Kerala	4	4
	3.3	Research institutes of Wildlife in India. Special projects for wildlife conservation- Project Tiger, Project Elephant, Crocodile Conservation Initiative. Wildlife (Protection) Act, 1972 and 2022 amendments. CITES, TRAFFIC. IUCN red list categories, Red Data Book.	5	4

4		Advances in Wildlife Conservation	13	
	4.1	Remote sensing (RS): Introduction, definition, brief history, fundamental principle of RS, Stages of RS, Classification of RS: Active and Passive RS- based on source of energy and wavelength; Aerial and space remote sensing, Merits and limitations of RS. Recent developments.	10	5
	4.2	GIS; GPS; Radio collaring.	3	5
5		Teacher Specific Module		

Teaching and Learning Approach	Classroom Procedure (Mode of transaction) Tutorial, Videos.
Assessment Types	MODE OF ASSESSMENT  A. Continuous Comprehensive Assessment (CCA)  Theory Total =30 marks  Quiz, Test Paper, seminar, Compilation of newspaper reports and seminar presentation  B. End Semester Examination
Types	Theory Total =70 marks, Duration 2 hrs  Short Essays 8 out of 10 x 4=32 marks  Short questions 14 out of 16 x2 =28 marks  Fill in the blanks 10x1 =10 marks

#### REFERENCES

- MGU UGP
- Bharucha, E. (2002). The Biodiversity of India (Vol. 1). Mapin Publishing Pvt
- Das, I. (2015). Field Guide to the Reptiles of South-East Asia. Bloomsbury 2. Publishing.
- Grimmett, R., Inskipp, C., & Inskipp, T. (2016). Birds of the Indian Subcontinent: India, Pakistan, Sri Lanka, Nepal, Bhutan, Bangladesh and the Maldives. Bloomsbury Publishing.
- Hunter Jr, M.L., & Gibbs, J.P. (2006). Fundamentals of Conservation Biology. John Wiley & Sons.
- John Singh, A.J.T., & Manjrekar, N. (Eds.). (2013 & 2015). Mammals of South Asia. Universities Press.
- Kothari, A. (1989). Management of National Parks and Sanctuaries in India: A Status Report. Environmental Studies Division, Indian Institute of Public Administration.
- Mathur, R. (2000). Animal Behaviour. Rastogi Publication.

- 8. Menon, V. (2014). Indian Mammals: A Field Guide. Hachette Book Publishing India.
- 9. Mills, L.S. (2013). Conservation of Wildlife Populations: Demography, Genetics and Management (2nd ed.). Wiley-Blackwell.
- 10. Nameer, P.O., et al. (2015). A checklist of vertebrates of the Kerala State. Journal of Threatened Taxa, 7(13), 7961–7970. doi.org/10.11609/jott.1999.7.13.7961-7970.
- 11. Prater, S.H. (1971). The Book of Indian Animals. Oxford University Press.
- 12. Rasmussen, P.C., & Anderton, J.C. (2005). Birds of South Asia: The Ripley Guide (Vol. 2).
- 13. Van Dyke, F. (2008). Conservation Biology: Foundations, Concepts, Applications. Springer Science & Business Media.
- 14. Whitaker, R., & Captain, A. (2008). Indian Snakes: A Field Guide. Draco Books



MGU - UGP Syllabus Index



## MAHATMA GANDHI UNIVERSITY KOTTAYAM

Programme	BSc (Hon	BSc (Honours) ZOOLOGY				
Course Name		CLIMATE CHANGE AND DISASTER RISK REDUCTION				
<b>Type of Course</b>	DSE					
Course Code	MG5DSE	ZGY302				
Course Level	300	GAN	DHI			
Course Summary	designed interplay and intenscientific environments managements of the control of	The course on Climate Change and Disaster Management is designed to provide a comprehensive understanding of the interplay between climate change and the increasing frequency and intensity of natural disasters. Students will explore the scientific foundations of climate change, its impact on the environment, and the resulting challenges in disaster management. The course integrates theoretical knowledge with practical applications to equip participants with the skills necessary for effective mitigation, adaptation, and response				
Semester	V		Credits		4	Total
Course Details	Learning	Lecture	Tutorial	Practical	Others	Hours
Course Details	Approach	217 4 311	[त <u>म</u> प्रन	24 m		60
Pre-requisites, if any				1111		

## COURSE OUTCOMES (CO) MGU - UGP

CO No.	<b>Expected Course Outcome</b>	Learning Domains*	
1	Develop a comprehensive understanding of climate change and disasters, including the causes and consequences.	A	1,2,6, 10
2	Administer strategies in risk assessments and disaster mitigation preparedness and adaptation.	A	1,2,6
3	Infer Carbon trading, Carbon credit; Carbon footprint; Carbon Sequestration, Green & Energy audit	U	2,6
4	Understand the Policies/treaties to combat Climate change and the challenges and issues of climate change.	U	3,6, 10
5	Evaluate the impact of disasters and climate change	Е	1,2,6

\*Remember (K), Understand (U), Apply (A), Analyse (An), Evaluate (E), Create (C), Skill (S), Interest (I) and Appreciation (Ap)

Module	Units	Course description	Hrs	CO No.
1		Climate Change & Disasters	10	
	1.1	Fundamentals of Climate change: Introduction, Climate change over geological history.  Causes & effect of climate change	2	1
	1.2	Current status - Greenhouse gases and global warming, acid rain, Ozone layer depletion	3	2
	1.3	Climatic and meteorological disasters:  Extreme temperature (El Nino & La Nina), drought, fog, wildfire (forest fire and land fire),  Cyclone & storms, floods, landslides, earthquake and tsunami	5	1, 2
2		Disaster Risk Reduction (DRR)	20	
	2.1	Basic concepts and terminologies: Hazard, Risk, vulnerability, Disaster, Mitigation, DRR and its evolution, Disaster Risk Management (DRM), Emergency, Response, Relief; Resilience, Reconstruction, Recovery	4	2
	2.2	Disaster Risk Mitigation  Disaster management journey and paradigm shift; Approaches in disaster management–Engineering centric, Community Based Disaster Preparedness (CBDP), Indent management, Ecosystem-based Disaster Risk Reduction (ecoDRR). Land Use Planning and Development Regulations, Disaster Safe Designs and Constructions - Structural and Non Structural measures of mitigation International and national policy frameworks and guidelines.	5	2
	2.3	Disaster Risk Management  Tools and Methods in Disaster Risk Management: Hazard, risk and vulnerability analysis; Legislations, Codes & Standards, Risk sensitive land use planning, Safety auditing, Role of Strategic Environmental Assessment (SEA)/ Environmental Impact Assessment (EIA), Situation analysis, Incident response system, Post-Disaster Needs Assessments (PDNA), Environmental economics & DRR, Recovery framework. DM Planning for Government at national/ sub-national, Ministry/ departments, organization/establishments and at local levels.	5	1,2

	1	Applications of seiner and the Late Company		
	2.4	Applications of science and technology for DRR & Climate Change Adaptation (CCA) Geo-informatics in Disaster Management (RS, GIS, GPS and RS) Disaster Communication System (Early Warning and Its Dissemination), S&T Institutions for Disaster Management in India.	3	2
	2.5	Disaster Preparedness Crisis management, Early warning and communication, Emergency response, Local preparedness, Relief management-Shelter, "water, sanitation and hygiene" (Watsan), environmental health, trauma care; Role of agencies, technology and coordination; Issues of green relief, sustainable recovery, built back better; Climate Change Adaptation - Disaster Risk Reduction (CCA-DRR) and sustainability integration into post-disaster/post-conflict development, International response.	3	2
3		Adaptation strategies	15	
	3.1	Natural Resource Management-Disaster Risk Management (NRM-DRM) integration, ecosystem-based adaptation and eco DRR; Role of Green growth, sustainable NRM – IWRM (Natural Resource Management - Integrated Water Resources Management), Watershed, River basin, Integrated Coastal Zone Management Plan: (ICZM), Socioeconomic resilience, Capacity building,	5	2
	3.2	Carbon trading, carbon credit; Carbon footprint; Carbon Sequestration. Carbon neutral, alternate sources of energy, ecological footprint, Polluter pays principle, 3'R Principle, Green auditing  ACTIVITY  1. Energy audit of your house/college 2. Survey in your locality regarding measures adopted for energy utilisation, rain water harvesting etc. and conducting awareness programs	4	1
		Policies/treaties to combat Climate change: International - Montreal protocol, Kyoto Protocol, Earth summit, Paris Agreement 2005, IPCC, & UNFCCC National - Disaster Management Act, 2005, NAPCC - National Action Plan on Climate Change Role of government, NGOs, and communities.		

		Methods of risk assessment in the Kerala context:	 I	
	3.3	GIS and remote sensing applications for risk mapping Role of local government in disaster management Case studies on policy implementation Early warning systems and their implementation Community-based disaster preparedness Infrastructure planning for disaster resilience Analyzing successful disaster management cases in Kerala Data analytics for predicting and managing disasters ACTIVITY  1. Case studies; Field work at areas with history of natural disasters in Kerala — Report submission and Presentation.  2. Visit to disaster prone areas & report.	6	4
4		Challenges, issues & impact of Climate change	15	
	4.1	Issues in Urban, Rural and Industrial disaster risks management with respect to climate change. Resilient agriculture, Disaster Resilient - Infrastructure, Industry, Livelihoods, Schools, Hospitals Issues of special needs - gender, aged, children, disabled, psycho-social	6	4
	4.2	Impact of climate change in India/Kerala:  Extreme Heat, changing rainfall patterns, increased droughts, depletion of ground water, melting of glaciers, rise of sea level, faunal decline	5	1, 2
	4.3	Impact on Agriculture & Food Security, Energy Security, Water Security. Health, Migration & Conflict	4	1, 2

Teaching and Learning Approach	Classroom Procedure (Mode of transaction) Interactive lecture, Case studies, guest speakers.
	MODE OF ASSESSMENT  A. Continuous Comprehensive Assessment (CCA)  Theory Total =30 marks  Quiz, Test Paper, Evaluation of report on the basis of activities
Assessment Types	B. End Semester Examination Theory Total =70 marks, Duration 2 hrs
	Short Essays 8 out of 10 x 4=32 marks Short questions 14 out of 16 x2 =28 marks Fill in the blanks 10x1 =10 marks

#### REFERENCES

- 1. Anil K Gupta, Jane Etters and Ilona Porche (2011). Adaptation in Disaster Risk Management. The Deutsche Gesellschaft für Internationale Zusammenarbeit (GIZ) GmbH and Govt of India MoEFCC.
- 2. Anil K Gupta, S S Nair and V K Sharma (2018). Disaster Risk and Impact Management, Astral Publishing, New Delhi.
- 3. Anil K Gupta, S Singh, S Katyal and S A Wajih (2016). Climate Resilient and Disaster Safe Development: Process Framework. CDKN UK, ISET USA.
- 4. Critchfield, H. J. (1997). General Climatology (4th ed.). Prentice Hall of India
- 5. Edwards, B. (2005). Natural Hazards. Cambridge University Press, U.K.
- 6. Government of Kerala. (2021, March 15). Kerala State Disaster Management Authority.(https://sdma.kerala.gov.in/)
- 7. Hansen, J., Sato, M., & Ruedy, R. (2012). Perception of climate change. Proceedings of the National Academy of Sciences, 109(37), E2415-E2423
- 8. IPCC. (2014). Climate Change 2014: Synthesis Report. Cambridge University Press
- 9. Johnson, M. R., Brown, S. E., & Anderson, L. M. (2015). The impact of climate change on vector-borne diseases. Journal of Environmental Health, 7(2), 45-58.
- 10. Kumar, R. (2017). Disaster Management in India. Sage Publications
- 11. Menon, K. V. (2019). Disaster Management in Kerala: Challenges and Strategies. Oxford University Press
- 12. Mishra, A. (2012). New Dimensions of Disaster Management in India: Perspectives, Approaches, and Strategies(Vol 2). Serials Publications, New Delhi.

- 13. Nair, R., Pillai, S., & Kumar, A. (2018). Lessons from the Kerala floods: Integrating traditional and scientific knowledge in disaster management. International Journal of Disaster Risk Reduction, 31, 190-198.
- 14. National Aeronautics and Space Administration (NASA). (2022, January 10). Climate Change: Vital Signs of the Planet. (https://climate.nasa.gov/)
- 15. Nishith, R., & Singh, A. K. (2012). Disaster Management in India: Perspectives, Issues, and Strategies. New Royal Book Company, Lucknow.
- 16. Rajib Shaw and R.R. Krishnamurthy (2009). Disaster Management: Global Challenges
- 17. Ross Prizzia (2015). Climate Change and Disaster Management. Sentia Publishing, USA.and Local Solutions. Universities Press (India) Pvt. Ltd.
- 18. Sahni, P. (2002). Disaster Mitigation Experiences and Reflections. Prentice Hall of India.
- 19. Sharma, K. C., & Avina (2010). Disaster Management in India. Jnanada Prakashan, New Delhi.
- 20. Smith, J. L. (2010). Climate Change and Public Health. Academic Press.
- 21. World Health Organization. (2018, September 20). Climate change and health. WHO.(https://www.who.int/news-room/questions-and-answers/item/climate-change-and-health)

## SUGGESTED READINGS

- 1. Anil Kumar Thakur, Gangadhar V Kayande Patil, (2012) Disaster Management and Climate Change, Pupl .NDMA,Govt of India,New Delhi.
- 2. John Houghton, (2009), Global Warming- the complete briefing (4th edition): Cambridge University Press p. 438.





### MAHATMA GANDHI UNIVERSITY **KOTTAYAM**

Programme	BSc (Hono	ours) ZOO	LOGY			
Course Name	FOOD AND WATER QUALITY MANAGEMENT					
Type of course	SEC					
<b>Course Code</b>	MG5SEC	ZGY300				
Course Level	300					
Course Summary	Aimed at ensuring the safety & quality of both food & water. Discusses issues like food adulteration and the indiscriminate use of food additives. Delves into the identification & management of spoilage bacteria, along with methods for monitoring & assessing microbial quality. It also explores the regulatory frameworks at both national& international levels that oversee food & water quality, highlighting the responsible agencies entrusted with enforcing these regulations.					
Semester	V		Credits	. 7//	3	Total
Course	Learning	Lecture	Tutorial	Practical	Others	Hours
details	Approach	3	A			45
Pre-requisites, if any	1140	ाया अ	गृतमक	34/11	>	

CO	Expected Course Outcome	Learning	PO
No.	Expected Course Outcome	Domains*	No.
1	Identify various food adulterants & additives and their health implications	U	1
2	Describe the causes and consequences of quality deterioration of food and water	U	3
3	Apply skills in food and water quality analysis	S	6, 10
4	Explain the laws and regulations pertaining to food safety and consumer protection and quality management systems operating at national and international levels.	U	1
5	Analyse the chemical & microbial quality of different categories of food & water	An, S	2, 6

\*Remember (K), Understand (U), Apply (A), Analyse (An), Evaluate (E), Create (C), Skill (S), Interest (I) and Appreciation (Ap)

Module	Units	Course description		CO No.
1		Food adulterants and food additives		
	1.1	Food adulteration  Definition; types-intentional, incidental. Poisonous substances, cheap substitutes, metallic and packaging hazard. Common adulterants and detection methods. General impact on human health.	3	1
	1.2	Food additives  Definition, classification: Preservatives, colourants, flavour enhancers, anti-oxidants, artificial sweeteners and stabilizers, thickening agents, leavening agents, emulsifiers, anti-caking agents and humectants.  Food additives generally recognized as safe (GRAS); toxicology and safety evaluation of food additives.	4	1
	1.3	Food laws & regulations:  Food Safety and Standards Act 2006, Role of Food Safety and Standard Authority of India (FSSAI).  FSS Regulations 2011: Regulations on Contaminants, toxins and residues, FSS Regulations on Food products standards and food additives, FSS Regulations on Packaging and Labeling, Regulations on Approval of non-specified food and food ingredients, 2017.  Consumer protection act 2019.	4	4
	1.4	Quality management: Introduction, Scope, significance & objectives of quality management systems. Good Manufacturing Practices. Hazard Analysis and Critical Control Point (HACCP). Management and certification systems: Role of FDA, FAO, Codex Alimentarius Commission, ISO 2000, FSSC 22000, Agmark, BIS, QCI, NABCB.	5	4

2		Food and water quality analysis	14	
	2.1	Food Spoilage: Introduction, definition, types of spoilage - Physical, chemical and microbial.  Chemical spoilage - Oxidation of fat, Physical spoilage - Browning of fruits and vegetables.	2	5
	2.2	Microbial spoilage of food Factors affecting microbial spoilage of food. Contamination and spoilage of fish and shell fishes, dairy products, fruits and vegetables, meat and meat products. Control measures.	4	5
	2.3	Analysis of spoiled foods  Microbiological analysis of spoiled foods: isolation, total plate count and biochemical tests for the identification of spoilage bacteria (Brief account)	2	3
	2.4	Physico-chemical parameters of water Turbidity, colour, odour, taste, conductivity, pH, acidity, alkalinity, TDS, total hardness, nitrate, phosphate, residual chlorine.	2	2
	2.5	Microbiological quality of water Etiology of water borne diseases (Eg:Typhoid and Cholera). Microbial water quality analysis - most probable number, total coliforms, faecal coliforms, <i>E.coli</i> . BIS specifications for drinking water.	4	2,3
3		Hands on training	15	
	3.1	Detection of adulterants in honey (jaggery, sugar syrup), in milk – tests for urea and starch, in chilli powder, turmeric powder and coriander powder	5	1
	3.2	Detection of castor oil, cotton seed oil and argemone oil in edible oils and detection of adulteration in ghee	3	1
	3.3	Determination of alkalinity, hardness and residual chlorine in water, Microbial analysis of water	6	3
	3.4	Sensory/organoleptic evaluation of fish	1	5
4		Teacher Specific Module		

Teaching and Learning Approach	Classroom Procedure (Mode of transaction)  Lectures, ICT enabled classes, Group discussions, seminar presentations, case studies and activities.
	MODE OF ASSESSMENT  A. Continuous Comprehensive Assessment (CCA)  Theory Total = 25 marks  Quiz, Test Paper, Tests on hands on training
Assessment Types	B. End Semester Examination Theory Total = 50 marks, Duration 1.5 hrs
	Short Essays 5 out of 7 x $4 = 20$ marks Short questions 10 out of 12 x2 = 20 marks Fill in the blanks $10x1 = 10$ marks

- 1. Branen, A.L., Davidson, P.M., Salminen, S. (2001). Food Additives. CRC Book Press. USA.
- 2. Deshpande, SA.S. (2002). Handbook of food toxicology. Marcel Dekker
- 3. Frazier, J., Westhoff D.C. (1988). Food Microbiology. MC Graw Hill, New York
- 4. Harrigan, F.W, (2013). Laboratory Methods in Food Microbiology. Elsevier
- 5. Huub, L.M., Yasmine, M. (2013). Food Safety Management: A Practical Guide for the Food Industry. Academic Press.
- 6. Jay, J.M, Loessner, M.J., Golden D.A. (2005). Modern Food Microbiology. Springer Verlag
- 7. Lewis, R. J. (1990). Food Additives Handbook. Springer New York
- 8. Nielson S. (1994). Introduction to Chemical Analysis of Foods. Jones & Bartlett
- 9. Suri, S., Malhotra, A. 2013. Food science Nutrition and safety. Pearson education



Programme								
Course Name	AQUARI	AQUARIUM FABRICATION AND SETTING						
Type of Course	SEC (fo	r those who	are opting	g Aquacult	ture as Mi	nor)		
<b>Course Code</b>	MG5SEC	ZGY301	JD4					
Course Level	300	300						
Course Summary	most popula multi-bi with its rid to become personnel resources. preparatio	Aquarium Keeping and Aquarium Fish Breeding is one of the most popular and enticing hobbies in the world today. It is in fact a multi-billion dollar industry and needs trained expertise. India, with its rich resources of endemic and unique specimens is slated to become a major player in the field. The country needs trained personnel and expertise in order to utilize its rich potential of resources. The course is aimed at imparting skill in the preparation of varieties of aquaria using the latest materials and techniques available						
Semester	V		Credits		3	Total		
Course Details	Learning	Lecture	Tutorial	Practical	Others	Hours		
	Approach	3	Same	Per 4111		45		
Pre- requisites, if any					HB			

## **COURSE OUTCOMES (CO)**

CO No.	Expected Course Outcome	Learning Domains *	PO No
1	Illustrate the design and construction of home and public aqua-ria	U	1
2	Illustrate the setting and maintenance of aquariums in addition to water quality management.	U	1
3	Management of home as well as commercial aquariums.	Ap	2
4	Develops skills to handle different aquarium equipments.	Ap	1
5	Manage and Maintain Aquascaping and Decorations in an Aquarium	Ap	1

<sup>\*</sup>Remember (K), Understand (U), Apply (A), Analyze (An), Evaluate (E), Create (C), Skill (S), Interest (I) and Appreciation (Ap)

# **COURSE CONTENT Content for Classroom transaction (Units)**

Module	Units	Course description	Hrs	CO No.
1		Introduction to Aquaria	10	
	1.1	Definition of aquarium, scope and history	2	1
	1.2	Fabrication of home aquarium  ACTIVITY: Construction of a Freshwater Aquarium	3	1
	1.3	Design and construction of public fresh water and marine aquaria.	3	1
	1.4	Types of materials used in aquarium fabrication- Suitability, Advantages and Disadvantages	2	1
2		Aquarium Accessories	10	
	2.1	Aeration of water and Types of Aerators	2	2
	2.2	Different kinds of Filters and Lighting	2	2
	2.3	Thermostat for aquaria	2	2
	2.4	Hand nets and other equipments	2	2
	2.5	Aquarium gravels, pebbles, hood and aquarium plants	2	2
3		Aquarium Setting, Maintenance and Trade	25	
	3.1	Site selection for Aquaria	2	2
	3.2	Setting up of fresh water aquarium  ACTIVITY: Set up a Freshwater Home Aquarium	3	2,5
	3.3	Setting up of marine aquarium	3	2
	3.4	Aquascaping- Different styles and Types	2	2
	3.5	Water quality parameters, Cleaning of aquarium, Filtration of Aquarium water: – different types of Filters and Filtration.  ACTIVITY  1. Measurement of water Quality parameters 2. Setting up of a Biofilter and Recirculating System	5	2
	3.6	Nutritional requirements of aquarium fishes, Artificial and Live Feeds for Aquarium Fishes, ACTIVITY: Hatching of Artemia cysts	5	3
	3.7	Present Status of aquarium trade in India and the World.	5	4
4		Teacher specific Module		

**EVALUATION AND ASSESSMENT** 

Teaching and Learning Approach	Classroom Procedure (Mode of transaction) lecturing with ICT, Activities, Transactions
Assessment	MODE OF ASSESSMENT  A. Continuous Comprehensive Assessment (CCA)  Theory Total = 25 marks  Quiz, Test Paper, Tests on hands on training
Types	B. End Semester Examination Theory Total = 50 marks, Duration 1.5 hrs Short Essays 5 out of 7 x 4 = 20 marks Short questions 10 out of 12 x2 = 20 marks Fill in the blanks 10x1 = 10 marks

#### REFERENCES

- 1. John Dawes, 1995. Live bearing Fishes (A guide to their Aquarium care, Biology and Classification) Cassell Pvt., London, 240 pp.
- 2. Lieske, E, Myers, R. 1996. Coral Reef Fishes, Princeton University Press, Prenceton, New Jersey, 400 pp
- 3. Nick Dakin, 1996. The Interpet questions & Answers Manual of the Marine Aquarium. Interpet publishing, 206 pp.
- 4. Walter H. Adey and Karen Loveland, 1998. Dynamic Aquaria Building Living Ecosystems. Academic, Press, New Delhi, 498 pp.
- 5. Sebastian J. Kuravamveli, 2002. The Aquarium Handbook. Amity Aquatech Pvt. Ltd., Cochin 28
- 6. Sundararaj, V. and J.M. Sathish, 2005. Tropical Marine Aquarium. Yegam Publications, Chennai, 144 pp.
- 7. Greg Jennings, 2006. 500 Freshwater aquarium fish: a visual reference to the most popular species hardcover, Firefly Books, Limited, 528 Pages.
- 8. Matthew L. Wittenrich, 2007. The Complete Illustrated Breeder's Guide to Marine Aquarium Fishes Microcosm/TFH (ca), 304 Pages.
- 9. Vincent Hargreaves, 2007. Complete Book of the Freshwater Aquarium: A Comprehensive Reference Guide to
- 10. More Than 600 Freshwater Fish And Plants, Plus How to Set Up And Maintain an Aquarium, Thunder Bay Press, 304 Pages.

#### SUGGESTED READINGS

- 1. Jayashree K. V., Tharadevi C. S., and Arumugam N., (2015) Home Aquarium and Ornamental Fish Culture, Saras Publication, Tamil Nadu, India.
- 2. Training Manual on Freshwater Ornamental Fish Breeding and Aquascaping Techniques (2019), Haridas, H. et al, ICAR-Central Island Agricultural Research Institute, Port Blair, India.
- 3. The Simple Guide to Freshwater Aquariums" by David E. Boruchowitz.



mgu - ugp Syllabus Index



Programme	BSc (Hone	BSc (Honours) ZOOLOGY						
Course Name	MICROBIOLOGY AND BASIC IMMUNOLOGY							
Type of Course	DSC	DSC						
Course Code	MG6DSC	ZGY300	DHI					
Course Level	300	300						
Course Summary	the body's various prostudy of a classification delves in	Equips with a solid understanding of the microscopic world and the body's defence mechanisms, laying the groundwork for various professional paths in the biological sciences. Covers the study of microorganisms. explores their structure, function, classification, & role in various processes. Basic immunology delves into the body's defense mechanisms, examining components like antibodies, antigens, & immune responses.						
Semester	VI	0	Credits		4	Total		
<b>Course Details</b>	Learning	Lecture	Tutorial	Practical	Others	Hours		
	Approach	3	तम् ।	13 1		75		
Pre- requisites, if any			c	2 ////				

## COURSE OUTCOMES (CO) GU - UGP

CO No.	Expected Course Outcome	Learning Domains *	PO No				
1	Classify major groups of microbes.	U	1				
2	Apply skills to isolate, cultivate, and identify microorganisms.	A, S	2				
3	Describe the viral replication, viral cultivation, and morphology of bacteria and viruses.	U	1				
4	Explain the etiology, symptoms, causative organism, modes of transmission and treatment of specific infections.	A	2				
5	Explain the basic concepts of immunology.	A	2				
Rem	Remember(K), Understand(U), Apply(A), Analyse(An), Evaluate(E), Create (C), Skill S), Interest (I) and Appreciation (Ap)						

## **COURSE CONTENT Content for Classroom transaction (Units)**

Module	Units	Course description	Hrs	CO No.
1		Introduction and Methods in Microbiology	16	
	1.1	Scope of microbiology-Mention the relevance of Beneficial and harmful microbes.	1	1
	1.2	A brief description of different types of microbes - Bacteria and Archaea, Fungi, Viruses. Outline classification of microbes.	2	1
	1.3	Microbiome —Principles of microbial ecology and interactions within microbial communities. Human microbiomes, Environmental microbiomes. Microbiome research and its applications.	2	1
	1.4	Sterilization methods and disinfection. Culture media, Culture methods, Culture preservation technique. Staining techniques-Gram staining, Capsule staining	6	2
	1.5	Bacterial nutritional requirements. Microbial growth - Growth curve, Measurement of microbial growth-Direct method (viable count) & indirect method (turbidometry). synchronous growth, batch culture, continuous culture.	5	2
2		A. Microbial Morphology and viral cultivation & B. Infections and Diseases	18	
	2.1	A. Microbial Morphology, Viral Replication and viral cultivation  Bacteria- Size, Shape and arrangement, Ultra structure of bacteria, spheroplast, protoplast.  Virus: morphology - size, structure & shape.  Bacteriophages - T4 Phages & life cycle (Lytic & Lysogenic cycle).  Virions viroids, prions.	8	3
		Viral cultivation - Chick embryo and cell culture methods.		
	2.2	B. Infections and Diseases  Host pathogen interactions. Types of infections- Primary, Secondary and nosocomial infections. Contagious diseases- epidemic, endemic and pandemic Routes of infection-inhalation, ingestion, skin (Direct inoculation), iatrogenic and congenital. Modes of	10	4
		transmission-food, water, air, vectors and carriers.  STDs (HIV), Emerging diseases (Corona Virus eg: SARS - Cov-2, Zika Virus), Re-emerging infections (Tuberculosis), Zoonoses (Rabies, Avian Influenza)		

3		Basic Immunology	11	
	3.1	Cells of the Immune system- (B Cells, T cells, Macrophages, Dendritic cells, Natural Killer cells), Organs of Immune system. Mention Toll-like receptors	3	5
	3.2 Types of Immunity (Innate and Acquired, Passive and Active, Humoral and Cell Mediated)			5
	3.3	Antigens. Factors that influence immunogenicity. Haptens, Adjuvants, Epitopes (T cell and B cell Epitopes), Vaccines, Immunoglobulins - structure (basic only), classes and functions of immunoglobulins. Mention Hypersensitivity.	5	5
4		Practicals	30	
	1	Microbiology lab techniques: Autoclave, Incubator, Oven, Laminar airflow, cotton plugging, sterilization Disinfection.	4	2
	2	Preparation of culture media. Nutrient agar, Nutrient broth	2	2
	3	Culture methods: Streak plating, pour plating	4	2
	4	Viable plate count. (Demonstration)	4	2
	5	Gram Staining, Capsule staining, Fungal Staining	5	2
	6	Hanging drop experiment for motility.	2	2
	7	Identification of Bacterial species – IMViC	4	2
	8	Standard plate count SPC (Demonstration only)	2	2
	9	Antibiotic sensitivity test. (Demonstration)	2	2
	10	Blood typing-ABO	1	5
5		Teacher Specific Module		

Teaching and	Classroom Procedure(Mode of transaction)
Learning Approach	Lecture, Tutorial, Videos, Practicals
	MODE OF ASSESSMENT  A. Continuous Comprehensive Assessment (CCA)  Theory Total = 25 marks: Quiz, Test Papers, seminar  Practical Total = 15 marks: Lab performance, record, Lab Test
Assessment Types	B. End Semester Examination Theory Total = 50 marks, Duration 1.5 hrs Short Essays 5 out of 7 x4=20 marks, Short questions 10 out of 12 x2 =20 marks Fill in the blanks 10x1 =10 marks
	Practical Total = 35 marks, Duration - 2 hrs Record 10 marks, Examination 25 marks: Gram staining – 10 marks, Hanging drop method, Blood grouping, streak plating/pour plating (any 2)– 10 marks spotter identification – 5 marks

- 1. Ananthanarayan, R. (2006). Ananthanarayan and Paniker's Text Book of Microbiology. Orient Blackswan.
- 2. Bertrand, J. C., Caumette, P., Lebaron, P., Matheron, R., Normand, P., & Ngando, T. S. (Eds.). (2015). Environmental microbiology: fundamentals and applications (pp. 659-753). Dordrecht, The Netherlands:: Springer
- 3. Chakraborty, P. (2005). A textbook of microbiology. New Central Book Agency
- 4. Chander, J. (2017). Textbook of medical mycology. JP Medical Ltd.
- 5. Claus, G. W. (1989). Understanding microbes: A Laboratory Textbook for Microbiology. Macmillan.
- 6. Delves, P. J., Martin, S. J., Burton, D. R., & Roitt, I. M. (2017). Roitt's Essential immunology. John Wiley & Sons. diseases: essentials of diagnostic Microbiology. Lippincott Williams & Wilkins.
- 7. Dubey, R. C., & Maheshwari, D. K. (2023). A textbook of microbiology. S. Chand Publishing Education.
- 8. Engelkirk, P. G., & Duben-Engelkirk, J. L. (2008). Laboratory diagnosis of infectious Jordan and William H. Park. The Yale journal of biology and medicine, 72(5), 321.
- 9. Kango, N. (2013). Textbook of microbiology. IK International Pvt Ltd.
- 10. Kumar, S. (2012). Textbook of microbiology. JP Medical Ltd.
- 11. Manoharachary, C., Tilak, K. V. B. R., Mallaiah, K. V., & Kunwar, I. K. (2016). Mycology and Microbiology (A textbook for UG and PG courses). Scientific Publishers.
- 12. Mini K.D. (2020). Microbiology. Zoological Society of Kerala.
- 13. Mossel, D. A. A., Corry, J. E., Struijk, C. B., & Baird, R. M. (1995). Essentials of the Microbiology of Foods: A Textbook for Advanced Studies John Wiley & Sons.
- 14. Parija, S. C. (2023). Textbook of microbiology and immunology. Springer. Pearson.
- 15. Pelczar, M. J., Chan, E. C. S., & Kriec, N. R. (2017). Microbiology. Mc Graw Hill
- 16. Punt, J., Stranford, S., Jones, P. & Owen J. (2013). Kuby immunology (Vol. 27, p. 109). New York: WH Freeman.
- 17. Schlegel, H. G., & Zaborosch, C. (1993).General Microbiology. Cambridge University Press.
- 18. Strick, J. (1999). Evolution of Microbiology as seen in the textbooks of Edwin O. Edwin O. Jordan and William H. Park The Yale journal of biology and medicine 72(5):321-8.
- 19. Tortora G J., Funke B.R. & Case C.L. (2019) Microbiology: an introduction.13th Ed.
- 20. Vasanthakumari, R. (2016). Textbook of microbiology. Wolters kluwer india Pvt Ltd.
- 21. Willey, J. M., Sherwood, L. M., & Woolverton, C. J. (2014). Prescott's Microbiology.

#### SUGGESTED READING

- 1. **Virtual textbook:** Inglis, T. J., Fu, B., & Kwok-Chan, L. (1995). Teaching microbiology with hypertext: first steps towards a virtual textbook. Medical Education, 29(6), 393-396.
- 2. **You Tube Channel** Birth of microbiology :https://youtu.be/uKLrhp4Kw2A?si=D75ytk7SNoLYdgBA
- 3. Virtual labs:
  - a) Virtual amrita laboratories-
  - 1. https://vlab.amrita.edu/?sub=3&brch=73

/वेटाया

- 2. <a href="https://vlab.amrita.edu/index.php?sub=3&brch=76">https://vlab.amrita.edu/index.php?sub=3&brch=76</a>
- b) McGraw-Hill Virtual Lab: online simulations covering microbiology experiments.

https://www.mheducation.ca/higher-education/learning-solutions/virtual-labs

- 4. Interactive websites :BioMan Biozone, PhET Interactive simulations
- 5. **Educational platforms**: Swayam, coursera and edX Platforms offering microbiology courses from reputable universities.
- 6. **Podcasts:** "This week in microbiology (TWiM) podcasts discussing recent developments in the field of microbiology





Programme	BSc (Hon	ours) ZOC	LOGY					
Course Name	PHYSIOLOGY & ENDOCRINOLOGY							
Type of course	DSC	DSC						
<b>Course Code</b>	MG6DSC	ZGY301						
Course Level	300	D M						
Course Summary	Provides an enthralling exploration of human physiology. Learn the mysteries of nutrition, the ways in which food nourishes our bodies, and the multifaceted mechanism of respiration - the inhalation of oxygen that maintains life. Unravel the enigmatic realm of excretion, where the removal of waste preserves the equilibrium of our systems. Uncover the mysteries of movement and feeling by venturing into the realm of muscle and neuron physiology. Know about the secret capabilities of hormones in the endocrine system and how these chemical messengers regulate our physical selves.							
Semester	VI	YTTA	Credits		4	Total		
Course	Learning	Lecture	Tutorial	Practical	Others	Hours		
Details	Approach	ग अम्	तमसन्	A III		75		
Pre- requisites, if any								

## COURSE OUTCOMES (CO) MGU - UGP

CO No.	Expected Course Outcome	Learning Domains*	PO No
1	Describe the structure, functions, and mechanisms of human systems such as the cardiovascular, endocrine, respiratory, and nervous systems.	An	1,2
2	Analyse the physiological underpinnings, mechanisms, and impacts of prevalent health issues such as diabetes, nutritional disorders, cardiovascular ailments, neural disorders, kidney disorders, endocrine disorders, and respiratory disorders.	A	1,2
3	Explain homeostasis and feedback mechanisms, renal physiology, and basic aspects of nutritional science.	An	1,2

4	Investigate the intricate interactions between the nervous system and muscles, the mechanisms governing muscle contractions, and the impact of neuromuscular complexities on human movement and physiological function.	С	1,2
5	Demonstrate skills in analyzing physiological data and evaluating bodily functions.	A, S	2,10

<sup>\*</sup>Remember (K), Understand (U), Apply (A), Analyse (An), Evaluate (E), Create (C), Skill (S), Interest (I) and Appreciation (Ap)

#### **COURSE CONTENT**

# Content for Classroom transaction (Units)

Module	Units	Course description	Hrs	CO No.
1	1	Cardiopulmonary Physiology	12	
	1.1	Overview of circulatory system, Cardiac cycle and cardiac output, Haemostasis: Pathways of blood coagulation		1
	1.2	Cardiovascular diseases: Atherosclerosis, Myocardial infarction, stroke. ECG (brief) Cardiopulmonary resuscitation (CPR)	2	2
	1.3	Overview of respiratory system, Mechanism of breathing: Inspiration and Expiration, Gas exchange in the alveoli, Oxygen and Carbon Dioxide transport, Oxygen-Hemoglobin dissociation curve; Factors affecting the curve.	3	1
	1.4	Neural and chemical control of respiration, Respiratory problems (Hypoxia, Asphyxia, Hypercapnia, Oxygen toxicity, CO poisoning). Respiration in unusual environments (High Altitude, Diving, foetal).	2	1,2
	1.5	Importance of lung capacity and respiratory efficiency.  Breathing exercises: Diaphragmatic Breathing, Pursed lip breathing, and lung expansion techniques, Physical activities and practices to enhance respiratory fitness (very brief account)	2	1
2		A. Nutritional Science & B. Neuromuscular Physiology	17	
	2.1	A. Nutritional Science Introduction to nutrition, balanced diet, RDA, antioxidants, importance of dietary fibre and water.	2	3

		D: 1 VI D I: 1		
		Disorders: Ulcer, Bulimia nervosa, anorexia nervosa, irritable bowel syndrome. obesity.		
		BMI.		
		Digestion, absorption, and assimilation of		
	2.2	carbohydrates, proteins, and lipids	4	3
		B. Neuromuscular Physiology		
		Types of neurons, mechanism of nerve impulse		
		conduction, neuromuscular junction, synaptic	5	4
		transmission, types of neurotransmitters	3	4
		Neural disorders: Dyslexia, Parkinson's,		
		Dementia, Alzheimer's, Schizophrenia Ultrastructure of striated muscle, mechanism of		
		muscle contraction: Sliding filament theory, role		
		of ATP in muscle contraction. Electrophysiology		
		of muscle contraction,	6	4
		Muscle twitch, summation, fatigue, treppe, tetanus.		
		Cori cycle, Rigor mortis.		
3		A. Renal Physiology & B. Endocrinology	16	
	3.1	A. Renal Physiology		
		Structure of nephron, mechanisms of urine	2	2
		formation: glomerular ultrafiltration, tubular reabsorption, tubular secretion, countercurrent	3	3
		exchange		
	3.2	Kidney disorders: glomerular nephritis,		
	3.2	pyelonephritis, kidney stones, dialysis, kidney	3	2
		transplantation (brief account)		
	3.3	Role of kidney in homoeostasis	1	3
	3.4	B. Endocrinology	1	1
		Hormone - classification and mechanism of action	1	1
	3.5	Major endocrine glands, their secretions,		
		functions, and disorders (Hypothalamus, pituitary,	7	1
		pineal gland, thyroid, parathyroid, islets of Langerhans, adrenal gland, gonads)	ŕ	
	3.6	Homoeostasis and feedback mechanisms	1	1
4	3.0	Practical	30	1
т -	1	Estimation of the RBC count of blood.	30	5
	2	Estimation of the WBC Count of blood.		5
	3	Estimation of hemoglobin content.		5
	4	Determination of bleeding time.		5
	5	Determination of clotting time.		5
	6	Determination of erythrocyte sedimentation rate		5
	U	(ESR).		3
	7	Determination of heart rate, pulse rate and blood		5
		pressure using sphygmomanometer		

	8	Analyze the effect of different concentrations of NaCl solution on RBC	5
	9	Study of endocrine glands	5
5		Teacher Specific Module	

Teaching and Learning Approach	Classroom Procedure (Mode of transaction) lecturing with ICT
	MODE OF ASSESSMENT A. Continuous Comprehensive Assessment (CCA) Theory Total =25 marks Quiz-, Test Papers, seminar Practical Total = 15 marks Lab performance, record, Lab Test
Assessment Types	B. End Semester Examination Theory Total = 50 marks, Duration 1.5 hrs Short Essays 5 out of 7 x4=20 marks; Short questions- 10 out of 12 x2 =20 marks Fill in the blanks 10x1 =10 marks  Practical Total = 35 marks - Duration - 2 hrs Record 10 marks, Examination 25 marks: Estimation of RBC/WBC count - 15 marks Estimation of Haemoglobin content/ ESR - 6 marks Spotter identification - 4 marks

#### **REFERENCES**

1. Barrett, K. E., Barman, S. M., Boitano, S., & Reckelhoff, J. F. (2018). Ganong's Physiology Examination and Board Review [Access Medicine].

MGU - UGP

- 2. Barrington, E. J. W. (1975). General and Comparative Endocrinology. Oxford, Clarendon Press.
- 3. Bentley, P. J. (1998). Comparative Vertebrate Endocrinology. Cambridge University Press.
- 4. Best, R., & Taylor, N. (1989). Physiological basis of medical practice.
- 5. Chatterjee, C. C. (2019). Human Physiology, Vol I & II. CBS Publishers & Distributors
- 6. Drake, R., Vogl, A. W., & Mitchell, A. W. M. (2017). Gray's Basic Anatomy [R2 Digital Library eBook].
- 7. Eckert, R., & Randall, D. (2020). Animal Physiology: Mechanism &

- Adaptations. CBS Publications.
- 8. Ganong, W. F. (2005). Review of Medical Physiology. McGraw-Hill.
- 9. Gupta, A., & Tamai, M. (Eds.). (2021). Grasping Hand [EBSCO eBook].
- 10. Guyton. (2006). Textbook of Medical Physiology. Saunders.
- 11. Hadley, M. E. (2000). Endocrinology (5th ed.). Prentice Hall.
- 12. Jacobs, Lippincott Williams and Wilkins Staff. (Year). Pathophysiology [EBSCO eBook].
- 13. John Wiley & Toy, E. C., Cleary, L. J., Papasakelariou, C., & Ross, L. M. (2008). Case Files: Anatomy. EBSCO eBook.
- 14. Joshi. (1992). Nutrition and Dietetics. Tata McGraw-Hill.
- 15. Knut Schmidt Nilesen. (2007). Animal Physiology Adaptation and Environment (5th ed.). Cambridge University Press.
- 16. Loukas, M. (2012). Gray's Anatomy [R2 Digital Library eBook].
- 17. Mackenna, B. R., & Callander, R. (1997). Illustrated physiology. Churchill Livingstone.
- 18. Martin, C. R. (1985). Endocrine Physiology. Oxford University Press.
- 19. Merrill, G. F. (2021). Our Intelligent Bodies [EBSCO eBook].
- 20. Practical workbook of Human Physiology by K. Srinageswari and Rajeev Sharma, Jaypee brother's medical publishers, New Delhi.
- 21. Prosser and Brown.(1962) Comparative Animal Physiology:, W. B. Saunders Co., West Washington Square, Philadelphia 5.
- 22. Sarada Subramanyam, & K. Madhavankutty. (2014). Textbook of Human Physiology. S. Chand & Co Ltd.
- 23. Textbook of Practical Physiology by C.L. Ghai, Jaypee brother's medical publishers, New Delhi.
- 24. Williams, R. H. (2003). Textbook of Endocrinology. W.B. Saunders.

#### SUGGESTED READING

- 1. Kibble, J. D. (2020). Big Picture Physiology: Medical Course [Access Medicine].
- 2. Marshall, P., Gallacher, B., Jolly, J., & Rinomhota, S. (2017). Anatomy and Physiology for Healthcare. EBSCO eBook.
- 3. Morton, D. A., Foreman, K. B., & Albertine, K. H. (2018). Big Picture: Gross Anatomy, Medical Course & Step 1 Review [Access Medicine].
- 4. Netter, F. H. (2014). Atlas of Human Anatomy. R2 Digital Library eBook.



Programme	BSc (Honours) ZOOLOGY							
Course Name	REPRODUCTIVE BIOLOGY AND TERATOLOGY							
Type of Course	DSE							
Course Code	MG6DSEZ	MG6DSEZGY300						
Course Level	300	300						
Course Summary	defects in de biology to	This Course aims to give an idea about the development process, defects in development and the techniques applied in reproductive biology to rectify the developmental defects which can be an added milestone to the fertility related medicinal filed.						
Semester	VI		Credits	155	4	Total		
Course details	Learning	Lecture	Tutorial	Practical	Others	Hours		
course uctains	Approach 3 1					75		
Pre-requisites if			111					
any	11200	77 3771	e6.1136_4	1000				

## **COURSE OUTCOMES (CO)**

CO No.	Expected Course Outcome	Learning Domains *	PO No
1	Explain the basic concepts and theories in Reproductive biology.	U	1
2	Describe the different developmental stages in animals.	U	3
3	Analyse various techniques in prenatal diagnostics and assisted reproduction.	An, A	3
4	Differentiate the concepts of Experimental embryology	U	1
5	Compare teratogens, their effects and other common developmental defects.	An	2

<sup>\*</sup>Remember (K), Understand (U), Apply (A), Analyse (An), Evaluate (E), Create (C), Skill (S), Interest (I) and Appreciation (Ap)

## **COURSE CONTENT**

## **Content for Classroom transaction (Units)**

Module	Units	Course description (Theory)		CO No.
1		Reproductive Biology		
1.1		Introduction to Reproductive biology, Definition, Theories of development- Preformation theory, Theory of Epigenesis, Recapitulation theory, Germplasm theory, Mosaic theory and Regulative theory	2	1
	1.2	Patterns of development – Oviparity, Ovo-viviparity and Viviparity	1	1
	1.3	Gonads - anatomy of testis and ovary, spermatogenesis, oogenesis, gonadal hormones and their functions. Hormonal control of human reproduction - Female reproductive cycles (Oestrous cycle, Menstrual cycle). Structure of mammalian sperm and egg, Pregnancy, Types of placenta, parturition and lactation.	7	1
	1.4	Early Embryonic development  Egg types: Classification of eggs based on the amount, distribution and position of yolk. Mosaic and regulative, cleidoic and non-cleidoic eggs. Polarity and symmetry of egg.  Fertilization: Mechanism of fertilization- (Encounter of spermatozoa and Ova, Approach of the Spermatozoon to the Egg, Acrosome Reaction and Contact of Sperm and Ovum, capacitation of sperm, Activation of Ovum, Migration of Pronuclei and Amphimixis), Significance of fertilization, Polyspermy.  Parthenogenesis- Different types and significance.	5	2
	1.5	Developmental patterns with special reference to frog and chick  Blastulation: Morula, blastula formation, types of blastula with examples.  Fate maps: Concept of fate maps, construction of fate maps (artificial and natural), structure of a typical chordate fate map. Significance of fate map.  Gastrulation: Major events in gastrulation. Morphogenetic cell movements. Influence of yolk on gastrulation. Concept of germ layers and derivatives.	7	2

2		Prenatal diagnostic techniques Assisted Reproductive Techniques	10	
	2.1	Invasive techniques: Amniocentesis, Chorionic villi sampling, Alfa fetoprotein test, cordocentesis, Foetoscopy, fetal tissue biopsy, Maternal serum beta-HCG. Non-invasive techniques: Ultra sound scanning, MRI, Cell free fetal DNA	4	3
	2.2	Assisted Reproductive Techniques: <i>In vitro</i> fertilization (IVF) and Embryo transfer (ET), ZIFT, GIFT, ICSI TET in detail	6	3
3		Experimental embryology & Teratology	13	
	3.1	Spemann's constriction experiments, Organizers and embryonic induction. Embryo transfer technology, cloning.	5	4
	3.2	Significance of model organisms (Caenorhabditis elegans, Danio rerio and Mus musculus) in embryological studies (brief account).	2	4
	3.3	Teratology: Teratogenesis, Teratogenic agents [Physical (Radiations), Chemical (Environmental toxins and drugs), Biological (infectious agents)], Teratogenic mechanisms- Genetic mutations, cellular processes and physiological disruptions).	3	5
	3.4	<b>Developmental defects</b> : Prenatal death (miscarriage and still birth). Intrauterine Growth Retardation (IUGR).	3	5
4		Practical	30	
	1	Calculation of gonado-somatic index of fish.	4	3
	2	Male and female reproductive organs in a teleost fish	3	2
	3	Study of placenta – pig and man.	2	2
	4	Study of permanent slides of blastula of frog and chick	3	2
	5	Study of permanent slides of gastrula of frog and chick	3	2
	6	Study of permanent slides of 18 hour, 24 hour, 33 hour and 48 hour chick embryo.	4	2
	7	Candling of eggs	1	3
	8	Study of chick development using live eggs – Vital staining-Window method (Demonstration)	3	2,3
	9	Blastoderm mounting and age determination of chick embryo (18hr/ 24hr/ 33 hr/ 48 hr/ 72 hr) using vital stains.	7	2,3
5		Teacher Specific Module		

Teaching and Learning Approach	Classroom Procedure(Mode of transaction) Lecture, Tutorial (Videos, Practicals)
Assessment Types	MODE OF ASSESSMENT  A. Continuous Comprehensive Assessment (CCA) Theory Total =25 marks: Quiz-, Test Papers, seminar  Practical Total = 15 marks: Lab performance, record, Lab Test  B. End Semester Examination Theory Total = 50 marks, Duration 1.5 hrs Short Essays 5 out of 7 x4=20 marks, Short questions- 10 out of 12 x2 =20 marks, Fill in the blanks - 10x1 =10 marks
	Practical Total = 35 Marks, Duration - 2 hrs Record - 10 marks, Examination - 25 marks: Dissection and display - 15 marks Calculation of Gonadosomatic index/candling of eggs-6 marks Spotter identification - 4 marks

- 1. Anthony S. Fauci, Eugene Braunwald, Dennis L. Kasper, Stephen L. Hauser, Dan L. Longo, J. Larry Jameson and Joseph Loscalzo; 2008; Harriosns Principles of Internal Medicine; Chruch Livingston 17th Ed.
- 2. Balinsky B.I.; 1981 An Introduction to Embryology, W.B. Saunders and Co.
- 3. Berril, N.J. and Karp, G.; 1986. Developmental biology, Mc Graw Hills
- 4. Dutta 2007 Obstetrics, Church Livingston 17 Ed
- 5. Majumdar N. N (1985) Vertebrate Embryology; Tata McGraw-Hill, New Delhi
- 6. Melissa A Gibbs, 2006; A Practical Guide to Developmental Biology, Oxford university press (Int. student edition)
- 7. Scott F. Gilbert; 2003; Developmental biology; Sinauer Associates Inc., U.S.; 7th Revised edition.
- 8. Taylor D J, Green NPO & G W Stout. (2008) Biological Science 3rd edition. Cambridge university press.
- 9. Vijayakumaran Nair, K. & George, P. V. 2002. A Manual of Developmental Biology, Continental publications, Trivandrum



Programme	BSc (Hono	urs) ZOO	LOGY					
Course Name	ZOOGEOGRAPHY AND EVOLUTIONARY BIOLOGY							
Type of Course	DSE	DSE						
Course Code	MG6DSEZGY301							
CourseLevel	300							
Course Summary	distribution	Uncover the mysteries of evolution, unravel the geographical distribution of species, and journey through the fossilized record of Earth's evolutionary tapestry.						
Semester	VI	4	Credits		4	Total		
Course	Learning	Lecture	Tutorial	Practical	Others	Hours		
Details	Approach	4	ZAY!			60		
Pre- requisites, if any	Tac.	या अर	तम्	[W 6]				

	Learning Domains*	PO No
Explain the origin of earth and life.	U	1,2,7,10
Discuss the patterns and factors affecting the distribution of animals on earth.	U	1, 2,3
Describe the concept of evolution.	U	2,3, 10
Extrapolate evolutionary mechanisms.	A	1, 2, 10
Analyse the central role of fossils in evolution.	An	1,2, 3
	Describe the concept of evolution.	distribution of animals on earth.  Describe the concept of evolution.  Extrapolate evolutionary mechanisms.  A

<sup>\*</sup>Remember (K), Understand (U), Apply (A), Analyse (An), Evaluate (E), Create (C), Skill (S), Interest (I) and Appreciation (Ap)

### **COURSE CONTENT**

## **Content for Classroom transaction (Units)**

Module	Units	Course description	Hrs	CO No.
1		Zoogeography	20	
	1.1	Introduction to Zoogeography Historical Biogeography Origin of oceans and continents, Plate tectonics – continental drift theory, rift valley, African great rift and its consequences- (recent trends)	4	1
	1.2	Dispersal & Migration  Types and means of animal distribution, Factors affecting animal distribution.; Types of animal distribution,; Insular fauna – oceanic islands and continental islands with examples	8	2
	1.3	Zoogeographic realms Different Zoogeographical realms-Palearctic, Nearctic, Neotropical, Ethiopian, Oriental, Australian- with their sub regions - their boundaries, physical characteristics, climatic conditions, vegetation and fauna. Wallacea and its fauna; Zealandia ACTIVITY: Locating on the world map, zoogeographical realms and the animals endemic	6	2
	1.4	Biogeography of India Topographic features and Zoogeography, Western Ghats and its fauna and conservation measures	2	2
2		Theories and genetic basis of organic evolution	14	
	2.1	Evolution of life- origin & theories  Brief account of Origin of Earth, Theory of origin life - biochemical origin- by Oparin and Haldane.  Urey Miller experiment  Lamarckism - Critical analysis of Lamarck's propositions  Weisman's germplasm theory, Mutation theory  Darwinism-Critical analysis of Darwinism  Neo Darwinism  Synthetic Theory of Evolution(brief account only)  Neutral theory of molecular evolution by Kimura	9	1,3

	<u> </u>		1	
	2.2	Genetic basis of organic evolution		
		Genetic basis of variation, population genetics		
		Hardy Weinberg law-gene pool, gene frequency,	5	3
		gene flow.		
		Factors affecting gene frequencies		
3		Mechanism of evolution	17	
	3.1	Isolating Mechanisms		
	3.1	Types of isolating mechanisms-Geographic		
		isolation (mention examples) and Reproductive	3	4
		isolation.		4
		Role of isolating mechanisms in evolution		
	2.2	Species and Speciation		
	3.2	Species concept, subdivisions of species- sibling		
		species, deme, cline, semi species, sub-species.		
		Speciation: Types of speciation, Phyletic speciation	8	4
		(autogenous and allogenous transformations), True		
		speciation, Instantaneous and gradual speciation,		
		allopatric and sympatric speciation.		
	2.2	Nature of Evolution		
	3.3	Microevolution, Macroevolution Mega evolution,		
		Adaptive radiation – process, causes, types		
		(Darwin's finches, adaptive radiation in placental	6	
		mammals).		4
		Punctuated equilibrium vs Gradualism		
		Homologous and analogous structures		
4		Palaeontology	9	
	4.1	Fossils & Fossilization		
	4.1	Definition and scope of Palaeontology		
		Types of Fossilization, Types of fossils,	1	5
		microfossils, Index fossils, trace fossils and living	4	3
		fossils, Transitional fossils		
		Dating of fossils		
	4.2	Trends in Evolution		
		Convergent evolution. Co-evolution.		
		Mass extinction.		
		Geological Time Scale: Major events in different	5	5
		stages with special reference to connecting links		3
		and fossils in human evolution (brief reference to		
		African origin on modern man- Mitochondrial Eve		
		and Y chromosomal Adam).		
5		Teacher Specific Module		
<u> </u>	l	<u>I</u>	İ	

Teaching and Learning Approach	Classroom Procedure (Mode of transaction) Lecturing, Tutorial, ICT Enabled Learning. Experiential learning.
	MODE OF ASSESSMENT  A. Continuous Comprehensive Assessment (CCA)  Theory Total =30 marks  Quiz, Test Papers, Seminar, Activity
Assessment Types	B. End Semester Examination Theory Total = 70 marks, Duration 2 hrs Short Essays 8 out of 10 x 4 = 32 marks Short questions- 14 out of 16 x2 = 28 marks Fill in the blanks -10x1 = 10 marks

- 1. Bell, G. (1996). Selection: The Mechanism of Evolution. Chapman & Hall
- 2. Bernal, J.D. (1969). The Origin of Life. Weidenfeld and Nicolson, London
- 3. Darlington, P.J. The Zoogeography: The geographical distribution of animals. Wiley Publication, New York.
- 4. Hall, B.K. and Hallgrimson, B. (2008). Evolution IV Edition. Jones and Barlett Publishers.
- 5. Hobbs, C.L. Zoogeography. Ayer co pub; Reprint Edition.
- 6. Stearus, S. and Hoeksra, R. (2000). Evolution: An Introduction. OUP, USA
- 7. Tiwari, S. Readings in Indian Zoogeography (vol.1) Today & Tomorrow printers & Publishers



Programme	BSc (Hono	BSc (Honours) ZOOLOGY				
Course Name	FUNDAM	FUNDAMENTALS OF PARASITOLOGY				
Type of Course	DSE					
<b>Course Code</b>	MG6DSEZ	MG6DSEZGY302				
Course Level	300	300				
Course Summary	dynamic recourse offe bases of im	A broad and multi-disciplinary approach to the complex and dynamic relationships between parasites and their hosts. This course offers an overview of the biological and epidemiological bases of important parasitic diseases and an understanding of the impact of parasitic diseases on endemic communities.				
Semester	VI	M	Credits		4	Total
Course	Learning	Lecture	Tutorial	Practical	Others	Hours
Details	Approach	4	DAVA	·//		60
Prerequisites, if any		1	111	- 1000		

## **COURSE OUTCOMES (CO)**

CO No.	Expected Course Outcome	Learning Domains*	PO No
1	Explain the fundamentals of host-parasite interactions, adaptations, and parasitism.	U	1,2
2	Describe the morphology, life cycle, pathogenicity, preventative measures, and control strategies of parasitic protists, nematodes, Platyhelminthes, and arthropods.	A	2
3	Identify parasitic vertebrates.	U	2
4	Demonstrate techniques used in molecular diagnosis and clinical parasitology.		
5	Determine career options in parasite research and the medical sciences.	A	2

\*Remember (K), Understand (U), Apply (A), Analyze (An), Evaluate (E), Create (C), Skill (S), Interest (I) and Appreciation (Ap)

### **COURSE CONTENT**

## **Content for Classroom transaction (Units)**

Module	Units	Course description		CO No.
1		Parasites – An introduction	8	
	1.1	Parasites, parasitoids, host, zoonosis, Origin and evolution of parasites, Basic concept of Parasitism, Symbiosis, Phoresy, commensalisms and mutualism, Host-parasite interactions, and adaptations.		1
2		Parasitic Protists and Parasitic Platyhelminthes	19	
	1.2	Parasitic Protists Study of morphology, life cycle, pathogenicity, prophylaxis and control measures of Entamoeba histolytica, Giardia intestinalis, Leishmania donovani, Toxoplasma gondii	10	
	2.2	Parasitic Platyhelminthes Study of morphology, life cycle, pathogenicity, prophylaxis and control measures of <i>Fasciolopsis</i> buski, Diphyllobothrium latum, Hymenolepis nana ACTIVITY: Isolation, observation and documentation of trematode larval stages.	9	2
3		Parasitic Nematodes, arthropods and vertebrates	18	
	3.1.	Parasitic Nematodes Study of morphology, life cycle, pathogenicity, prophylaxis and control measures of Ascaris lumbricoides, Ancylostoma duodenale, Brugia malayi, Trichinella spiralis Nematode plant interaction; Gall formation	10	
	3.2.	Parasitic Arthropods Biology, importance and control of Ticks (Soft tick Ornithodoros, Hard tick Ixodes), Mites (Sarcoptes), Lice (Pediculus). Flea (Xenopsylla), Bug (Cimex), Parasitoid (Wasps)	5	2,3
	3.3	Parasitic Vertebrates Cookicutter Shark, Hood Mocking bird and Vampire bat and their parasitic behavior and effect on host	3	
4		Molecular diagnosis & clinical parasitology	15	

	4.1	General concept of molecular diagnosis for parasitic infection Advantages and disadvantages of moleculardiagnosis Fundamental techniques used in molecular diagnosis of endoparasites Immunoassay or serological techniques for laboratory diagnosis of endoparasites on the basis of marker molecules (Giardia intestinalis, E. coli, Entamoeba Histolytica, Leishmania donovani). Malarial parasite using ELISA, RIA, Counter Current Immunoelectrophoresis (CCI), Complement Fixation Test (CFT), PCR, DNA, RNA probe	4
5		Teacher Specific Module	

Teaching and Learning Approach	Classroom Procedure (Mode of transaction) Lecturing, Tutorial, ICT Enabled Learning. Experiential learning.
Assessment Types	MODE OF ASSESSMENT  A. Continuous Comprehensive Assessment (CCA)  Theory Total = 30 marks  Quiz, Test Papers, Seminar/Activity report
	B. End Semester Examination  Theory Total = 50 marks, Duration 1.5 hrs  Short Essays 8 out of 10 x4=32 marks  Short questions- 14 out of 16 x2 = 28 marks  Fill in the blanks 10x1 = 10 marks

# Syllabus Index

- 1. Ahmed, N., Dawson, M., Smith, C. and Wood, Ed. (2007) Biology of Disease. Taylor and Francis Group.
- 2. Arora, D. R and Arora, B. (2001) Medical Parasitology. II Edition. CBS Publications.
- 3. Chatterjee K.D. (2009). Parasitology: Protozoology and Helminthology. XIII Edition, CBSnP.
- 4. Gunn, A. and Pitt, S.J. (2012). Parasitology: An Integrated Approach. Wiley Blackwell.
- 5. Meyer, Olsen & Schmidt's Essentials of Parasitology, Murray, D. Dailey, W.C. Brown Publishers.

- 6. Noble, E. R. and G.A.Noble (1982) Parasitology: The biology of animal parasites. V th Edition, Lea &Febiger.
- 7. Paniker, C.K.J., Ghosh, S. [Ed] (2013). Paniker's Text Book of Medical Parasitology. Jaypee, New Delhi.
- 8. Roberts, L.S and Janovy, J. (2009). Smith & Robert's Foundation of Parasitology. 8th Ed.. McGraw Hill.

#### SUGGESTED READINGS

- 1. Bogitsh, B. J. and Cheng, T. C. (2000). Human Parasitology. 2<sup>nd</sup> Ed. Academic Press, New York.
- 2. Chandler, A. C. and Read. C. P. (1961). Introduction to parasitology, 10<sup>th</sup> ed. John Wileyand Sons Inc.
- 3. Cheng, T. C. (1986). General Parasitology. 2nd ed. Academic Press, Inc. Orlando. U.S.A.
- 4. Schmidt, G. D. and Roberts, L. S. (2001). Foundation of Parasitology. 3<sup>rd</sup> ed. McGrawHill Publishers.
- 5. Schmidt, G. D. (1989). Essentials of Parasitology. Wm. C. Brown Publishers.
- 6. John Hyde (1996) Molecular Parasitology Open University Press.
- 7. Joseph Marr J and Miklos Muller (1995) Biochemistry and Molecular Biology of Parasites 2<sup>nd</sup> Edn A P.

mgu - ugp Syllabus Index



Programme	BSc (Honours) ZOOLOGY						
Course Name	RESPON	RESPONSIBLE TOURISM					
Type of Course	SEC	SEC					
Course Code	MG6SEC	MG6SECZGY300					
Course Level	300						
Course Summary	Responsibility drives sustainability. Responsible Tourism is about making better places for people to live in and better places for people to visit. This course explores the principles and practices essential for responsible tourism including sustainable tourism focusing the inclusiveness of the local people, eliminating poverty, generating job opportunities, preserving cultural heritage and conserving natural resources.						
Semester	VI	Cred	lits		3	Total	
CourseDetails	Learning Approach	Lecture 3	Tutorial 	Practical	Others	Hours 45	
Pre-requisites, if any	7490	-413 31	5 cm /s	Fc		43	

## COURSE OUTCOMES (CO) GU - UGP

CO No.	Expected Course Outcome	Learning Domains*	PO No
1	Identify and describe the core concept of tourism and its impact on the environment.	R	1,3
2	Manage the key factors of responsible tourism and implement strategies to make the tourism sector profitable.	C	1,2,3,5,
3	Facilitate destination management and responsible tourist behaviour.	A	1,2,3,5, 6
4.	Integrate policies to promote responsible tourism.	An	1,2,3,6
5.	Choose instruments to implement responsible tourism.	E	1,2,3,4
*Dan	tourism.	_	

\*Remember (K), Understand (U), Apply (A), Analyse (An), Evaluate (E), Create (C), Skill (S), Interest (I) and Appreciation (Ap)

## **COURSE CONTENT**

## **Content for Classroom transaction (Units)**

Module	Units	Course description	Hrs	CO No.
1		Introduction to Responsible Tourism(RT) & Responsible Tourism Practices	15	
	1.1	Introduction Tourism - Positive & Negative impacts . Types of Tourism	2	1
	1.2	Why Responsible Tourism? Principles & Practices of RT. Benefits- Ecosystem benefits, Tourism industry, tourist & host communities of the locality.	3	3
	1.3	Pillars of Responsible Tourism and their roles–environmental, social, economic, cultural.	3	2
	1.4	Responsible Tourism Practices Green & Sustainable Tourism Practices - Environment conservation; culture & heritage preservation; Inclusiveness of local community, minimize waste production, recycle & reuse of waste water, Reduce carbon footprint.	7	3
2		Responsible Tourism Management	14	
	2.1	Concept of Destination Management-Responsible action to address the social, economic and environmental issues affecting the sustainability that arise in destinations. Destination Management organizations (DMO) –Vision, Functions, Responsibilities.	4	3
	2.2	Tourist management strategies. Responsible Tourist Guidelines- Responsible behavior including responsible travelling, respecting different cultures, visiting heritage sites with a clear understanding of rules and regulations, and making purchase or usage decisions without generating waste	4	2
	2.3	Implementation of Green tourism in hospitality management	2	2
	2.4	Responsible & Sustainable tourism spots in Kerala: Thenmala, Wayanad, Thekkady, Aymanam, Maravanthuruthu.	4	2
3		A. Policies to promote Responsible Tourism & B. Instruments for RT	16	
	3.1	A. Policies to promote Responsible Tourism National strategies for: Sustainable tourism, Ecotourism, National Tourism Policy, Swadesh Darsan Scheme Policies for States,	4	4

		Kerala Tourism Policy		
		Ţ		2
	3.2	Strategies for RT promotion:	6	3
		Environmental Sustainability,		
		Biodiversity,		
		Economic Sustainability,		
		Socio-Cultural Sustainability;		
		Criteria for accreditation of Sustainable Tourism:		
		Environmental impact		
		Social policy		
		Capacity Building and Governance.		
	2.2	Instruments for RT:	6	2, 5
	3.3	Monitoring the Sustainability indicators.		
		Identifying the limits of tourism:		
		Geographic,		
		Economic.		
		Voluntary & Supporting Instruments:		
		Voluntary - Guidelines and codes of conduct;		
		Reporting and auditing; Voluntary		
		certification		
		Supporting - Infrastructure provision and		
		management; Capacity building		
		Implementation instruments for successful RT:		
		Selection of location		
		Land use, balance between environmental		
		protection and conservation.		
		ACTIVITY:		
		1. Pick up two responsible tourism practices and		
		present them before the class.		
		2. Conduct a survey on the award winners in the		
		Responsible Tourism sector locally for the past		
		<u> </u>		
		2 years and prepare the case study report.		
		3. Identify an unpopular tourist spot and formulate strategies to revive and turn it to		
		successful		
		4. Conduct any one field trip to tourist		
	'	destinations and prepare report on its		
		functioning.		
		Information to be collected during field trip:		
		Visit to a hospitality enterprise (hotel, restaurant,		
		travel agency etc) and discussion with the		
		managers and employers about the sustainability		
		innovations, products and technologies used by		
		the company (e.g. renewable energy sources, bio		
		energy, growing own fruits and vegetables, use of		
		natural construction materials or organic		
		household detergents and waste management).		
		(Minimum 4 days for all the 4)		
4				
4		Teacher Specific Module		

Teaching and Learning	Classroom Procedure (Mode of transaction)
Approach	Lecture, group interaction, seminar presentations
	MODE OF ASSESSMENT
	A. Continuous and comprehensive assessment (CCA) Theory Total =25 marks
	Case study report & Presentation, Test Papers, Field study reports
Assessment	B. End Semester Examination
Types	Theory Total = 50 marks, Duration 1.5 hrs
	Short Essays 5 out of 7 $x4 = 20$ marks
	Short questions-10 out of $12 \times 2 = 20$ marks
	Fill in the blanks $-10x1 = 10$ marks

- 1. Anukrati S. (2019). Sustainable Tourism & Development, Apple Academic Press.
- 2. Fennell, D., and Malloy, D., (2007). Codes of Ethics in Tourism. Practice, Theory, Synthesis. Clevedon: Channel View Publications.
- 3. Goodwin, H. (2011). Taking responsibility for tourism. Oxford: Goodfellow Publishers Ltd.
- 4. Goodwin, H., and Francis, J., 2003. Ethical and responsible tourism: Consumer trends in the UK, Journal of Vacation Marketing 9 (3) pp. 271–284.
- 5. Goodwin, Harold. (2014), Responsible Tourism and the Green Economy, Green Growth & Travelism, p.133
- 6. Hall, D., and Brown, F., 2006. Tourism and Welfare. Ethics, Responsibility and Sustained Well-being. Wallingford: CAB International.
- 7. Harrison, L., and W. Husbands 1996 Practicing Responsible Tourism. New York: Wiley.
- 8. Husbands, W. & Harrison, C. 1996. Practicing responsible tourism. Toronto: John Wiley & Sons, Inc.
- 9. J. Policy Res. Tour. Leis. Events, (2012) Responsible tourism and sustainability: the case of Kumarakom in Kerala, India 4 (3) pp. 302-326.
- 10. Jarvie, L. 1993. Trends and Challenges in Developing Responsible Tourism. Proceedings of the 5th PATA Adventure Travel and Ecotourism Conference.
- 11. Parikshat Singh Manhas 2010. Sustainable & Responsible tourism.PHI Publishers.
- 12. Romila Chawla, (2005). Responsible Tourism, Sonali Publications.



Programme						
Course Name	ARTIFICIAL FISH FEED PREPARATION					
Type of Course	SEC (for the	SEC (for those who are opting Aquaculture as Minor)				
Course Code	MG6SECZGY301					
Course Level	300	371.11	27			
Course Summary	This course mainly focus on introduction to feed requirements of Fish, Raw materials for artificial fish feed, Feed Formulation Techniques, Types of feeds and measurement of calorific value, Feed Manufacturing equipments, additives and supplements.					
Semester	VI		Credits	12/1	3	Total
Course	Learning	Lecture	Tutorial	Practical	Others	Hours
Details	Approach	3	17.	///		45
Pre-requisites, if any	110	TTA	YAN		•	

विद्यया अमृतमः

## **COURSE OUTCOMES (CO)**

CO No.	Expected Course Outcome	Learning Domains *	PO No
1	Understanding aquaculture Feed and its significance.	UC	1,2
2	Identifying nutritional needs of various fish species	A	1,2
3	Exploring primary ingredients for fish feed	An	1.2
4	Understanding essential nutrients for fish growth and health. Acquire skills of various manufacturing process like extrusion, grinding pelleting etc, Evaluating the nutritional balance of the various artificial feeds.	U, E	1,2
5	Understanding the role of probiotics and prebiotics in fish nutrition. Understanding the purpose and types of additives.	U, E	1,2
6	Develop fundamental skills in the preparation of artificial feeds	A,S	2,10

\*Remember (K), Understand (U), Apply (A), Analyse (An), Evaluate (E), Create (C), Skill (S), Interest (I) and Appreciation (Ap)

# **COURSE CONTENT Content for Classroom transaction (Units)**

Module	Units	Course description	Hrs	CO No.
1		Introduction to Feed Requirements of Fish		
	1.1	Nutritional needs of various fish species , Basics of fish feed composition	3	1
	1.2	Economic significance feed usage in Aquaculture, environmental considerations regarding fish feed in aquaculture.	3	1
	1.3	Feed Conversion Ratio (FCR), Food Efficiency Ratio(FER)	3	1
	1.4	Factors affecting digestibility, immunostimulants, growth promoters, preservatives.	3	1
2		Raw Materials for Artificial Fish Feed Preparation and Feed Formulation Techniques	15	
	2.1	Raw materials of plant origin, raw materials of animal origin, non conventional materials  ACTIVITY: Identification of Feed Ingredients of Plant and Animal Origin	3	2
	2.2	Protein and amino acid requirement, carbohydrate and lipid requirement, Essential fatty acids, Non protein nitrogen sources. Vitamin and mineral requirements, vitamin C for fish and shell fishes	3	2
	2.3	Principles of feed formulation – Pearson's square method, Linear programming, Proximate analysis <b>ACTIVITY</b> : Prepare different feed formulation with two ingredients using Pearson's square.	3	3
	2.4	Types of feeds - Wet feeds, dry feeds, moist feeds Larval feeds Minced diets, microparticulate diets, spray dried diets, microbound diets, micro coated diets and microencapsulated diets	3	3
	2.5	Measurement of calorific value – Component analysis, Wet oxidation, Bomb Calorimetry.	3	3
3		Types of Feeds, Feed Manufacturing Equipments	18	
	3.1	Different forms of feed-fodders, mash, pellets, floating and sinking feeds. Feed formulation - methods, square method. Dry Feed manufacturing processes, Extrusion, Palletization, Different size and grades of fish/shrimp feeds - starter, grower and finisher feeds	4	4,5

4		Teacher Specific Module		
	3.5	Enzymes, probiotics, pre biotics. Importance of emulsifiers and stabilizers.	3	5
	3.4	Additives: definitions, types – binders, anti-oxidants, pigments, anabolic agents, antimicrobials and health supplements Role of additives in immune health and stress reduction.	3	4
	3.3	Equipments used in feed preparation: Oven, dryers, pelletizer, feed press, die plate, extruder, grinders, mixers, coolers, elevators, crumbler, feed mills  ACTIVITY: Visit a feed manufacturing unit and submit a brief report	4	4
	3.2	Micro-bound feed, micro-encapsulated feed. Storage and transportation of feeds. Quality problems - toxins, pests, rancidity	4	4,5

Teaching and learning	Classroom Procedure (Mode of transaction)
Approach	lecturing with ICT Activities, Transactions
	MODE OF ASSESSMENT
	A. Continuous and comprehensive assessment (CCA)
	Theory Total =25 marks:
Assessment	Quiz, Test Papers, assignment, seminar, Field study report
Types	B. End Semester Examination
	Theory Total 50 marks, Duration 1.5 hrs
	Short Essays 5 out of 7 x4=20 marks,
	Short questions- 10 out of 12 x2 =20 marks,
	Fill in the blanks $10x1 = 10$ marks

- 1. Anderson, K., et al. (2020). Evaluation of Protein Sources in Aquafeed Formulations. Aquaculture Nutrition, 2020(12):225-240.
- 2. Banerjee, S., and Keshavanath, P. (2017). Aquaculture and Fish Nutrition. BS Publications.
- 3. Bhakshi, Sanjeev. (2015) Fish Nutrition and Feed Technology. Daya Publishing House
- 4. Brown, P. B., and Sindermann, C.J. (Eds.). (2003). Introduction to Aquaculture. Wiley-Blackwell
- 5. Brown, R., et al. (2019). Fish Nutrition and Digestive Physiology. Journal of Aquatic Sciences, 2019(8):45-62.
- 6. Das, Nilanjana, et al. (2016) Evaluation of locally available feed ingredients for formulating costeffective feed for Indian major carps. Aquaculture, 452:169-176.
- 7. Debnath, D. (2019). Aquaculture Principles and Practices. CRC Press

- 8. Debnath, D., and Pal, A. K. (2019). Aquaculture: Principles and Practices. PHI Learning Pvt. Ltd.
- 9. Gupta, Sanjay, et al. (2018) Effect of different feed formulations on growth and nutrient utilization in Indian major carps. Aquaculture Research, 49 (10):3321-3330.
- 10. Halver, J.E., Hardy, R.W. (2002). Fish Nutrition. Academic Press
- 11. Jauncey, K., Ross, B. (2002). A Guide to Tilapia Feed and Feeding. FAO Fisheries Technical Paper No. 583.
- 12. Khan, Mohd. Shafiullah, et al. (2019 )Utilization of prebiotics and probiotics in aquaculture: a review. Journal of Entomology and Zoology Studies7 (3), 2019:1238-1244.
- 13. Khatoon, Halima, et al. (2019) Use of probiotics in Indian major carp aquaculture: a review. Aquaculture, 11 (1):99-115
- 14. Kumar, A., and Meena, D. K. (Eds.). (2018). Aquaculture Nutrition: Gut Health, Probiotics, and Prebiotics. Springer.
- 15. Lim, C., and Webster, C. D. (2006). Fish Nutrition: Third Edition. Academic Press.
- 16. Menon, N. R., and Pillai, V. K. (2008). Aquaculture Management. New India Publishing.
- 17. Merrifield, D. L., and Davies, S. J. (2009). Challenges in Delivering Probiotics to Host Aquatic Animals. In Aquaculture Nutrition: Gut Health, Probiotics and Prebiotics (pp. 253-273). WileyBlackwell.
- 18. Mohanty, B., and Jha, M. (2015). Aquaculture: Principles and Practices. Prentice Hall India.
- 19. Ng, W. K., et al. (2018). "Feed Formulation Software: An Analysis of Applications." Aquaculture Technology Review, 2018(9):210-225.
- 20. Pillai, B. R., and Chandra, S. (2020). Fish Feed Technology. Daya Publishing House.
- 21. Pillay, T.V.R., and Kutty, M.N. (1990). Aquaculture: Principles and Practices. Blackwell Science Ltd., Oxford 575 Pp.
- 22. Pillay, T.V.R., and Kutty, M.N. (2012). Aquaculture: Principles and Practices (Second Edition). Wiley-Blackwell.
- 23. Sarkar, U. K. and Sinha, A. K. (2017). Fish Nutrition and Feed Technology. Daya Publishing House.
- 24. Sen, S. C. (2017) Aquaculture Principles and Practices. Oxford & IBH Publishing Co. Pvt. Ltd.
- 25. Sen, S. P., and Das, P. (2010). Aquaculture: Principles and Practices. PHI Learning Pvt. Ltd.
- 26. Venkatraman, M. (2016). Aquaculture Principles and Practices. Oxford University Press.
- 27. Wang, L., and Chen, Y. (2017). Lipid Sources in Fish Feed: An Overview. Fishery Science Review, 2017(4):78-92.



Programme	BSc (Hono	urs) ZOO	LOGY			
Course Name	REPRODUCTIVE HEALTH AND SEX EDUCATION					
Type of Course	VAC					
<b>Course Code</b>	MG6VACZ	ZGY300				
Course Level	300					
Course Summary	This course is designed to provide students with a thorough understanding of reproductive health & sex education, covering biological, psychological & sociocultural aspects. The course aims to equip students with the knowledge and skills necessary to make informed decisions about their sexual health, foster healthy relationships & contribute to the promotion of sexual well-being in diverse communities.					
Semester	VI		Credits	3.//	3	Total
Course	Learning	Lecture	Tutorial	Practical	Others	Hours
Details	Approach	3	100	///		45
Pre-requisites, if any		TA	YA			

## COURSE OUTCOMES (CO)

CO No.	Expected Course Outcome	Learning Domains *	PO No		
1	Summarise the necessity of sex education, primary and secondary sexual characteristics, and reproductive health.	U	1,2,3		
2	health.  Describe teenage pregnancy, sexual harassment, sexual awareness, and policies related to adolescent sexual behaviour.	U	6		
3	Appreciate the broad spectrum of sexual orientations and gender identities, equity, inclusivity, and healthy relationships.	U, Ap	7,8		
4	Explain sexual health, sexually transmitted infections (STIs) and contraception methods.	U	6		
5	Analyse safe sex practices, various options for reproductive choices, responsible parenthood and family planning	U, An	6,8		
*Remember (K), Understand (U), Apply (A), Analyse (An), Evaluate (E), Create (C), Skill (S), Interest (I) and Appreciation (Ap)					

# **COURSE CONTENT Content for Classroom transaction (Units)**

Module	Units	Course description	Hrs	CO No.
1		Introduction to Sexual and Reproductive Health	17	
	1.1	Definition of reproductive health and sex education, Importance of comprehensive sex education	3	1
	1.2	Cultural and societal perspectives on sexuality, Ethical considerations in sex education	3	1
	1.3	Primary and secondary sexual characters and puberty, Physical and emotional changes during puberty. Neural and hormonal peculiarities of male and female brain. Role of hormones in the development of secondary sexual characters.	5	1
	1.4	Personal hygiene and self-care during adolescence, Emotional well-being, self-esteem, and body image.	3	1
	1.5	Adolescent sexual activity, teenage pregnancy, sexual harassment, sexual awareness and policies (legal aspects)	3	2
2		Healthy Relationships, Sexual orientations and gender identities	14	
	2.1	Healthy relationships (Five Es-empathy, enthusiasm, empowerment, equality, energetics, Five As-acceptance, accommodation, appreciation, adaptability, agreement, Five Lslove, loyalty, listening, laughter, lust, Five Tstrust, talking, time together, tenderness, thoughtfulness), Consent, boundaries, and respect in relationships, Recognizing and respecting boundaries, sexual assault, harassment, and coercion and supporting survivors.	8	3
	2.2	Sex Determination in Humans, diverse sexual orientations and gender identities (LGBTQ), Addressing stereotypes and prejudices related to sexuality.	6	3
3		Safe Sex, Reproductive Choices and Parenthood	14	
	3.1	Importance of safe sex practices, Types of contraceptives (condoms, birth control pills, IUDs, Emergency contraception and its availability etc.)	3	4

	3.2	STDs and Prevention of sexually transmitted infections (STIs), Testing, treatment, and counseling for STIs	5	4
	3.3	Options for reproductive choices (parenting, adoption, abortion, surrogacy), Postpartum care and mental health.	3	5
	3.4	Responsible parenthood and family planning, Balancing career, education, and parenthood.	3	5
4		Teacher Specific Module		

Teaching and	Classroom Procedure (Mode of transaction)
Learning Approach	Lecturing, videos.
	MODE OF ASSESSMENT
	A. Continuous and comprehensive assessment (CCA)
	Theory Total =25 marks:
Assessment	Quiz, Test Papers, assignment
Types	B. End Semester Examination
	Theory Total = 50 marks, Duration 1.5 hrs
	Short Essays 5 out of 7 $x4 = 20$ marks,
	Short questions- 10 out of 12 x2 = 20 marks, Fill in the blanks $10x1 = 10$ marks

#### REFERENCES

1. Czerwinski, B. S. (1992). Relationship between feminine hygiene practices, body image, and self-esteem. Texas Woman's University.

*विद्या अ*मृतमश

- 2. Frankowski, B. L., & Committee on Adolescence. (2004). Sexual orientation and adolescents. Pediatrics, 113(6), 1827-1832.
- 3. Goldberg, A. E. (Ed.). (2016). The SAGE encyclopedia of LGBTQ studies. SAGE publications.
- 4. Leon, I. (2008). Psychology of reproduction: Pregnancy, parenthood, and parental ties. Global Library of Women's Medicine.
- 5. Owen, R. R., & Matthews, D. (1982). Developmental and acquired disabilities in adolescence. In Adolescent Health Care (pp. 131-141). Academic Press.
- 6. Tortora, G. J., & Derrickson, B. H. (2018). Principles of Anatomy and Physiology. John Wiley & Sons.

#### SUGGESTED READING

- 1. SOGIE handbook
- 2. <a href="https://www.lausd.org/cms/lib/CA01000043/Centricity/domain/156/pdfs/SOGI">https://www.lausd.org/cms/lib/CA01000043/Centricity/domain/156/pdfs/SOGI</a> <a href="https://www.lausd.org/cms/lib/CA01000043/Centricity/">https://www.lausd.org/cms/lib/CA01000043/Centricity/<a href=
- 3. https://www.health.ny.gov/prevention/sexual violence/docs/sogie handbook.pdf



MGU-UGP Syllabus Index



## Mahatma Gandhi University Kottayam

Programme	BSc (Hono	BSc (Honours) ZOOLOGY				
Course Name		BIOPHYSICS, INSTRUMENTATION AND DIAGNOSTIC IMAGING TECHNIQUES				
<b>Type of Course</b>	DCC	2 110				
<b>Course Code</b>	MG7DCCZGY400					
Course Level	400					
Course Summary	To understand and interpret the basics of biophysics & facilitate an understanding of the principle, design, working & applications of various instruments & imaging techniques relevant to biology and medicine.					
Semester	VII		Credits	1911	4	Total
Course	Learning	Lecture	Tutorial	Practical	Others	Hours
Details	Approach	3		5///1		75
Pre-requisites, if any	16	TTA	YAN			

#### COURSE OUTCOMES (CO)

COU	COORSE OUTCOMES (CO)					
CO No.	Expected Course Outcome	Learning Domains*	PO No			
1	Explain the theoretical underpinnings of biophysics and bioenergetics.	A	2			
2	Describe the concepts of radiation physics, radiation detection, & applications.	A	1			
3	Compare the underlying principles, designs, and workings of different separation techniques, microscopes, analytical instruments, diagnostic imaging techniques, and electrophysiological methods.	An	2			
4	Explain the utility of bio instruments and their importance in biology.	U	2			
5	Apply skills in using the camera Lucida, TLC, micrometry, colorimetry, centrifuge, and pH meter.	A, S	2			
*Rei	*Remember (K), Understand (U), Apply (A), Analyse (An), Evaluate (E), Create (C), Skill (S), Interest (I) and Appreciation (Ap)					

#### **COURSE CONTENT**

Module	Units	Course description	Hrs	CO No.
1		Foundation Concepts in Biophysics and Bioenergetics	7	
	1.1	Principles of Biophysics  Diffusion- Kinetics of diffusion, Fick's law and diffusion coefficient, Stoke-Einstein's law, Gibb's Donnan equilibrium, Biological importance of diffusion.  Applications of diffusion process in Biology.  Osmosis - osmotic concentration, osmotic pressure and osmotic gradient, Vant Hoff's laws, Electro-osmosis, Electrolyte and ionic balance in biological fluid.  Biological significance of osmosis.	5	1
	1.2	Bioenergetics Laws of Thermodynamics, Reversible and Irreversible Thermodynamics, Entropy, Enthalpy, Gibb's Free energy, Carnot cycle, Chemical potential.	2	1
2		Radiation Biophysics	12	
	2.1	Radiation Biology  Nature of radioactivity, Units of radioactivity. Interaction of radiation with matter. Ionising radiations, Cherenkov radiations. Radioactive isotopes. Radiation dosimetry. Biological effects of radiation.	3	2
	2.2	Radiation detection Ionization chamber, Liquid scintillation counter, Geiger-Muller (GM) counter, Semiconductor detectors	3	2
	2.3	Applications: Diagnosis and Radiotherapy, Radioimmunoassay, Autoradiography, Radio tracer techniques, Nuclear Medicine.	2	2
	2.4	Radio-Ultrasound Imaging Techniques for diagnosis: X-ray radiography, Angiography, PET, MRI, fMRI, CAT, Ultrasound Imaging.	4	3
3		Instrumentation	26	

	3.1	Microscopy: Light microscopy, Phase Contrast Microscopy, Fluorescence Microscopy, Confocal Microscopy, Electron Microscopy- Transmission Electron Microscope (TEM), Scanning Electron Microscope (SEM), STEM, Specimen preparation-shadow casting, Freeze fracturing, Freeze etching. Electron Cryo-Microscopy.  Micrometry and Camera Lucida	5	3,4
	3.2	Separation Techniques Centrifuge- Principle and applications, high-speed centrifuge, Density gradient centrifuge, Ultracentrifuge, Decanter centrifuge. Chromatography-Principle and applications, Column Chromatography, Ion exchange chromatography, HPLC, Gas Chromatography. Electrophoresis- Principle and applications, Gel electrophoresis-SDS PAGE, 2D Gel electrophoresis, Disc electrophoresis, Agarose Electrophoresis, High voltage electrophoresis, Capillary electrophoresis, Electrophoretic mobility shift assay (EMSA), Isoelectric focusing. BRIEF ACCOUNT ONLY	8	3,4
	3.3	Analytical Instrumentation Colorimetry & Spectrophotometry. Beer-Lambert's Law Spectroscopy- Raman Spectroscopy, Circular Dichroism, Fourier Transform Infrared Spectroscopy (FTIR), Nuclear Magnetic Resonance (NMR) Spectroscopy Electron Spin Resonance (ESR) Spectroscopy, Mass Spectroscopy-MALDI-TOF, LCMS, Tandem Mass pH Meter, Flow Cytometry	10	3,4
	3.4	Electrophysiological methods		
		Single neuron recording, Patch-clamp recording, Tread mill test, Application of Deep Brain Stimulator and Pacemaker	3	3,4
4		PRACTICALS	30	
		<ol> <li>Micrometry- Principle and measurement of microscopic objects.</li> <li>Camera Lucida- Drawing of specimens using Camera Lucida</li> <li>TLC using amino acids and calculation of RF values</li> <li>Identification of absorption maxima of given sample by colorimetry</li> </ol>		5

	<ol> <li>Determine the pH of two prepared buffer samples</li> <li>Separation of Casein from milk using centrifugation</li> <li>Demonstration/Institutional Visit for understanding the instrumentation and working of any three Techniques from Microscopy/ Spectroscopy/ Electrophoresis/Flow Cytometry/ Imaging Techniques and submit the report</li> </ol>	
5	<b>Teacher Specific Module</b>	

Teaching and Learning Approach	Classroom Procedure (Mode of transaction) Lecturing, Group Discussion, Practical
	MODE OF ASSESSMENT  A. Continuous Comprehensive Assessment (CCA)  Theory Total =25 marks Quiz, Test Papers, Seminar  Practical Total = 15 marks Lab performance, record, Lab Test
Assessment Types	B. End Semester Examination Theory Total = 50 marks, Duration 1.5 hrs Short Essays 5 out of 7 x4 = 20 marks Short questions 10 out of 12 x2 = 20 marks Fill in the blanks 10x1 = 10 marks  Practical Total = 35 marks, Duration 2 hrs Record 10 marks, Examination - 25 marks: TLC/Micrometry - 15 marks Camera lucida/determination of pH/Casein separation - 4 marks Spotter identification (instruments) any 2 - 6 marks

#### **REFERENCES**

- 1. Agarwal, L. (2019). *Concise Textbook of Basic Radiography*. Jaipur: JBD Publications.
- 2. Alonso, A. And Arrondo, J.L.R. (2006). *Advanced techniques in Biophysics*: Heidelberg: Springer Verla.
- 3. Cotterill, R. (2003). *Biophysics: An Introduction*. Hoboken: John Wiley and Sons.
- 4. DO' Brein Jr, W. (2007). Ultrasound biophysics mechanisms. *Progress in biophysics and molecular biology*, 93(1-3), 212-255.

- 5. Edward, L. (1997). Radiation Biophysics. New York: Academic Press.
- 6. Gehlot, K.B. and Agarwal, L. (2021). *Imaging Modalities and Recent Advances in Diagnostic Radiology*. Jaipur: JBD Publications.
- 7. Gupta, A. (2009). *Instrumentation and Bio-Analytical techniques*. Meerut: Pragati Prakashan.
- 8. Leake, M.C. (2016). *Biophysics: Tools and Techniques*. Florida: Taylor and Francis Group.
- 9. Levine, I.N. (2009). *Physical Chemistry*. New York: Tata McGraw-Hill.
- 10. Murugeshan, R. and Sivaprasanth, K. (2008). *Modern Physics*. New Delhi: S. Chand & Company.
- 11. Nicholis, D.G. and Ferguson, S.J. (1992). *Bioenergetics*. New York: Academic Press.
- 12. Nolting, B. (2012). Methods in Modern Biophysics: Springer (India) Pvt. Ltd.
- 13. Powsner, R.A., Palmer, M.R. and Powsner, E.R. (2022). Essentials of Nuclear Medicine Physics, Instrumentation and Radiation Biology. Hoboken: John Wiley and Sons, Inc.
- 14. Puri, B.R., Sharma, L.R. and Puthania, M.S. (2003). *Elements of physical chemistry*. Jalandhar: Vishal Publishing Co.
- 15. Roy, R.N. (2009). *Text Book of Biophysics*. Howrah: New Central Agency (P) Ltd.
- 16. Sandhu, G.S. (1990). *Research Techniques in Biological Sciences*. New Delhi: Anmol Publications.
- 17. Subramanian, M.A. (2005). *Biophysics: Principles and Techniques*. Chennai: MJP Pub.
- 18. Thayalan, K. (2014). *The Physics of Radiology and Imaging*. New Delhi: Jaypee Brothers Medical Publishers (P) Ltd.

#### SUGGESTED READING

- 1. <a href="https://doi.org/10.1146/annurev-biophys-120121-074034">https://doi.org/10.1146/annurev-biophys-120121-074034</a>
- 2. https://doi.org/10.1146/annurev-bioeng-081622-025405



## Mahatma Gandhi University Kottayam

Programme	BSc (Hono	ours) ZOO	LOGY			
Course Name	BIOSTAT	BIOSTATISTICS & RESEARCH METHODOLOGY				
Type of Course	DCC					
Course Code	MG7DCC	ZGY401				
Course Level	400					
Course Summary	Introduce students to key concepts in designing and conducting scientific studies. Modules include understanding the research process, exploring study designs, and learning data collection techniques. Students delve into descriptive and inferential statistics, with a focus on applying these principles in Biology related research. Practical skills are honed through hands-on experience with statistical software, and the course concludes with sessions on reporting findings & critically appraising research.					
Semester	VII	Credits		(1)	4	Total
Course	Learning	Lecture	Tutorial	Practical	Others	Hours
Details	Approach	4		3 ///		60
Pre requisites, if any			AYB			

# COURSE OUTCOMES (CO)

		'				
CO No.	Expected Course Outcome	Learning Domains*	PO No			
1	Explain the basic concepts of biostatistics and research methodology.	U	2 ,3			
2	Demonstrate skills to collect, organise, and present data for biological research.	S, I	2			
3	Analyse biological data using appropriate statistical methods and software.	An	1,2			
4	Demonstrate skills in scientific documentation and communication.	A	2,4			
5	Test hypotheses in biological research with appropriate statistical tools and interpret the derived information to aid in the decision-making process.	S, C, E	1,2,			
	*Remember (K), Understand (U), Apply (A), Analyse (An), Evaluate (E), Create (C), Skill (S), Interest (I) and Appreciation (Ap)					

#### **COURSE CONTENT**

Module	Units	Course description	Hrs	CO No.
1		Overview of Biostatistics and Descriptive Statistics	15	
	1.1	Scope and application in life sciences. Steps in Statistical Investigation. Meta analysis. Data and Variable (Types, Sources). Data collection methods: Census and Sampling techniques, Sampling Errors. Organization of Data - Tabulation, Types, and characteristics of a Frequency table. Presentation of Data - Graphs and Diagrams.	4	1,2
	1.2	Measures of central tendency: mean, median, mode. Corrected mean.	5	3
	1.3	Measures of dispersion: Range, Quartile deviation, mean deviation, standard deviation. Corrected standard deviation. Skewness and kurtosis.	6	3
		<ol> <li>ACTIVITY:         <ol> <li>Preparation of frequency distribution table from raw data</li> <li>Problems related to mean, median and mode (Individual, discrete and continuous series)</li> <li>Problems related to range, Quartile deviation, mean deviation and standard deviation (Individual, discrete and continuous series)</li> </ol> </li> <li>Preparation of bar diagrams, pie diagram, line graph, frequency polygon, frequency curve, histogram and ogives. Computation of mean, standard deviation, correlation, regression equation, 't' test, ANOVA (Using MS Excel or any other package)</li> </ol> <li>Note: Use Clinical/Biological data for the problems</li>		
2		Correlation, Regression, Probability, Statistical Inference & Statistical Software	25	
	2.1	Correlation Analysis: Types and methods of correlation analysis, Karl Pearson's correlation coefficient.	5	5
	2.2	Regression analysis: Graphic methods - Scatter method, Line of best fit; Algebraic method-Regression equations. Relationship between correlation and regression	6	5
	2.3	Classical definition of probability. Addition and multiplication theorems.  Probability distributions: Binomial and Normal distribution.	5	5

	2.4	Testing of hypothesis - null and alternative hypothesis, test statistic, type-I and type-II errors, critical region, level of significance, p-value. Parametric Tests: t-test, Z test, ANOVA (one way). Non-parametric Test - Chi-square test.	7	5
	2.5	Statistical Software: SPSS, R, PRIMER (Brief account only)	2	3,5
		ACTIVITY:		
		<ol> <li>Calculation and interpretation of corrected mean and corrected standard deviation</li> <li>Calculation and interpretation of Pearson correlation coefficient.</li> <li>Calculation and interpretation of regression equation (x on y &amp; y on x)</li> <li>Calculation and interpretation of Chi square test (2×2 table only)</li> <li>Calculation and interpretation of 't' test</li> <li>Calculation and interpretation of one-way</li> </ol>		
		ANOVA		
3		Research: Types, Design , Literature review and Ethics in Research	8	
	3.1	Types of Research – Deductive/Inductive, Descriptive/Analytical, Applied/Fundamental, Quantitative/Qualitative, Conceptual/Empirical. Defining and formulating the research problem.	2	1
	3.2	Research Design: Basic principles, Significance and features of good design. Types of research designs.	2	1
	3.3	Literature review - Importance of literature review in defining a problem, Critical literature review.	2	1
	3.4	Ethics in research - Plagiarism, Plagiarism checking software - Turnitin, Viper, Urkund. Citation and Acknowledgement	2	1
4		Scientific Documentation and Communication	12	
	4.1	Structure and components of Scientific Report. Types of Report – Technical Reports and Thesis/dissertations.	3	4
	4.2	Preparation of Project Proposal to Project funding agencies. Preparing Research papers for journals, Seminars and Conferences. SCOPUS, Web of Science, Impact factor, Citation Index, h-index. DOI. ISBN & ISSN.	5	4
	4.3	Conventions and strategies of authentication – Citation styles, bibliography, referencing and foot notes. Software for managing bibliographies – EndNote, Mendley. Global Information System – BIOSIS, Medline and Medlars, AGRIS, PubMed, Google Scholar.	3	4

	ACTIVITY:  1. Publish a scientific paper in any peer reviewed journal/ publish a book chapter / present a paper (Oral/Poster) in a seminar. (Any one compulsory)  2. Review a scientific article in Biology and submit the report  3. Prepare bibliography in APA format from the given details of a published scientific paper	
5	Teacher Specific Module	

Teaching and Learning Approach	Classroom Procedure (Mode of transaction) Lecturing, problem solving, writing a review of any published article. Preparing a sample project proposal.
Assessment	MODE OF ASSESSMENT A. Continuous Comprehensive Assessment (CCA) Theory Total = 30 marks Quiz, Test Papers, Problems from module 1 &2, Activity from module 4
Types	B. End Semester Examination Theory Total = 70 marks, Duration 2 hrs. Short Essays 8 out of 10 x4 = 32 marks Short questions 14 out of 16 x2 = 28 marks Fill in the blanks 10x1 = 10 marks

# **MGU - UGP**

#### **REFERENCES**

# BIOSTATISTICS II Abus Index

- 1. Chap, T. Le. (2003). Introductory Biostatistics. John Wiley & Sons, NJ, USA.
- 2. Daniel, W.W. (2006). Biostatistics: A Foundation for Analysis in the Health Sciences. John Wiley & Sons, New York.
- 3. Freedman, D. F., Pisani, R., & Purves, R. (2011). Statistics. Viva Books, New Delhi.
- 4. Gupta, S. P. (2014). Statistical methods for CA foundation course. Sultan Chand & Sons, New Delhi.
- 5. Potti, L. R. (2021). A Full Course in Statistics. Yamuna Publication.
- 6. Rajathi, A., & Chandran, P. (2010). SPSS for You. MJP Publishers, Chennai

- 7. Samuels, M. L., Witmer, J. A., &Schaffner, A. (2016). Statistics for Life Sciences. Pearson Education Inc., New delhi.
- 8. Zar, J. H. (2008). Biostatistical Analysis. Pearson Education Inc., New Delhi

#### RESEARCH METHODOLOGY

- 1. Bordens, K., & Abbott, B. B. (2022). Research Design and Methods: A Process Approach. McGraw Hill.
- 2. Das, A. K. (2015). Research evaluation metrics. United Nations Educational, Scientific and Cultural Organization.
- 3. Davis, M., Davis, K. J., &Dunagan, M. (2012). Scientific Papers and Presentations. Elsevier Science.
- 4. Greener, S., & Greenfield, T. (2016). Research Methods for Postgraduates. Wiley.
- 5. Kothari, C. R. (2023). Research Methodology: Methods and Techniques. New Age International Publishers.
- 6. Kumar, R. (2018). Research Methodology: A Step-by-Step Guide for Beginners. SAGE Publications.
- 7. Marder, M. P. (2011). Research Methods for Science. Cambridge University Press. https://doi.org/10.1017/CBO9781139035118
- 8. Mishra, S. B., & Alok, S. (2017). Handbook of Research Methodology. Educreation Publishing.
- 9. Ranganatham, M., & Krishnaswamy, O. R. (2022). Methodology of Research in Social Sciences. Himalaya Publishing House.

MGU - UGP Syllabus Index



## Mahatma Gandhi University Kottayam

Programme	BSc (Honours) ZOOLOGY					
Course Name	ADVANO	ED GEN	ETICS			
<b>Type of Course</b>	DCC					
<b>Course Code</b>	MG7DC0	CZGY402				
Course Level	400	GA	NDH			
Course Summary	basic gene topics and prepare st healthcare	The course is designed for students with a solid foundation in basic genetics who seek a deeper understanding of advanced topics and their practical applications. The course aims to prepare students for advanced studies or careers in research, healthcare, biotechnology, and related fields by providing a comprehensive understanding of the latest advancements in genetics.				
Semester	VII		Credits		4	Total
Course	Learning	Lecture	Tutorial	Practical	Others	Hours
Details	Approach	4	VAV	\\ <u>-</u>		60
Pre-requisites, if any			ATT			

#### **COURSE OUTCOMES (CO)**

CO No.	Expected Course Outcome	Learning Domains *	PO No
1	Describe the molecular organization of the chromosome, linkage, recombination, and transposons.	K	2
2	Explain the role of chromatin remodeling complexes in modulating gene expression through epigenetic changes.	U	2
3	Describe the latest developments and advancements in the field of cytogenetics.	U	1
4	Explain the genetic basis of familial cancer and the implications for risk assessment and genetic counselling.	U	3
5	Analyze the ethical implications of HGP, GM crops, personal DNA data, and gene therapy.	An	2,6,8

<sup>\*</sup>Remember (K), Understand (U), Apply (A), Analyse (An), Evaluate (E), Create (C), Skill (S), Interest (I) and Appreciation (Ap)

### **COURSE CONTENT**

Module	Units	Course description	Hrs	CO No.
1		Molecular organization of Chromosome, Linkage, Recombination & Transposons	20	
	1.1	Genome size and c-value Paradox. Molecular structure of centromere and telomere, telomere shortening and aging process, Repetitive nucleotide sequences in eukaryotic genomes - mini and micro satellites.	5	
	1.2	Linkage and recombination: Crossing over as the physical basis of recombination, Molecular mechanisms of recombination (Holliday model), Recombination mapping with two-point and three point test cross in <i>Drosophila</i> , Coincidence and Interference.  Mitotic recombination. Genetic recombination in Phage, complementation test, deletion mapping, conjugation mapping.	10	1
	1.3	<b>Transposable genetic elements:</b> Transposons in prokaryotes (IS elements, composite elements - Tn10, non-composite elements - Tn3) and eukaryotes (DNA transposons, Retrotransposons - SINE and LINE, Ac/Ds elements in maize).	5	
2		A. Epigenetics & B. Cytogenetic techniques	15	
	2.1	A. Chromatin modifications and their mechanism of action: Histone code hypothesis, Modification of histone proteins - acetylation, phosphorylation, methylation, ubiquitylation, SUMOylation, Chromatin remodeling, Genomic imprinting.	6	
	2.2	<b>Epigenetics in </b> <i>Drosophila</i> : Position effect variegation (PEV) and Polycomb Group Genes (PcG) in <i>Drosophila</i> model	3	2, 3
	2.3	<b>B. Cytogenetic techniques</b> Karyotyping - G-banding, C-banding, R-banding Sex chromatin analysis (buccal mucosa, hair bud), and COMET assay.	3	<b>-,</b> J
	2.4	FISH (Fluorescent In-situ Hybridization), CGH (Comparative genomic hybridization), aCGH (Array comparative genomic hybridization)	3	
3		Cancer Genetics	15	
	3.1	Oncogenes, tumour suppressor genes, DNA repair genes and genetic instability, epigenetic & Post translational modifications.	5	4

	3.2	Role of proto-oncogenes in regulating cell growth and survival, mechanisms of activation of oncogenes, Cell cycle and Cancer.	3	
	3.3	Familial cancers (Retinoblastoma, Colorectal cancer and Breast cancer), Biomarkers and Cancer therapy: at cellular, gene and protein level. Chemotherapeutics for cancer; Advance therapies in cancer; Monoclonal antibody therapies for cancer.	7	
4		Genetics and Society	10	
	4.1	<b>Pedigree:</b> Analysis of Pedigree charts for different inheritance patterns, Consanguinity and its effects in the pedigree pattern.	2	
	4.2	Genetic counseling: Components of genetic counseling - Physical examination, Patterns of inheritance, risk assessment and counseling, Indications for chromosomal testing.	4	4,5
	4.3	Human Genome Project (HGP): Sequencing of the Human Genome, promises and achievements, ethical, legal, and social issues of the HGP. Areas of concerns in modern genetics (GM crops, personal DNA data, Gene Therapy)	4	
5		Teacher Specific Module		

Teaching and Learning Approach	Classroom Procedure (Mode of transaction) Lecturing with ICT, Assignments/ Seminar, Group discussion/ Presentation.
	MODE OF ASSESSMENT A. Continuous Comprehensive Assessment (CCA) Theory Total =30 marks Quiz, Test Papers, seminar, Assignment
Assessment Types	B. End Semester Examination Theory Total = 70 marks, Duration 2 hrs Short Essays 8 out of 10 x4 = 32 marks Short questions 14 out of 16 x2 = 28 marks Fill in the blanks 10x1 = 10 marks

#### **REFERENCES**

- 1. Allis, D., & Jenuwein, T. (2007). Epigenetics. Cold Spring Harbor Laboratory Press.
- 2. Brooker, R. (1999). Genetics: Analysis and Principles. Addison-Wesley, NY.

- 3. Gardner, J. E., Simmons, J. M., & Snustad, D. P. (2007). Principles of Genetics (8th edn). John Wiley, India.
- 4. Gilbert, S. F. (2006). Developmental Biology (9th edn). Sinauer Associates, Inc., Publishers, Massachusetts.
- 5. Griffiths, A., et al. (2002). Modern Genetic Analysis. W.H. Freeman, NY, USA.
- 6. Hartl, D. L. (2000). A Primer of Population Genetics. Sinauer Associates, Inc, Massachusetts.
- 7. Hartl, L. D., & Jones, E. W. (2009). Genetics: Analysis of Genes and Genomes (7th edn). Jones & Bartlett Pub., Inc., MA, USA.
- 8. Pierce, B. A. (2012). Genetics: a conceptual approach. Macmillan.

#### SUGGESTED READING

- 1. Herskowitz, I. H. (1977). Principles of Genetics. Collier Macmillan.
- 2. Klug, W. S., & Cummings, M. R. (2009). Concepts of Genetics. Pearson Education, Inc.
- 3. Lewin, B. (2008). Genes (9th edn). Jones and Barlett Publishers Inc.
- 4. Russel, J. P. (2010). Genetics. Pearson International Edn.
- 5. Snustard, P., & Simmons, M. J. (2010). Principles of Genetics. John Wiley and Sons.
- 6. Strickberger, M. W. (1968). Genetics. Macmillan Publishing Co





# Mahatma Gandhi University Kottayam

Programme	BSc (Hon	BSc (Honours) ZOOLOGY				
Course Name	ECONON	MIC ENTO	MOLOGY			
Type of Course	DCE	0.0	104			
Course Code	MG7DCE	ZGY400	TOW!			
Course Level	400	400				
Course Summary	on the eco other hum of topics	Economic Entomology is a specialised field of study that focuses on the economic impact of insects on agriculture, forestry, and other human activities. This course typically covers a wide range of topics related to insect biology, ecology, and management strategies to mitigate their economic impact.				
Semester	VII		Credits	· //	4	Total
Course Details	Learning Approach	Lecture	Tutorial	Practical	Others	Hours
Due ne quiette	- 1 1					
Pre requisites, if any	1190	ाया अ	गृतमप्र-	34 1111	)	

# COURSE OUTCOMES (CO)/GU - UGP

	MOC CCI					
CO No.	Expected Course Outcome	Learning Domains*	PO No			
1	Identify major insect pests and beneficial insects that are economically significant in agriculture, forestry, and urban settings.		1			
2	Explain the life cycles, behaviour, and ecology of key insect pests and beneficial insects.	U	2			
3	Describe the principles and practices of IPM.	An	3			
4	Explain emerging trends and issues in forensic, medical, and industrial entomology.	I	9			
5	Demonstrate skills to analyse complex pest management problems and propose practical solutions.	C, S	6,10			
*Ren	nember (K), Understand (U), Apply (A), Analyse (An), Evalı	uate (E),				

\*Remember (K), Understand (U), Apply (A), Analyse (An), Evaluate (E), Create (C), Skill (S), Interest (I) and Appreciation (Ap)

#### **COURSE CONTENT**

Module	Units	Course description	Hrs	CO No.
1		Insects as pests	15	
	1.1	Kinds of insect pests - Major pests, minor pests, sporadic pests, endemic pests, exotic pests, seasonal pests, occasional pests, regular pests, persistent pests. Causes of pest outbreak- deforestation, destruction of natural enemies, pest resurgence, secondary pest outbreak, intensive and extensive cultivation, introduction to new crops, hybrid varieties, introduction to new pests.	5	1
	1.2	Damages caused by selected insect pests and their management.  (i) Pests of Crops:  1. Coconut Pests - Oryctes rhinoceros and Rhyncophorus ferrugineus  2. Paddy Pests - Leptocorisa acuta and Spodoptera mauritia.  (ii) Stored grain pests - Trogoderma granarium and Tribolium castaneum  (iii) Pests of vegetables -  1. Brinjal: Leucinodes orbonalis and Euzophera perticella,  2. Gourds: Bactrocera cucurbitae and Anadevidia peponis.  (iv) Pests of fruits:  1. Citrus fruits - Citrus leaf miner (Phyllocnistis citrella) and Citrus psylla (Diaphorina citri)  2. Banana Pests - Cosmopolites sordidus and Pentalonia nigronervosa  3. Mango Pests - Stem borer (Batocera rufomaculata) and Scale insect (Chloropulvinaria polygonata, Aspidiotus destructor)  ACTIVITY  1. Insect collection and preservation: Collection and submission of insect pests of crops and vegetables and prepare an Insect Pest Box.  2. Collect & submit different pests of stored grains from the local provision shops or houses and prepare a power point presentation	10	1, 5

2		Control of insect pests	15	
	2.1	Integrated pest management (IPM) What is IPM? Need for IPM. Planning of IPM, Different techniques used in IPM;, Few examples and advantages of IPM. (Pest surveillance- Forecasting pest outbreaks and surveillance, short term and long- term forecasting, legal/Regulatory practices, cultural, physical, Mechanical, genetic, biological and chemical control)	3	3
	2.2	<ul> <li>Chemical Control: <ol> <li>Broad classification of insecticides. Inorganic insecticides (Arsenicals, Lime Sulphur, Mercury compounds, Fluorine compounds), Fumigants (Para dichlorobenzene, Methyl bromide, Hydrogen cyanide)</li> <li>Natural organics – oils, insecticides of plant origin (Pyrethrins, Nicotine, Azadiractin) Synthetic Organics – Chlorinated Hydrocarbons (BHC, Methoxychlor) Organophosphate (Malathion, Parathion, Dicrotophos, clorpyriphos) Carbamates (Carbaryl, Propoxur) and Pyrethroids (Allethrin, Cypermethrin).</li> <li>Advantages and disadvantages of chemical control.</li> </ol> </li> </ul>	7	5
	2.3	<ul> <li>i. Biological control by [predators, parasites and microbes (Bacteria, viruses), fungi, Nematodes]; Biological control Strategies - Introduction, Augmentation and Conservation</li> <li>ii. Use of Hormones and Pheromones.</li> <li>iii. Autocidal control - Sterile male technique, male confusion technique, genetic technique</li> </ul>	5	5
3		Beneficial Insects	15	
	3.1	Industrial Entomology: Apiculture & Sericulture. Lac insects and Black Soldier Flies ACTIVITY: Set up a waste management unit involving Black Soldier Fly and submit report with geotagged photos.	8	4
	3.2	Importance of insect Pollinators with example- honey bee, wasp, butterfly Edible insects & human nutrition	2	4
	3.3	Forensic Entomology: Brief mention of Common insects of Forensic importance - Order Diptera-Calliphoridae, Sarcophagidae & Muscidae Order Coleoptera - Staphylinidae, Histeridae, Silphidae, Dermestidae & Cleridae	3	4

		Steps involved: i) Collection of entomological evidence during a death investigation. ii) Temperature and climatic records, iii) collection, preservation and handling of insects/maggots from the crime scene. iv) Analysis of entomological evidence and estimating PMI (Post Mortem Index) using Maggot age and Insect succession.		
4		Medical Entomology:	15	
	4.1	Pests of man and their management: Mosquitoes- Anopheles, Culex, Aedes, houseflies, bed bugs, head lice, house dust mites. Diseases caused by insects.	8	1,4
	4.2	Pests of domestic animals and their management: cattle, poultry, pet animals:- (bird louse, <i>Hypoderma</i> , screwworms, <i>Gasterophilus</i> ) Diseases caused.	7	1,4
5		Teacher Specific Module		

Teaching and	Classroom Procedure (Mode of transaction)				
Learning	Lectures, virtual tours to observe and identify insect pests.				
approach					
	MODE OF ASSESSMENT				
	A. Continuous Comprehensive Assessment (CCA)				
	Theory Total =30 marks				
	Viva, Test Papers, Submission of pest box, Submission of				
Assessment	report with geotagged photo of activity				
Types	B. End Semester Examination				
	Theory Total = 70 marks, Duration 2 hrs				
	Short Essays 8 out of 10 x4 = 32 marks;				
	Short questions 14 out of 16 x2 = 28 marks				
	Fill in the blanks $10x1 = 10$ marks.				
REFERENCES	Syllabus Index				

#### REFERENCES

- 1. Amrul N F et.al., A Review of Organic Waste Treatment Using Black Soldier Fly Hermetia illucens), Sustainability 2022, 14(8), 4565; https://doi.org/10.3390/su14084565
- 2. Beutel, R. G., & Leschen, R. A. B. (2005). Insect Morphology and Systematics. Walter de Gruyter.
- 3. Chapman R. F. Simpson S. J. & Douglas A. E. (2013). The insects: structure and function (Fifth). Cambridge University Press.
- Deepak Kumar Verma (1999). Applied Entomology. Mittal Publications.
- Joly, G., & Nikiema, J. (2019). Global experiences on waste processing with black soldier fly (Hermetia illucens): From technology to business. Resource Recovery and Reuse,

- 6. Lalander, C.; Diener, S.; Zurbrügg, C.; Vinnerås, B. Effects of feed stock on larval development and process efficiency in waste treatment with black soldier fly (*Hermetia illucens*). J. Clean. Prod. 2019, 208, 211–219
- 7. Liu, C.; Wang, C.; Yao, H. (2019) Comprehensive resource utilization of waste using the black soldier fly (Hermetia illucens (L.))(Diptera: Stratiomyidae). Animals, 9, 349
- 8. Liu, T., Awasthi, M. K., Awasthi, S. K., Duan, Y., & amp; Zhang, Z. (2020). Effects of black soldier fly larvae (Diptera: Stratiomyidae) on food waste and sewage sludge composting. Journal of Environmental Management, 256,
- 9. Marshall, S. A. (2006). Insects: Their Natural History and Diversity. Firefly Books.
- 10. Mentari, P. D., Nurulalia, L., Permana, I. G., & D., Yuwono, A. S. (2020).
- 11. Decomposition characteristics of organic solid waste from traditional market by black soldier fly larvae (Hermetia illucens L.). International Journal of Applied Engineering Research, 15(7), 639–647.
- 12. Myers, H.M.; Tomberlin, J.K.; Lambert, B.D.; Kattes, D. (2014) Development of black soldier fly (Diptera: Stratiomyidae) larvae fed dairy manure. Environ. Entomol., 37, 11–15.
- 13. Pedigo, L. P., & Rice, M. E. (2009). Entomology and Pest Management. Pearson.
- 14. Singh, A.; Kumari, K. (2019) An inclusive approach for organic waste treatment and valorisation using black soldier fly larvae: A review. J. Environ. Manag., 251,
- 15. Tembhare, D.B. (2000). Modern Entomology. Himalaya Publishing House.
- 16. Vasantharaj David & Kumaraswami, T (2000). Elements of Economic Entomology. Popular Book Depot.
- 17. Wang, G.; Peng, K.; Hu, J.; Yi, C.; Chen, X.; Wu, H.; Huang, Y. Evaluation of de-fatted black soldier fly (Hermetia illucens L.) larvae meal as an alternative protein ingredient for juvenile Japanese seabass (Lateolabrax japonicus) diets. Aquaculture 2019, 507, 144–154.
- 18. https://ncipm.icar.gov.in/Horticulture/PDF/Pest%20of%20Fruit%20Trees.pdf
- 19. Composting with Black Soldier Flies, Direct Compost Solutions, https://directcompostsolutions.com >composting-with black flies

#### SUGGESTED READINGS

- 1. Nalina Sundari, M.S and Santhi, R (2006) Entomology. MJP Publishers
- 2. NPCS Board of Consultants & Engineers, Chennai.(2015) The complete book on Beekeeping and honey processing, 2nd Edition, NIIR Project consultancy services, 106- E kamala Nagar Delhi 110007.
- 3. Vijayakumaran Nair, K, Manju, K.G. and Minimol, K. C.(2015) Applied Zoology, Academia press, Thiruvananthapuram



# MAHATMA GANDHI UNIVERSITY KOTTAYAM

Programme	BSc (Honours) ZOOLOGY						
Course Name	AQUAFAI	AQUAFARMING					
Type of Course	DCE	1	0				
Course Code	MG7DCE2	MG7DCEZGY401					
Course Level	400						
Course Summary	Course will Aqua farmi		udents to u	nderstand th	e various	aspects of	
Semester	VII		Credits	15	4	Total	
Course	Learning	Lecture	Tutorial	Practical	Others	Hours	
Details	Approach	4	AVON	) <del>                                     </del>		60	
Pre-requisites, if any			ATIC	- 100			

# COURSE OUTCOMES (CO)

CO No.	Expected Course Outcome	Learning Domains *	PO No		
1	Identify the different aquaculture systems.	U	2		
2	Demonstrate skills in advanced aquaculture technologies, aquarium management, breeding of ornamental fish, seed production of common cultivable species, and aquaponics.	U, S	2		
3	Explain nutritional requirements and the processing and preservation of farming products.	A	2		
4	Analyse the symptoms, diagnosis, and prevention/control of aquatic animal diseases.	An	2		
5	Explain the effects of aquaculture methods on the environment.	A	3,8		
*Rei	*Remember (K), Understand (U), Apply (A), Analyse (An), Evaluate (E), Create (C), Skill (S), Interest (I) and Appreciation (Ap)				

### **COURSE CONTENT**

Module	Units	Course description	Hrs	CO No.
1		Introduction to Aquaculture	18	
	1.1	Definition, scope, importance & types.  Fin fish & shellfish culture.  Different aquaculture systems: Pond, embankment pond, cage, pen, running water/race ways, extensive, intensive and semi-intensive culture systems, Integrated Multi trophic Aquaculture (IMTA)	3	1
	1.2	Pond preparation & management (Soil & Water quality management), Breeding & nursery rearing.  Hatchery management. Prawn culture. Mussel culture - raft, pole.	10	1,2
	1.3	Nutritional requirements, Probiotics used in aquafarming.  Types of feed, Methods and techniques involved in the formulation of fish feed.  Processing & preservation of farming products  ACTIVITY  1. Identify live fish food organisms & culture any one organism.  2. Survey of different feeds used in different hatcheries.	5	3
2		Aquarium management, Integrated farming & Aquaponics	14	
	2.1	Aquarium - water quality management, biological filter & aeration.  Breeding of ornamental fishes - Angel, Gourami, Fighter and Guppy (live bearer), rearing, brood-stock management & transport	7	2
	2.2	Integrated farming: Fish-cum-livestock/poultry farming, paddy-cum-fish farming, Sewage-fed fish culture	5	1
	2.3	Aquaponic systems  ACTIVITY  Construct aquaponics systems at home & report submission (attach Geo-tagged photos)	2	2

3		Advanced technologies and Health management practices in aquaculture	15	
	3.1	Recirculating Aquaculture System (RAS) for the sustainable development of Aquaculture	3	2
	3.2	Monosex culture or Neo-female technology, GIFT (Genetic Improvement of Farmed Tilapia), Biofloc Technology	4	2
	3.3	Bio security & quarantine.	2	4
	3.4	Diseases (Viral, bacterial, fungal & parasitic) of fin fish & shellfish, treatment & prophylactic measures	5	4
	3.5	Predators ACTIVITY A survey of nearby aquaculture systems and report different diseases/parasites observed from farm	1	4
4		Environmental impact of Aquaculture	13	
	4.1	Positive: Utilization of waste from other farming systems in aquaculture Utilization of derelict water bodies for aquaculture. Weed control	3	5
	4.2	Negative: Environmental consequences related to hyper-nutrification, leaching of chemicals/ drugs into the environment, misuse of productive land.  Introduction of exotic pathogens / diseases into the environment through indiscriminate/clandestine movement of fish seeds  Remedial measures	5	5
	4.3	Aquacultural wastes and new developments in waste minimization.  Enforcement of rules & regulations for sustainable aquaculture	5	4
5		Teacher Specific Module		

Classroom Procedure (Mode of transaction) Classroom, videos of reputed farmers/institutions/processing		
units, success stories of aqua farmers.  MODE OF ASSESSMENT  A. Continuous Comprehensive Assessment  Theory Total=30 marks - Quiz, Test Papers, one activity from module 1, report submission of activity from module 3  B. End Semester Examination  Theory Total 70 marks, Duration - 2 hrs  Short Essays 8 out of 10 x4=32 marks;  Short questions 14 out of 16 x2 = 28 marks  Fill in the blanks 10x1 = 10 marks		

#### REFERENCES

- 1. Anand.S. Upadhyaya. (1994). Handbook on design, construction and Equipments in coastal aquaculture Shrimp Farming. Allied Publishers Pvt.Ltd., Bombay.
- 2. Andrew, C., Excell, A. and Carrington, N., (1988). The Manual of fish Health. Tetra Press, Morris Plains, NJ, USA.
- 3. King, M. (2018). Fisheries Biology, Assessment, and Management. Wiley.
- 4. Lekang, O. I. (2013). Aquaculture Engineering. Wiley.
- 5. Lightner, D.V and Redman, R.M., (1998). Shrimp disease diagnostic methods. Aquaculture, 164, 201-220.
- 6. Lucas, J. S., & Southgate, P. C. (2012). Aquaculture: Farming Aquatic Animals and Plants. Wiley-Blackwell.
- 7. Lucas, J. S., & Southgate, P. C. (2012). Aquaculture: Farming Aquatic Animals and Plants. Wiley.
- 8. Lucas, J. S., & Southgate, P. C. (2012). Aquaculture: Farming Aquatic Animals and Plants. Wiley-Blackwell.
- 9. Marine Products Export Development Authority. (1993). Handbook on Aquafarming Series. Aquaculture Engineering and Water quality Management. MPEDA.Kochi.
- 10. Mialhe, E., Boulo, V., Bachere, E., Hervio, D., Cousin, K., Noel. T., Ohresser, M., le Deuff, R.M., Despres, B., and Gendreau, S., (1992). Development of new methodologies for diagnosis of infectious disease in molluscs and shrimp aquaculture. Aquaculture, 107, 155-164.
- 11. Palm, H. W. (2016). Aquaculture Medicine. Wiley.
- 12. Panday B N, Kamal Jaiswall & Suman Mishra (2017) Recent advances in Aquaculture Narendra publishing house
- 13. Pandey, K. and Shukla, J. P. (2007): Fish and fisheries.
- 14. Pillay.T.V. R and Kutty.M.N. (2005). Aquaculture Principles and Practices. 2nd Edn. Wiley- Blackwell.
- 15. Plumb, J. A. (2010). Health Maintenance and Principal Microbial Diseases of Cultured Fishes. Wiley-Blackwell Publishers
- 16. Rechard W Sodergberg (2017) Aquaculture technology, Tailor & Francis
- 17. Ronald J. Roberts. (2012). Fish Pathology. 4th Edn. Wiley Blackwell.
- 18. Sanil N.K. and K.K. Vijayan (2008) Diseases in Ornamental Fishes. In: Ornamental Fish Breeding, Farming and Trade. Kurup B.M., (Ed). Dept of Fisheries, Govt. of Kerala.

- 19. Santhanam R, N.Ramanathan and B. Jegadeesan. (1990). Coastal Aquaculture in India. CBS Publishers & distributors, New Delhi.
- 20. Santhanam R, N.Sukumaran& P. Natarajan, (1990). Manual of Freshwater Aquaculture. Oxford &IBH Publishing Co. Pvt. Ltd.
- 21. Santhanam.R., Sukumaran.N and Natarajan.P. (1990). A Manual of Freshwater Aquaculture Oxford & IBH Publishing Co. Pvt. Ltd.
- 22. Sinderman.C.J.(1990) Principal diseases of marine fish and shellfish.Vol 1 &2. Academic Press.
- 23. Smith, J. A. (2018). Aquaculture and Fisheries: Understanding Environmental Impacts. Academic Press.
- 24. Smith, J. A. (2018). Aquaculture and Fisheries: Understanding Environmental Impacts. Academic Press.
- 25. Snieszko.S.F. and Herbert.R.Axelrod. (1970). Diseases of Fishes.
- 26. Stickney.R.R. (Eds.). (2000). Encyclopedia of Aquaculture. Wiley.
- 27. Stickney.R.R.(1994). Principles of Aquaculture. John Wiley and sons Inc.
- 28. Subasinghe, B. and Barg, U., (1998). Challenges to Health Management in Asian Aquacultutre. Asian Fisheries Science, 11, 177-193.
- 29. Sugunan.V.V. (1995). Reservoir Fisheries of India. FAO Fisheries Technical Paper 345.
- 30. Thomas P.C, Suresh Ch. Rath and Kanta Das Mohapatra. (2003). Breeding and Seed production of finfish and shellfish. Daya Publishing House.
- 31. Thompson, W. N. (2015). Fisheries: Principles and Management. Wiley.
- 32. Unnithan.K.Asokakumaran. (1985). A guide to prawn farming in Kerala. CMFRI Speial publication No. 21 Kochi.
- 33. Woo, P. T. K. (2006). Fish Diseases and Disorders: Volume 1: Protozoan and Metazoan Infections. CAB International.
- 34. Woo, P. T. K., & Bruno, D. W. (2006). Fish Diseases and Disorders: Volume 2: Non-Infectious Disorders. CABI Publishing; 2nd edition.

#### SUGGESTED READING

- 1. Anna Mercy, T. V., Gopalakrishnan, A., Kapoor, D. and Lakra, W. S. (2007). Ornamental Fishes of the Western Ghats of India. National Bureau of Fish Genetic Resources, Kochi.
- 2. Sreekanth G. B., Trivesh S. Mayekar, Sudhir Kumar, Purva Rivonkar, Tincy Varghese, Sikendra Kumar, Chakurkar E. B. Fresh Water Ornamental Fish culture and Management, Technical Bulletin Number 69, Published by Dr. Eaknath B. Chakurkar, Director ICAR- Central Coastal Agricultural Research Institute, Old Goa



### MAHATMA GANDHI UNIVERSITY KOTTAYAM

Programme	BSc (Hor	BSc (Honours) ZOOLOGY				
<b>Course Name</b>	LIVEST	LIVESTOCK AND POULTRY MANAGEMENT				
Type of Course	DCE	DCE				
<b>Course Code</b>	MG7DC	MG7DCEZGY402				
Course Level	400	400				
Course Summary	for rearing on the she	Livestock & Poultry Management focus on the basic techniques for rearing Cattle, Goat, Pig and Rabbit and poultry. Its emphasis on the shelter breeding, feeding and management of livestock and poultry.				
Semester	VII	W	Credits	/5://	4	Total
Course	Learning	Lecture	Tutorial	Practicum	Others	Hours
Details	Approach	4	W-DV	///		60
Prerequisites, if any			TR	. 1111		•

# COURSE OUTCOMES (CO)

CO No.	Expected Course Outcome	Learning Domains*	PO No			
1	Identify common breeds and diseases of rabbits, pigs, Indian goat poultry, quail, and ducks.	U	1,2			
	maian goat poultry, quair, and ducks.					
2	Differentiate the housing and nutritional requirements	A	1,			
	of rabbits, pigs, Indian goats, poultry, quail, and ducks.		2,3			
3	Select breeding stock for livestock, poultry, quail, and	A	1, 2			
	duck.					
4	Demonstrate skills in cuniculture, poultry, quail, duck,	C	1, 2, 3, 6			
	piggery, and dairy farming.		3, 6			
5	Create health care plans for rabbits, pigs, poultry, quail,	С	1,			
	Indian goats, and ducks in order to prevent diseases.		2,3			
*	*Remember (K), Understand (U), Apply (A), Analyse (An), Evaluate (E),					

\*Remember (K), Understand (U), Apply (A), Analyse (An), Evaluate (E), Create (C), Skill (S), Interest (I) and Appreciation (Ap)

### **COURSE CONTENT**

Module	Units	Course description	Hrs	CO No.
1		Poultry Husbandry	15	
	1.1	Introduction, Morphology of chick. Poultry breeds in India, Broilers and layers, Poultry Housing and Equipment. Poultry feed and its composition, mixing of feeds, different mills used (Hammer, mixture, pellet); premix preparation, raw materials, feed mill operation). Importance of egg production, Nutritive value of eggs and meat. Diseases and their control.	7	1, 2, 3,4, 5
	1.2	Quail farming (Coturnix coturnix) Introduction, care of quail chicks, care of adult quails, care of breeding quails, ration for quail, care of hatching eggs. Health care, use of quail egg and meat. Sources of quality chicks.	5	1, 2, 3,4, 5
	1.3	Duck farming Husbandry of ducks – Breeds in India, Advantages of duck rearing. Housing, feeding and management of ducks.	3	1, 2, 3,4, 5
2	(	Dairy farming	19	
	2.1	Definition and importance of cattle farming, Breeds of cattle.	3	1,3
	2.2	Housing for dairy cattle, Management of cross breed cows, Health management, Milk production	8	2,3,4,
	2.3	Introduction and Breeds of Indian Goat. Medicinal importance of goat milk. Avoidance of goatery odour in milk.	2	1,4
	2.4	Breeding Management- Fitness of purchase for first breeding – methods of detection of heat – Natural Service and artificial insemination – Care of the pregnant Animals – Breeding stock –Use of teaser – Culling.	3	3,4
	2.5	Feeding Management- Feeding habits of Goats, Nutritional requirement of goat, Housing, care of kids.	1	2

	2.6	Health Management- Management in the prevention and control of diseases, Deworming, Dipping, and spraying.	2	5
3		Piggery (Pig Farming)	11	
	3.1	<b>Piggery</b> : Piggery development in India, Breeds of Pigs, Advantages and disadvantages of swine keeping. Selection of quality adults, mechanism of reproduction, and management.	5	1,3
	3.2	Housing and Feeding Sanitation and hygiene of Pigs, Nutrition and Digestion in pigs.	4	2
	3.3	Diseases and prevention	2	5
4		Cuniculture	15	
	4.1	Cuniculture: Breeds of Rabbit: Common Breeds of rabbits (For wool production: Angora: For meat/Fur skin production (New Zealand white, White Californian, Soviet Chinchilla) For fancy/hobby purposes (Polish, Palmino, Havana, Beveren, New Zealand, Red, English Spot white, Dutch) Importance of rabbit for meat and fur production.	7	1
	4.2	Rabbit production - Housing and Breeding :	5	2,3,4,
	4.3	Health care and Management of young rabbits, managing broiler rabbits, managing wool rabbits, Feeding of rabbits.		5
5		Teacher Specific Module		

Teaching and	nd Classroom Procedure (Mode of transaction)			
Learning approach	Lecture, Videos, Farm visits			
	MODE OF ASSESSMENT			
	A. Continuous Comprehensive Assessment (CCA)			
	Theory Total =30 marks			
Assessment	Quiz, Test Papers, Seminar, Assignment			
Types	B. End Semester Examination			
	Theory Total = 70 marks, Duration 2 hrs			
	Short Essays 8 out of 10 x4 = 32 marks			
	Short questions 14 out of 16 x2 =28 marks			
	Fill in the blanks $10x1 = 10$ marks			

#### REFERENCES

- 1. Banerjee, G.C. (2019). A Textbook of Animal Husbandry. Oxford and IBH Publishing.
- 2. Indian Council of Agricultural Research (ICAR). (2022). A Handbook of Animal Husbandry. ICAR.
- 3. Jaiswal, V., & Jaiswal, K. K. (2018). Economic Zoology. New Age International.
- 4. Sastri, N.S.R., Thomas, C.K., & Singh, R.A. (2007). Livestock Production and Management. New Age International.
- 5. Singh, R. (2012). Essentials of Animal Production and Management. Standard Publishers Distributors.
- 6. Verma, D.N. (1992). A Textbook of Livestock Production Management in Tropics. Kalyani Publishers.



विद्यया



# MAHATMA GANDHI UNIVERSITY KOTTAYAM

Programme	BSc (Honours) ZOOLOGY					
Course Name	SOLID WASTE MANAGEMENT					
Type of Course	DCE					
Course Code	MG7DCEZGY403					
Course Level	400					
Course Summary	Principles, practices, and challenges associated with the management of solid waste, generation, collection, transportation, treatment, disposal, recycling and the environmental and public health implications of improper waste management, and the regulatory frameworks governing waste disposal. Students explore the importance of adopting sustainable waste management practices to minimize environmental pollution, conserve natural resources, and promote public health. They also examine the social, economic, and cultural factors influencing waste generation and management decisions.					
Semester	VII	Credits	तमक्न	34	4	Total
Course Details	Learning	Lecture	Tutorial	Practical	Others	Hours
	Approach	4				60
Pre requisites, if any		MGU -	UGP			

COURSE OUTCOMES (CO)

CO No.	Expected Course Outcome	Learning Domains *	PO No
1	Explain the types, sources, composition, and characteristics of solid waste, including hazardous and non-hazardous materials.	U	2,3
2	Describe waste management techniques, including waste reduction, recycling, composting, and landfill management, and the benefits and limitations of each approach.	U	2,3
3	Demonstrate skills in composting and thermal conversion methods.	A,S	2
4	Acquire skills in developing comprehensive and sustainable waste management plans tailored to specific contexts, considering factors such as waste generation rates, local regulations, community needs, and available resources.	A,S	2,8
5	Analyse landfill design, construction, operation, and closure procedures to determine their environmental impacts and propose mitigation measures for environmental sustainability.	An	1,8

<sup>\*</sup>Remember (K), Understand (U), Apply (A), Analyse (An), Evaluate (E), Create (C), Skill (S), Interest (I) and Appreciation (Ap)

#### **Course Contents**

Module	Units	Course description		CO No.
1		Introduction	15	
	1.1	Definition, overview of solid waste management, types of solid wastes, sources of solid wastes, properties of solid wastes, Factors affecting the type and quality of waste, causes of solid waste generation, associated risks of solid wastes, Physical and chemical composition of municipal solid waste, hierarchy of waste management options.		1,4
2		Solid waste management	15	

	2.1	Key components of solid waste management, Generation, storage (containers), collection, transportation (human powered, animal powered and motorized) and disposal (Landfills, composting, incineration and pyrolysis), Recycling and resource recovery. Lay out of routes. Methods of handling and processing of solid wastes: separation, screening, size reduction, densification, baling, cubing, compaction, and pelleting.		2
3		Landfilling	15	
	3.1	Site selection criteria, landfill layout, landfill sections, Occurrence of gases and leachate in landfills: composition and characteristics, generation factors, initial adjustment phase, transition phase, acid formation phase, methane formation phase, maturation phase of gases and leachate, advantages and disadvantages.		5
4		Composting and thermal conversion methods	15	
	3.1	Composting: definition, types, process description, design and operational consideration of aerobic composting; process description, design and operational consideration of anaerobic composting.  Vermicomposting: species of earthworms used.  Black soldier flies for waste decomposition, Thermal conversion methods: incineration/combustion, pyrolysis and gasification, energy recovery system.  ACTIVITY: Prepare a vermicomposting unit and submit report along with geo-tagged photos		3
5		Teacher Specific Module		

Teaching and Learning Approach	Classroom Procedure (Mode of transaction) Lecture, Videos		
Assessment Types	MODE OF ASSESSMENT  A. Continuous Comprehensive Assessment Theory Total = 30 marks Quiz, Test Papers, seminar, report submission of activity  B. End Semester Examination Theory Total = 70 marks, Duration 2 hrs Short Essays 8 out of 10 x4 = 32 marks Short questions 14 out of 16 x2 = 28 marks Fill in the blanks 10x1 = 10 marks		

#### REFERENCES

- 1. Amrul N F et.al., A Review of Organic Waste Treatment Using Black Soldier Fly (*Hermetia illucens*), Sustainability 2022, 14(8), 4565; https://doi.org/10.3390/su14084565
- 2. Epstein, E. (2015). Disposal and Management of Solid Waste: Pathogens and Diseases, 1st Edition.
- 3. Joly, G., & Nikiema, J. (2019). Global experiences on waste processing with black soldier fly (Hermetia illucens): From technology to business. Resource Recovery and Reuse,
- 4. Juhasz, A. L., Magesan, G., & Naidu, R. (Eds.). (2004). Waste Management, 1st Edition. Science publishers, US.
- 5. Kumar, S. (2016). Municipal Solid Waste Management in Developing Countries, 1st Edition.
- Lalander, C.; Diener, S.; Zurbrügg, C.; Vinnerås, B. Effects of feed stock on larval development and process efficiency in waste treatment with black soldier fly (Hermetia illucens). J. Clean. Prod. 2019, 208, 211–219
- 7. Liu, C.; Wang, C.; Yao, H. (2019) Comprehensive resource utilization of waste using the black soldier fly (Hermetia illucens (L.))(Diptera: Stratiomyidae). Animals, 9, 349
- 8. Liu, T., Awasthi, M. K., Awasthi, S. K., Duan, Y., & amp; Zhang, Z. (2020). Effects of black soldier fly larvae (Diptera: Stratiomyidae) on food waste and sewage sludge composting. Journal of Environmental Management, 256,
- 9. Mentari, P. D., Nurulalia, L., Permana, I. G., & Decomposition characteristics of organic solid waste from traditional market by black soldier fly larvae (Hermetia illucens L.). International Journal of Applied Engineering Research, 15(7), 639–647.
- 10. Myers, H.M.; Tomberlin, J.K.; Lambert, B.D.; Kattes, D. (2014) Development of black soldier fly (Diptera: Stratiomyidae) larvae fed dairy manure. Environ. Entomol., 37, 11–15.
- 11. Pitchel, J. (2005). Waste Management Practices: Municipal, Hazardous, and Industrial 1st Edition. CRC Press.
- 12. Singh, A.; Kumari, K. (2019) An inclusive approach for organic waste treatment and valorisation using black soldier fly larvae: A review. J. Environ. Manag., 251,
- 13. Wang, G.; Peng, K.; Hu, J.; Yi, C.; Chen, X.; Wu, H.; Huang, Y. Evaluation of de-fatted black soldier fly (Hermetia illucens L.) larvae meal as an alternative protein ingredient for juvenile Japanese seabass (Lateolabrax japonicus) diets. Aquaculture 2019, 507, 144–154.
- 14. https://ncipm.icar.gov.in/Horticulture/PDF/Pest%20of%20Fruit%20Trees.pdf
- 15. Composting with Black Soldier Flies, Direct Compost Solutions, https://directcompostsolutions.com > composting-with black flies



mgu - ugp Syllabus Index



### MAHATMA GANDHI UNIVERSITY KOTTAYAM

Programme	BSc (Hor	nours) ZOO	LOGY			
Course Name	ADVAN	CED IMMU	NOLOGY	7		
<b>Type of Course</b>	DCC					
<b>Course Code</b>	MG8DC	CZGY400	VDW			
<b>Course Level</b>	400	COD	100			
Course Summary	Covers concepts in immunogenetics, immunotherapy and the molecular basis of immune-related diseases. Students gain a deep understanding of cutting-edge research, including the role of immunology in cancer, autoimmunity, and infectious diseases. Practical applications in advanced areas such as vaccine development and emerging immunotherapies are also discussed. Overall, this course equips students with a comprehensive knowledge of advanced immunological principles and their relevance in modern biomedical research					
Semester	VIII		Credits		4	Total
Course	Learning	Lecture	Tutorial	Practical	Others	Hours
Details	Approach	<i>CT2T</i> <sup>3</sup> 31	गतमः	-121		75
Pre-requisites, if any				3 1111		

## COURSE OUTCOMES (CO) GU - UGP

CO No.	<b>Expected Course Outcome</b>	Learning Domains*	PO No
1	Describe fundamental understanding of Antigens and Antibodies, Antigen- Antibody reactions and their clinical	***	1
	applications, structure of Immunoglobulins, Hypersensitivity reactions	U	
2	Assess the role of MHC and Complement system in immunological mechanisms	Е	2
3	Differentiate autoimmune diseases and immunodeficiency disorders	An	3
4	Appraise the recent trends in vaccine production immunotherapy and transplantation immunology	Е	3
5	Develop skills in performing immunological tests	S & I	4
*R	emember (K), Understand (U), Apply (A), Analyze (An), Evali (C), Skill (S), Interest (I) and Appreciation (Ap)	uate (E),Cre	ate

### **COURSE CONTENT**

## **Content for Classroom transaction (Units)**

Module	Units	Course description	Hrs.	CO No.
1		Antigen, Antibody & Antigen-Antibody Interaction	17	
	1.1	Antigens: Types - Haptens, Adjuvants, Epitopes (T cell and B cell Epitopes).	2	1
	1.2	Immunoglobulins: fine structure, classes and functions. Antigenic determinants of immunoglobulin – Isotype, Allotype and Idiotype. Mechanisms of antibody diversity (V(D)J recombination).	3	1
	1.3	Hybridoma technology. Monoclonal antibodies and clinical uses. Novel antibody engineering techniques	2	1
	1.4	Strength of antigen-antibody interaction- antibody affinity and avidity.	2	1
	1.5	Types of antigen-antibody reactions - Cross-reaction, Precipitation, Agglutination and Flocculation	2	1
	1.6	Immunological Techniques - ELISA, RIA, Immunoprecipitation, Widal, Coombs, VDRL and Radio-allergosorbent Test (RAST). Flow cytometry and fluorescence. Immunoelectron microscopy and Immunofluorescence.	6	1
2		Complement system and MHC	8	
	2.1	The Complement system and its activation pathways- Classical, Alternate and Lectin Pathways. Terminal sequence of complement activation (MAC).	2	2
	2.2	Regulation of complement activity and complement deficiencies.	3	2
	2.3	General organization and inheritance of MHC. MHC genes - HLA Complex in humans. MHC-peptide interaction. Expression of MHC molecules on different cell types. Biological significance of MHC.	3	2
3		A. Immunodeficiency diseases, Autoimmunity and Hypersensitivity. & B. Vaccines and Transplantation Immunology	20	
	3.1	A. Immunodeficiency diseases, Autoimmunity and Hypersensitivity Congenital immunodeficiency diseases. A brief account on SCID, Wescott-Aldrich Syndrome (WAS), Ataxia, Chronic Granulomatous Disease (CGD), Leukocyte Adhesion Deficiency (LAD). Acquired Immunodeficiency Disease (AIDS).	3	3
	3.2	Autoimmunity. Organ- specific autoimmune diseases (Hashimoto's thyroiditis) and Systemic auto-immune diseases (Pernicious Anemia).	2	3

	3.3	Acute and Chronic Inflammation. A brief account on Role of Chemokines and cytokines in immune system. Hypersensitivity. A brief account on different types with example. IgE- mediated (type- I) hypersensitivity (Anaphylaxis). Antibody- mediated cytotoxic (type- II) hypersensitivity (Transfusion reaction). Immune complex- mediated (type- III) hypersensitivity (Arthus reaction). Delayed type (type- IV) hypersensitivity (Mantaux test). Stimulatory (type V) hypersensitivity (Grave's diseases)	4	1
	3.4	B. Vaccines and Transplantation Immunology Types of Vaccines - Whole organism vaccines, Purified macromolecules as Vaccines, Recombinant vector vaccines, DNA, and mRNA vaccines. Synthetic peptide vaccines, Multivalent subunit vaccines. Therapeutic cancer vaccines.	3	4
	3.5	Vaccine Development Process - Preclinical research and animal testing, Clinical trial phases (I, II, III), Regulatory approval and post-marketing surveillance. Ethical aspects of vaccine research and distribution: Public perception and vaccine hesitancy, Balancing individual rights and public health	5	4
	3.6	Transplantation Immunology: Different types of Transplantations. Immunologic basis of graft rejection. Clinical manifestation of graft rejection. General and specific immunosuppressive therapy for transplant recipients.	3	4
4		Practicals	30	
	1	Differential leucocyte and total leucocyte count		ı
	2	Histological study of Bone marrow, Thymus, Spleen and lymph nodes through slides/ Photographs		
	3	Principle and procedure of separation of lymphocytes from whole blood, showing videos of the experiment		5
	4	Principle and procedure of separation of T and B lymphocytes, showing videos of the experiment		3
	5	Virtual lab/Demonstration/Lab visit/ Short video of		
		WIDAL Test, Western Blotting, ELISA, VDRL Test		
	6	Single diffusion in one dimension (Oudin test)		
	0	, ,		

Teaching	Classroom Procedure (Mode of transaction)
and Learning	Lecture, videos, Interactive discussions and case studies
Approach	
	MODE OF ASSESSMENT
	A. Continuous Comprehensive Assessment (CCA)
	Theory Total =25 marks - Quiz, Test Papers, Seminar
	<b>Practical Total = 15 marks</b> , Lab performance, Record, Lab Test
	B. End Semester Examination
	Theory Total = 50 marks, Duration 1.5 hrs
Assessment	Short Essays 5 out of 7 $x4 = 20$ marks
Types	Short questions 10 out of 12 x2 =20 marks
	Fill in the blanks $10x1 = 10$ marks
	Practical Total = 35 marks, Duration 2 hrs
	Record 10 marks, Examination 25 marks:
	Differential leucocyte count – 15 marks
	Separation of T and B lymphocyte/ Oudin test – 4 marks
	Spotter identification from module 2 & 5 (one each)– 6 marks

### REFERENCES

- 1. Abbas, Abul K., Pillai, Shiv, Lichtman, Andrew H. (2013). Basic immunology: functions and disorders of the immune system (4th). Philadelphia: Elsevier Saunders.
- 2. Delves, Petter J., Martin, Seamus J., Burton, Dennis R., Roitt, Ivan M.. (2017). Roitt's Essential Immunology (13). London: Wiley Blackwell.
- 3. Ford P.J. (2010). Immunological techniques: ELISA, flow cytometry, and immunohistochemistry. Methods in molecular biology (Clifton, N.J.), 666, 327–343.
- 4. Gratzinger, D., Jaffe, E. S., Chadburn, A., Chan, J. K., de Jong, D., Goodlad, J. R., Said, J., & Natkunam, Y. (2017). Primary/Congenital Immunodeficiency: 2015 SH/EAHP Workshop Report-Part 5. American journal of clinical pathology, 147(2), 204–216.
- 5. Huang, W., Percie du Sert, N., Vollert, J., & Rice, A. S. C. (2020). General Principles of Preclinical Study Design. Handbook of experimental pharmacology, 257, 55–69.
- 6. Janeway CA Jr, Travers P, Walport M, et al.: Immunobiology: The Immune System in Health and Disease (2001). New York: Garland Science.
- 7. Mini K D; Microbiology (2023). Zoological Society of Kerala
- 8. Murphy, K., Weaver, C., Janeway, C. (2016). Janeway's Immunobiology. Garland Science.
- 9. Punt J, et al. Kuby Immunology. (2019)8th ed. New York, NY: W.H. Freeman and Company;
- 10. Types and phases of clinical trials: What are clinical trial phases? American Cancer Society. (2020, August 18). <a href="https://www.cancer.org/cancer/managing-cancer/making-treatment-decisions/clinical-trials/what-you-need-to-know/phases-of-clinical-trials.html">https://www.cancer.org/cancer/managing-cancer/making-treatment-decisions/clinical-trials/what-you-need-to-know/phases-of-clinical-trials.html</a>



## MAHATMA GANDHI UNIVERSITY **KOTTAYAM**

Programme	BSc (Hono	ours) ZOOI	LOGY				
Course Name	ANIMAL	ANIMAL SYSTEMATICS					
Type of Course	DCC						
<b>Course Code</b>	MG8DCC	ZGY401	IDE				
<b>Course Level</b>	400	GH	JUN /				
Course Summary	Covers principles of classification, evolutionary relationships, and the development of taxonomic systems. Students learn to identify and classify organisms based on morphological, molecular, and ecological characteristics. Emphasis is placed on understanding phylogenetic relationships &the hierarchical structure of taxonomy, from species to higher taxonomic levels. Students explore the history of taxonomy, current methods, and the impact of technology on modern systematics. Practical aspects include fieldwork and specimen collection for species identification.						
Semester	VIII		Credits		4	Total	
Course	Learning	Lecture	Tutorial	Practical	Others	Hours	
Details	Approach	3		- 5 (11)		75	
Pre requisites if any	//40	स्या अ	गृतगर	34111			

	RSE OUTCOMES (CO)  MGU - UGP					
CO No.	Expected Course Outcome	Learning Domains*	PO No			
1.	Understand the principles of taxonomy, Principles and application of Zoological nomenclature	U	1,10			
2.	Appreciate the role of taxonomy in biodiversity conservation and its significance in understanding and preserving natural ecosystems.		6			
3.	Identify and classify organisms using taxonomic keys, molecular techniques and morphological characteristics.	Е	2			
4.	Understand the principles of phylogeny, recent trends and its applications	U	1,2			
5.	Analyze and interpret phylogenetic trees to understand the evolutionary relationships among different species and their common ancestors.		1			
*Re	*Remember (K), Understand (U), Apply (A), Analyse (An), Evaluate (E), Create (C), Skill (S), Interest (I) and Appreciation (Ap)					

### **COURSE CONTENT**

## **Content for Classroom transaction (Units)**

Module	Units	s Course description		
1		Fundamentals of taxonomy and systematics	12	
1.1		Taxonomy and Systematics – Definition, Significance. Linnaeus and taxonomy. Hierarchical system of taxonomy-taxon, category, taxonomic rank, stages in taxonomy.	5	1
	Species concept - types, sub species, deme and other intra specific categories, Polytypic and monotypic species (Brief account).  Principles and applications of Zoological nomenclature: Zoological nomenclature - International Commission for Zoological Nomenclature - features, principles and rules, structure of ICZN code. Zoobank			1
			2	1
	1.4	Scientific name - uninomial, binomial and trinomial.	1	1
2		Taxonomic tools and techniques	20	
	2.1	Taxonomic procedures: collection, preservation, curation and process of identification.	3	2
	2.2	Zoological type: Definition and significance of Holotype, Paratype, Allotype, Neotype, Syntype, Lectotype.	2	3
	23	Taxonomic keys: Different types of taxonomic keys - single access keys, synoptic keys, dichotomous, polytomous keys and computer aided keys. Merits and demerits of keys.	1 /1	3
	2.4	Taxonomic publications: Types of taxonomic publications - atlas, catalogue, checklist, field guide, field book, hand book, manual. (Brief account). Encyclopedia of Life (EOL).		2
	2.5	Modern trends in Taxonomy: Approaches in taxonomy – Morphological, embryological, ecological, behavioural, cytological, biochemical, numerical, molecular approaches in taxonomy. e-taxonomy, Cybertaxonomy, Integrative taxonomy		4
	2.6	DNA Barcoding: steps involved in barcoding and applications of barcoding. Barcoding of life. International Barcode of Life (iBOL).		5
3		Phylogenetics and Cladistics	13	

	3.1	Phylogenetics: Phylogenetic tree - types (cladogram, phenogram, phylogram, dendrogram, curvogram, eurogram, swoopogram, chronogram), Molecular phylogeny – DNA markers (mitochondrial markers- Cyt b, Cyt C oxidase; nuclear markers – 16S rRNA, ITS, microsatellite repeats) (Brief description only). Molecular clock hypothesis. Phylocode. Tree of life.		2
	3.2	Cladistics: Clade (monophyletic, paraphyletic, polyphyletic) Phenotypic trait, ancestral versus derived characters - Plesiomorphy, apomorphy, synapomorphy and autapomorphy.		4
4		Practicals	30	
	2.	Study of museum specimens - 25 invertebrates and 25 vertebrates.  Preparation of dichotomous key of 4 specimens up to family/order (Insects/Spiders/ Fishes/ Snakes - any three taxa).		
	3.	Comparative study across different species to identify similarities and differences (Mosquito, Ant, Butterfly, Moth, Honeybee, Earthworm, Prawn, Spider, Crab – minimum two species each from any five taxa).		1
	4	Preparation of Cladogram based on the specimens provided (based on at least five museum specimens).		
	5	Visit to a Zoology Museum.		
5		Teacher Specific Module		

Teaching and	Classroom Procedure (Mode of transaction)
Learning approach	Lecture, museum visit
	MODE OF ASSESSMENT
g	A. Continuous Comprehensive Assessment (CCA) Theory Total =25 marks - Quiz, Test Papers, seminar
	Practical Total =15 marks -
	Lab performance, record, Lab Test
	B. End Semester Examination
Assessment	Theory Total = 50 marks, Duration 1.5 hrs
Types	Short Essays 5 out of 7 x4 =20 marks;
	Short questions 10 out of $12 \times 2 = 20 \text{ marks}$
	Fill in the blanks $10x1 = 10$ marks
	Practical Total -= 35 marks Duration 2 hrs
	Record 10 marks, Examination 25 marks:
	Dichotomous key preparation for 2 specimens – 14 marks;
	Cladogram – 6 marks; spotter identification – 5 marks

#### REFERENCES

- 1. Alfred, J. R., Das, B. and Sanyal, A. K. (1998). Faunal diversity in India. EN Vis Centre Zoological Survey of India.
- 2. Blackwelder, R. C. (1967). Taxonomy- A text and reference book. John Wiley and Sons Inc. New York, London, Sydney, 698 pp.
- 3. Dalela, R. C. and R. S. Sharma (1992). Animal Taxonomy. Jaiprakashmath & Co., Meerut
- 4. David, M.H. Craig Morits and K.M. Barbara, (1996), Molecular Systematics. Sinauer Associates, Inc.
- 5. Heywood, V. H and Watson, R. T. (1995), Global biodiversity assessment. UNEP, Cambridge University Press.
- 6. Hillis, D. M. Moritz, C. and Mable, B. K. (eds.) (1996). Molecular Systematics, Sinauer Associates, Sunderland.
- 7. Kapoor, V. C. (1998). Theory and Practice of Animal Taxonomy. Oxford & IBH, Publ., Co., New Delhi.
- 8. Kate, M., Springer Mayr, E., Linsley, E. G. and Usinger, R. L (1953). Methods and Principles of Systematic Zoology. Mc Graw Hill Book Company, Inc., New York.
- 9. Mayr, E. (1969). Principles of Systematic Zoology. Mc Graw Hill Inc., New York
- 10. Minelli, A. (1993). Biological Systematics. Chapman & Hall, London, 9. 387 pp.
- 11. Narendran, T. C. (2006), An introduction to Taxonomy, Zoological Survey of India, Kolkata.
- 12. Ross, H. H. (1974) Biological Systematics. Addison-Wesley Publishing Company, Inc.
- 13. Sandiard, O. T. Hindar, K. and Brown, A.HD. (1982). Conservation of biodiversity for sustainable development. Scandinavian University Press, Columbia.
- 14. Simpson, G. C. (1961) Principles of Animal Taxonomy, Oxford IBH
- 15. Tikader, B. K. (1983). Threatened Animals of India, ZSI Publication, Calcutta.
- 16. Wilson, E. O. (1988). Biodiversity, Academic Press, Washington
- 17. Winston, J.E.(2000). Describing species: Practical Taxonomic Procedures for Biologists, Columbia University Press, Columbia, USA



## MAHATMA GANDHI UNIVERSITY KOTTAYAM

Programme	BSc (Hono	BSc (Honours) ZOOLOGY					
Course Name	PANDEM	IC SCIENC	CE				
<b>Type of Course</b>	DCE	GAN	DHI				
<b>Course Code</b>	MG8DCE	ZGY400					
<b>Course Level</b>	400	400					
Course summary	of major p	The course is designed to understand the history and outbreaks of major pandemics of the world, basics of epidemiology, parasitism and explains major diseases with its causative organism.					
Semester	VIII		Credits		4	Total	
Course Details	Learning	Lecture	Tutorial	Practical	Others	Hours	
	Approach	pproach 3 1		75			
Prerequisite, if any	100	या अर	[तगर-	34/			

# COURSE OUTCOMES (CO) GU - UGP

CO No.	Expected Course Outcome	Learning Domains*	PO No				
1	Describe the Global History of Epidemics & Pandemics Outbreaks, Epidemics and Pandemics in India	U	1,3,6				
2	Distinguish Epidemics & Pandemics, epidemiology and their outbreak management	U	1,2,3,6,				
3	Explain Parasitism, pandemics caused by bacteria, virus, fungi, protozoa and multicellular parasites	R, U, An	1,2,3, 10				
4	Analyse the diseases by observing the symptoms	An	1,2				
*Ren	*Remember (R), Understand (U), Apply (A), Analyse (An), Evaluate (E), Create						

<sup>\*</sup>Remember (R), Understand (U), Apply (A), Analyse (An), Evaluate (E), Create (C), Skill (S), Interest (I) and Appreciation (Ap)

### **COURSE CONTENT**

## **Content for Classroom transaction (Units)**

Module	Units	Course description	Hrs	CO No.
1		Epidemiology	15	
	1.1	Global History of Epidemics & Pandemics Outbreaks, Epidemics and Pandemics in India	3	1
	1.2	Definition of Epidemiology. Epidemiological methods (Public health surveillance, remote sensing), Measuring infectious disease frequency, Patterns of infectious disease in population, Emerging and re-emerging infectious disease and pathogens.	6	1
	1.3	Control of epidemics - Outbreak management including quarantine, isolation, contact tracing. Vaccines (Whole cell, Acellular, Recombinant vaccines, DNA vaccines and mRNA Vaccines).  The Epidemic Diseases Act, 1897, 1977 and amendment in 2020.  The Disaster Management Act, 2005 Act No. 53 of 2005	6	2
2		Bacterial, Viral and fungal diseases	17	
	2.1	Bacterial diseases: Diphtheria, Tuberculosis, Leprosy, Plague, Gastritis, Leptospirosis, Cholera, Botulism STDs Gonorrhea and Syphilis.(causative agent, mode of transmission, prophylaxis)	4	3
	2.2	Viral diseases: Covid 19, Influenza, Chicken Pox, Measles, SARS, Small pox, H1N1 Flu., Bubonic Plague, Poliomyelitis, West Nile fever, Dengue fever, Ebola (Viral Haemorrhagic fever), Nipah Virus, Chikun gunya, Rabies, AIDS, Common Cold, Genital Herpes, Hepatitis B.  Prion Disease –CJD (causative agent, mode of transmission, prophylaxis)	10	3
	2.3	Fungal diseases: Mucormycosis (Black fungus), Cryptococcosis. (causative agent, mode of transmission, prophylaxis)	3	3
3		Parasitism and Parasitic diseases	13	
	3.1	Host- parasitic relationship, Ecological importance of parasitism, Pathogenicity, Stages of disease progression, Direct & Indirect means of disease transmission.	4	3
	3.2	Establishment of disease- Portal of entry & exit. Invasiveness & Virulence.	4	3
	3.3	Protistan diseases -Malaria, Trypanosomiasis. (causative agent, mode of transmission, prophylaxis)	3	3

		Principle and procedure of Serological tests used to detect viral & bacterial antigens		
		Principle and procedure of the Test for Virulence factors of bacteria- capsule staining		
		Principle and procedure for Isolation and identification tests of pathogenic bacteria-like <i>Vibrio cholerae</i>		
		Principle and procedure for Screening for pulmonary tuberculosis sputum ZN staining- procedure		3
		Insect Vector Studies- Xenopsylla cheopis, Aedes aegypti, Anopheles mosquito, Culex, Phlebotomus (specimen/photographs)		3
		bancrofti, Trypanosoma, Schistosoma (specimen/photographs)		
		Mycobacterium tuberculi, Leptospira, Wucheraria		
		account.  Pathogenic Bacterial and Parasite Identification-		
		Marking pandemic outbreaks on world map with year (Bubonic Plague/ Spanish flu/ Kuru /Nipah) and add an		
4		Practicals	30	
	3.4	Multicellular Parasitic diseases- Taeniasis, Filariasis. Schistosomiasis (causative agent, mode of transmission, prophylaxis)	2	3

Teaching and	Classroom Procedure (Mode of transaction)
Learning	Tutorial, Videos on Biology, Visit to any relevant research institution.
Assessment Types	MODE OF ASSESSMENT  A. Continuous Comprehensive Assessment (CCA)  Theory Total = 25 marks - Quiz, Test Papers, Seminar  Practical Total = 15 marks: Lab performance, record, Lab Test  B. End Semester Examination  Theory Total = 50 marks, Duration 1.5 hrs  Short Essays 5 out of 5 x4 = 20 marks;  Short questions 10 out of 12 x2 = 20 marks  Fill in the blanks 10x1 = 10 marks  Practical Total = 35 marks Duration 2 hrs  Record 10 marks, Examination 25 marks:  Parasitic identification, disease caused, mode of transmission & prophylaxis of any 2 - 12 marks, Marking of 2 pandemic outbreak on world map - 4 marks, Principle and procedure of disease diagnosis - 4 marks, spotter identification any 2 - 5 marks

#### REFERENCES

- 1. Ananthanarayan, R., & Jayaram Paniker, C. K. (2020). Textbook of Microbiology. Orient Longman Private Ltd.
- 2. Dasgupta, S., & Crunkhorn, R. (2020). A History of pandemics over the ages and the human cost. The Physician, 6(2). https://doi.org/10.38192/1.6.2.1.
- 3. Dangore-Khasbage, S., Meshram, M., & Juneja, S. (2021). Epidemics and Pandemics in India Since 20th Century--A Brief Review. Journal of Evolution of Medical and Dental Sciences, 10(33), 2830-2835.
- 4. Delves, P. J., et al. (2017). Roitt's Essential Immunology. John Wiley & Sons.
- 5. Hughes JM, Wilson ME, Pike BL, Saylors KE, Fair JN, Le Breton M, Tamoufe U, Djoko CF, Rimoin AW, Wolfe ND. (2010, June 15). The origin and prevention of pandemics. Clinical Infectious Diseases, 50(12), 1636-1640.
- 6. Park's Textbook of Preventive and Social Medicine 25th edition-published by Banarasidas Bhanot-2019.
- 7. Swetha G, Eashwar VM, Gopalakrishnan S. (2019). Epidemics and Pandemics in India throughout History: A Review Article. Indian Journal of Public Health Research & Development, 10(8), 1570-1576.
- 8. Zumla A, Hui DS (Eds.). (2019, November 2). Emerging and Re-Emerging Infectious Diseases, An Issue of Infectious Disease Clinics of North America E-Book. Elsevier Health Sciences

*विद्या अ*मृतम्हः

MGU - UGP Syllabus Index



## MAHATMA GANDHI UNIVERSITY KOTTAYAM

Programme	BSc (Hono	urs) ZOO	LOGY				
Course Name	DEVELO	PMENTAI	BIOLOG	Y			
Type of Course	DCE						
Course Code	MG8DCE2	ZGY401	DHI				
Course Level	400						
Course Summary	animal deve	Explore the fundamental concepts and mechanisms that regulate animal development from fertilization of the egg to formation of the adult organism. Encompasses the biology of regeneration, metamorphosis and growth and differentiation of stem cells.					
Semester	VIII		Credits	151	4	Total	
Causa Dataila	Learning	Lecture	Tutorial	Practical	Others	Hours	
Course Details	Approach	3		1		75	
Pre-requisites, if any		PITI	YAN				

## COURSE OUTCOMES (CO)

CO No.	Expected Course Outcome	Learning Domains*	PO No		
1	Discuss the genetic, cellular, and tissue control of development	U	1,6		
2	Explain the sequence of events and the mechanism of fertilization in invertebrates and vertebrates.	U, An	2		
3	Compare and contrast early developmental strategies of model organisms.	An, E	4		
4	Understand integrated processes that transforms an amorphous mass of cells into a complete organ in the developing embryo	U, An	6		
5	Analyse the different developmental stages of organisms like drosophila chick embryo and frog through the techniques like sectioning staining etc.	U, An	8		
*Re	*Remember (K), Understand (U), Apply (A), Analyse (An), Evaluate (E), Create (C), Skill (S), Interest (I) and Appreciation (Ap)				

### **COURSE CONTENT**

## **Content for Classroom transaction (Units)**

Module	Units	Course description	Hrs	CO No.
1		PATTERNS AND PROCESSES OF ANIMAL DEVELOPMENT	10	
	1.1	Levels of commitment Specification-mechanism of developmental patterning Autonomous, Conditional and Syncytial specification Determination-mechanism of cell differentiation Differential gene expression and gene transcription Selective nuclear RNA processing Selective messenger RNA translation Differential protein modification	4	1
	1.2	Cell-to-cell communication-mechanism of morphogenesis  Induction and competence  Paracrine signaling: Morphogen gradients, Fibroblast growth factors, RTK pathway and JAK- STAT pathway, Hedgehog pathway, Wnt pathway, TGF-β superfamily and Smad pathway  Juxtacrine Signaling: The Notch pathway: Juxtaposed ligands and receptors for pattern formation Brief account only	4	1
	1.3	<b>Stem cells:</b> Embryonic stem cells; adult stem cells; medical applications and ethical issues.	2	1
2		FERTILIZATION & EARLY DEVELOPMENT	18	
	2.1	External Fertilization in Sea Urchins Biochemical and molecular aspects of fertilization Species-specific sperm-egg recognition. Polyspermy: fast block and slow block	4	2
	2.2	Internal Fertilization in Mammals Translocation and capacitation Hyperactivation, thermotaxis, and chemotaxis The acrosome reaction and recognition at the zona pellucida Gamete fusion and the prevention of polyspermy Activation of the mammalian egg	4	2
	2.3	Early development of Drosophila  Egg, cleavage, mid-blastula transition, gastrulation.  Gene action in development of drosophila:- Maternal effect genes, zygotic genes, gap genes, pair rule genes, segment polarity genes; homeotic genes  Anterior- posterior patterning in Drosophila; Dorsal-Ventral patterning; Left-right patterning.	5	3

		Dorgal protain gradient		
		Dorsal protein gradient.		
	2.4	Early development of Amphibia Fertilization, Cortical Rotation, and Cleavage The mid-blastula transition: Preparing for gastrulation; Amphibian Gastrulation The dorsal-ventral and anterior-posterior axes formation Primary embryonic induction; Molecular Mechanisms of Amphibian Axis Formation Organizer and its functions; Nieuwkoop centre Molecular basis of mesoderm induction Neural induction and its regional specificity. Left-Right Axis formation	5	3
3		ORGANOGENESIS & POST EMBRYONIC DEVELOPMENT	17	
	3.1	Vulva formation in <i>Caenorhabditis elegans</i> Generation of vulval precursor cell Vulval cell induction and differentiation RTK pathway, Notch-delta and lateral induction Anchor Cell invasion Vulval morphogenesis	4	4
	3.2	Tetrapod limb development Limb Anatomy and Limb Bud formation Hox Gene Specification of Limb Outgrowth: Generating the Proximal-Distal Axis of the Limb The apical ectodermal ridge Specifying the Anterior-Posterior Axis Generating the Dorsal-Ventral Axis Cell Death and the Formation of Digits and Joints	4	4
	3.3	Metamorphosis in Insects Types, Hormonal control and molecular mechanism of insect metamorphosis	3	5
	3.4	Amphibian Metamorphosis Changes associated with amphibian metamorphosis Hormonal control of amphibian metamorphosis Regionally specific developmental programs	3	5
	3.3	Regeneration Types and histological processes Polarity and metaplasia in regeneration Lens regeneration in amphibians	3	5
4		Practicals	30	
	1	Developmental stages of Drosophila – Culturing method and larval instar identification		
	2	Developmental stages of frog (egg, blastula, gastrula, neurula, tadpole, with external gill and internal gill) using permanent slides/Diagrams		5
	3	Serial sections of embryo (tadpole/chick).		

5	6	Preparation of permanent slides of blastoderm of chick embryo- at least one (18hr, 24hr, 33 hr, 48 hr or 72 hr)  Teacher Specific Module	
	5	Blastoderm mounting and age determination of chick embryo (18hr/ 24hr/ 33 hr/ 48 hr/ 72 hr) using vital stains.	
	4	Vital staining of early gastrula of chick and tracing the development of stained parts - Window method.	

Teaching and	Classroom Procedure (Mode of transaction)			
Learning	Lecturing, videos, practical			
approach				
	MODE OF ASSESSMENT			
	A. Continuous Comprehensive Assessment (CCA)			
	<b>Theory Total = 25 marks -</b> Quiz, Test Papers, Seminar			
	Practical Total = 15 marks:			
	Lab performance-, record, Lab Test			
	B. End Semester Examination			
Assessment	Theory Total = 50 marks, Duration 1.5 hrs			
Types	Short Essays 5 out of 5 $x4 = 20$ marks;			
Types	Short questions 10 out of $12 \times 2 = 20$ marks			
	Fill in the blanks $10x1 = 10$ marks			
	Practical Total = 35 marks Duration 2 hrs			
	Record 10 marks, Examination 25 marks:			
	Blastoderm mounting and age determination/ Larval instar			
	identification – 15 marks, Vital staining – 4 marks,			
	spotter identification – 6 marks			

### **REFERENCES**

- 1. Balinsky, B.I. (2004). An Introduction to Embryology.W.B. Saunders Co., Philadelphia.
- 2. Balinsky, B.I. (2004). An Introduction to Embryology.W.B. Saunders Co., Philadelphia
- 3. Davidson, H. (1986). Gene Activity in Early Development, 3rd edition, Academic Press, NewYork
- 4. Davidson, H. (1986). Gene Activity in Early Development, 3rd edition, Academic Press, NewYork
- 5. Gilbert, S.F. (2016). Developmental Biology (11thedn). Sinauer Associates Inc., Publishers Masachusettes, USA
- 6. Gilbert, S.F. (2016). Developmental Biology (11thedn). Sinauer Associates Inc., Publishers Masachusettes, USA
- 7. Hopper, A.F. and Hart N.H. (1985). Foundations of Animal

- Development.Oxford University Press, Oxford
- 8. Hopper, A.F. and Hart ,N.H. (1985). Foundations of Animal Development. Oxford University Press, Oxford.
- 9. Lewis Wolpert. (2007). Principles of Development (5thEdn). Oxford University Press.Oxford
- 10. Lewis Wolpert. (2007). Principles of Development (5thEdn). Oxford University Press.Oxford
- 11. Patten, B.M. (1951). Early Embryology of the Chick, McGraw-Hill Book Company, 4th Edition, New York
- 12. Patten, B.M. (1951). Early Embryology of the Chick, McGraw-Hill Book Company, 4th Edition, New York.
- 13. Pattern, B. M. (1964). Foundations of Embryology, McGraw-Hill Book Company, 2nd Edition, New York
- 14. Pattern, B. M. (1964). Foundations of Embryology, McGraw-Hill Book Company, 2nd Edition, New York.
- 15. Richard J. Goss. (1969). Principles of Regeneration (1st Edn). Academic Press
- 16. Richard J. Goss. (1969). Principles of Regeneration (1st Edn). Academic Press.
- 17. Sarah Hake and Fred Wilt (2003). Principles of Developmental Biology. W. W. Norton & Company
- 18. Sarah Hake and Fred Wilt (2003). Principles of Developmental Biology. W. W. Norton & Company
- 19. Saunders, J.W. (1982). Developmental Biology-Patterns, Principles and Problems. Macmillan Publishing Co., New York.
- 20. Saunders, J.W. (1982). Developmental Biology-Patterns, Principles and Problems. Macmillan Publishing Co., New York
- 21. Subramanian, T. (2002). Developmental Biology. Alpha Science International Ltd.
- 22. Subramanian, T. (2002). Developmental Biology. Alpha Science International Ltd
- 23. Tomar B.S., 1988. Practical Chordate Zoology, Emkay Publications, Delhi.
- 24. Tomar B.S., 1988. Practical Chordate Zoology, Emkay Publications, Delhi.
- 25. Verma P.S. and Agarwal V.K., 2000. Chordate Embryology, S. Chand and Company, New Delhi. First Edition.
- 26. Verma P.S. and Agarwal V.K., 2000. Chordate Embryology, S. Chand and Company, New Delhi. First Edition

### SUGGESTED READING

https://web.as.uky.edu/Biology/faculty/cooper/Population%20dynamics%20ex amples%20with%20fruit%20flies/08Drosophila.pdf



## MAHATMA GANDHI UNIVERSITY KOTTAYAM

Programme	BSc (Honours) ZOOLOGY					
Course Name	AQUATIO	C BIOLO	GY			
Type of Course	DCE					
Course Code	MG8DCE	ZGY402	Di			
Course Level	400	GHIL	50/			
Course Summary	Explores the biological principles governing life in freshwater and marine environments. Students delve into the diversity of aquatic organisms, their interactions with each other and their environment, and the ecological processes that shape aquatic ecosystems.					
Semester	VIII	Credits			4	Total Hours
Course Details	Learning	Lecture	Tutorial	Practical	Others	nours
Course Details	Approach	3		1		75
Pre requisites, if any						

## COURSE OUTCOMES (CO)

CO No	Expected Course Outcome	Learning Domains	PO No
1	Explain of Aquatic Ecosystems, knowledge of the diverse range of aquatic habitats, their interconnectedness, and the processes that sustain life within them.	U	1,3
2	Infer the importance of preserving aquatic biodiversity by monitoring the basic standards of water.	U	1, 2,
3	Evaluate the anthropogenic interventions affecting the aquatic ecosystems .	E	2,3
4	Apply ecological principles to conserve aquatic environments, including nutrient cycling, energy flow, and trophic interactions.	A	2,3, 4,6
5	Understanding of the physical and chemical characteristics of aquatic environments, such as water chemistry, hydrodynamics, and the effects of physical processes on aquatic organisms	A	6, 7, 11
	member (K), Understand (U), Apply (A), Analyse (An), Eva Skill (S), Interest (I) and Appreciation (Ap)	aluate (E),	Create

### **COURSE CONTENT**

## **Content for Classroom transaction (Units)**

Module	Units	Course description	Hrs	CO No.
1		Aquatic Biomes	15	
	1.1	Brief introduction of the aquatic biomes: Freshwater ecosystem (lakes, wetlands, streams and rivers), estuaries, intertidal zones, oceanic pelagic zone, marine benthic zone and coral reefs		1
2		Freshwater and Marine Biology	15	
	2.1	Freshwater Biology Lakes: Origin and classification, Lake as an Ecosystem, Lake morphometry, Physico-chemical Characteristics: Light, Temperature, Thermal stratification, Dissolved Solids, Carbonate, Bicarbonates, Phosphates and Nitrates, Turbidity; dissolved gases (Oxygen, Carbon dioxide). Nutrient Cycles in Lakes-Nitrogen, Sulphur and Phosphorous.  Streams: Different stages of stream development, Physico-chemical environment, Adaptation of hill-stream fishes.  Ponds	8	1,2
	2.2	Marine Biology Major divisions of marine environment; Physical properties of seawater - Thermal properties of seawater1 Chemical properties of seawater: Concept of chlorinity, salinity and density of seawater; Primary and Secondary Productivity of the coastal environment; Phytoplankton and Zooplankton - Classification, distribution, their role in coastal ecosystems and adaptations. Primary production and factors affecting primary production. Continental shelf, Adaptations of deep sea organisms, Coral reefs, Sea weeds.	7	1,2
3		Management of Aquatic Resources	15	

	3.1	Causes of pollution: Agricultural, Industrial, Sewage, Thermal and Oil spills, Eutrophication, Management and conservation (legislations), Water pollution acts of India, Sewage treatment Water quality assessment BOD & COD		1,4
4		Practicals	30	
	1	Determine the area of a water body using graphimetric method.		
	2	Identify the important macrophytes, phytoplanktons and zooplanktons present in a lake ecosystem.		
	3	Determine the amount of Turbidity/transparency, Dissolved Oxygen, Free Carbon dioxide, Alkalinity (carbonates & bicarbonates) in water collected from a nearby lake/ water body		5
	4	Instruments used in limnology (Secchi disc, Van Dorn Bottle, Conductivity meter, Turbidity meter, PONAR grab sampler) and their significance.		
	5	Field study: Visit to a Sewage treatment plant/Marine bioreserve/Fisheries Institutes and submission of report		
5		Teacher Specific Module		

	. 100		
Teaching and	Classroom Procedure (Mode of transaction)		
Learning	Lecturing, Tutorial, ICT Enabled Learning. Experiential learning		
approach			
	MODE OF ASSESSMENT		
	A. Continuous Comprehensive Assessment (CCA)		
	Theory Total = 25 marks - Quiz, Test Papers, Seminar		
	Practical Total = 15 marks: Lab performance-, record, Lab Test		
	B. End Semester Examination		
	Theory Total = 50 marks, Duration 1.5 hrs		
	Short Essays 5 out of 5 x4 =20 marks;		
<b>Assessment</b> Short questions 10 out of 12 x2 =20 marks			
Types	Fill in the blanks $10x1 = 10$ marks		
	Practical Total = 35 marks Duration 2 hrs		
	Record 10 marks, Examination 25 marks:		
	Zooplankton identification, counting and graphical representation		
	of abundance/ Oxygen estimation/ Carbon dioxide estimation – 12		
	marks		
	Determination of area of a water body from the scaled map		
	provided /Calculation of turbidity (providing values) – 8 marks		
	Field study report – 5 marks		

### **REFERENCES**

- 1. Ananthakrishnan, T.N. (1990): Bioresources Ecology 3rd Edition
- 2. Goldman, Charles R., Horne, Alexander J. (1994) Limnology 2nd (second) Revised Edition published by McGraw Hill Higher Education
- 3. Odum and Gary W. Barrett. (2006) Fundamentals of Ecology, Edition. 5th; Publisher. Cengage India Private Limited
- 4. Lucjan Pawlowski (1980)Physicochemical Methods for Water and Wastewater Treatment, Proceedings of the Second International Conference, Lublin, June 1979
- 5. Trivedi. R.K and Goel. P.K (1984) Chemical and biological methods for water pollution studies, Environmental Publications
- 6. Robert G. Wetzel (2001): Limnology Lake and River Ecosystems, 3rd edition.
- 7. Welch, P.S. (1952) Limnology. 2nd Edition, McGraw-Hill Book Co., New York.

mgu - ugp Syllabus Index



## MAHATMA GANDHI UNIVERSITY KOTTAYAM

Programme	BSc (Honours) ZOOLOGY				
Course Name	FISHING AND FISH PROCESSING TECHNOLOGIES				
Type of Course	DCE				
Course Code	MG8DCEZGY403				
Course Level	400				
Course Summary	Describes traditional and modern fishing techniques, ecological impacts, & sustainable management. Explores fish handling, preservation, & transformation into marketable products, emphasizing quality control, food safety & technological advancements. Through lectures, demonstrations, & field trips, students gain practical insights into industry challenges & opportunities, preparing them for informed decision-making in the seafood sector.				
Semester	VIII Credits 4 Total				
Course Details	Learning ApproachLectureTutorialPracticalOthersHours3175				
Pre requisites, if any					

## COURSE OUTCOMES (CO)

CO No.	Expected Course Outcome	Learning Domains*	PO No	
1	Describe various fishing methods, including traditional practices and modern technologies and their ecological impact and sustainability in the seafood industry.	U	2,3	
2	Explain fish handling, preservation, and processing techniques, such as chilling, freezing, and canning, and the quality control standards and food safety regulations.	U	2,6,7	
3	Apply the sustainable management strategies for fisheries, resource conservation, ecosystem health.	A	1,6,7	
4	Evaluate the technological advancements of fish processing equipments packaging materials for improving efficiency, product quality, and market competitiveness.	Е	1,2,3	
5	Compare different fishing methods, fish processing technologies, fishery by products and sustainability practices in the fisheries sector	A,E	1,6,7	
*Remember (K), Understand (U), Apply (A), Analyse (An), Evaluate (E), Create (C), Skill (S), Interest (I) and Appreciation (Ap)				

### **COURSE CONTENT**

## **Content for Classroom transaction (Units)**

Module	Units	Course description	Hrs	CO No.
1		Fishing Technologies	15	
	1.1	Fishing Crafts: Classification of fishing crafts: Types of fishing crafts: traditional, motorized; different traditional fishing crafts of India. Outline of the method of construction of fishing boats in wood, fibre glass and Ferro cement and steel. Recent advances in fishing craft technology	5	
	1.2	Fishing Gears: Basic principles of gear design and capture mechanism. Fishing gear for closed water systems. Classification of gears: Active Gears - Design and operation of – trawls, purse seines, ring seines, beach / shore seine, boat seine, pole and line, squid jigs, trolling. Passive (low energy fishing) Gears - Design and operation of – gill nets, long lines, hooks, traps, stake net, dol net, Chinese dip nets, cast nets. Destructive fishing methods like electrical fishing, poisoning and use of dynamites. Prohibited fishing practices.  Preservation of fishing gears. Fishing gear materials and their properties. Recent advance in fishing gear technology. Estimation of weight of netting.	5	1
	1.3	Advancements in fishing technology and responsible fishing technology and fishing  Fish aggregating devices and artificial reefs. Light fishing and Lantern fishing. Impact of artificial reefs on fish stock.  Fish Finding Devices: Introductory information on echo-sounder, sonar, netsonde, global position systems, remote sensing, and potential fishing zones.  Code of conduct of responsible fishing – Illegal, Unreported and Unregulated (IUU) fishing, Turtle Exclusion Devices (TED), By-catch Reduction Devices (BRD).	5	
2		Fish Processing technology	20	
	2.1	Principles of fish preservation. Precautions taken in handling fish in the fishing vessel, landing center and processing plant. Importance of hygiene and	3	

	sanitation in fish handling. Quality of water and ice in fish handling and processing. Common equipment and utensils used in the processing plant. Preparation of ice. Different types of ice used in the seafood industry and their merits. Preservation by refrigerated seawater and chilled sea water		2,4
2.2	Freezing:  Refrigeration, refrigeration load, refrigerants, cold storage of fish. Crystallization, freezing curves for purewater and water in fish, physical and chemical changes on freezing, effect of freezing on location and size of ice crystals  Technological aspects of freezing: Slow freezing and quick freezing, Air blast freezing, tunnel freezing, fluidized bed freezing, spiral freezing, immersion freezing, contact plate freezing, cryogenic freezing and high pressure freezing.	4	2,4
	Freezing on board fishing vessels, IQF freezers, selection of a freezing method, cold store and cold storage, and chemical, physical and sensory changes during freezing and cold storage. Chemical treatment of fish prior to freezing, TTT and PPP factors, packing of frozen products, processing and freezing of frozen sea food products for export from India.		
2.3	Canning: Principles of canning: Heat transfer in canned fish, thermal destruction of bacteria, D and D <sub>0</sub> value, F <sub>0</sub> value, Z value, determination of process time, cook value, Aseptic packing, containers for canning, unit operations, equipment used for canning, canning of sardine, tuna, and prawns. Retort pouch packaging. Waste management in canning industry, defects of canned product	5	
2.4	Curing and drying:  Water content and water activity, water activity and microbial spoilage, drying of fish, constant rate and falling rate drying period, salting and salting methods, drying methods for fish, packaging and storage. Quality problems and solutions. Maillard reaction, lipid oxidation, microbial, fungal and insect's infestation. Packaging of dried products.  Smoking: objectives, smoke production, smoke	5	4
	components, quality, safety and nutritive value, processing and equipment, Freeze drying of fish. Accelerated freeze drying. Packaging of freeze dried products.  Hurdle technology.		

	ı			
	2.5	Radiation: Radiation preservation, principles of radiation, ionizing radiations and their sources, units, applications of radiation, Shelf life extension, radappertization, radurisation, radicidation and radiation doses for irradiation of different fish products. Safety of irradiated fish.	3	
3		Other methods of processing	10	
	3.1	By-products: Mince and surimi — Processing, packaging, freezing and storage. Fish protein concentrate, fish meal and oil, fish liver oil, fish hydrolysate, fish silage, Caviar, gelatin, glue, pearl essence, dehydrated jelly fish, squalene, fish maws and isinglass, Ambergris, Beche de mer. Chitin, chitosan, and glucosamine hydrochloride, Utilization of prawn waste and fish processing waste. Processing and extraction of algin, alginic acid, alginates, agar, manitol, and carragernan.		5
		Value added products: Coated fish products, batter, bread crumbs, and general procedure for preparation of battered and breaded products, objectives, packaging and storage, equipment for making coated products, quality of coated products.  Types of coated products: coated fish fillets, fish fingers, coated shrimp products, moulded products, fish cutlets, fish balls, fish burger (patties). Seafood analogues and imitation products.		
4		Practicals	30	
	1	Study of various fishing gears (10)		
	2	Visit to net making factory, identify different types of nets and their operating mechanism and report submission.  Netting twines, rope, netting, cutting, tailoring, mounting, design of nets.		
	3	Visit to boat building yard/institute – submit report: Boat building materials, back bone assembly, planking, and maintenance of fishing boats, traditional and modern fishing vessels.		1,4,5
	4	Conduct a survey on indigenous fishing technologies used in and around and submit an account with geo tagged photos and mode of operation		
	5	Biochemical and microbiological test for assessing the quality of fish.  The record must be a compilation of all the 5		
		above.		
5		Teacher Specific Module		

Teaching and Learning Approach	Classroom Procedure (Mode of transaction) Lecturing, Experiential learning.					
Assessment Types	MODE OF ASSESSMENT  A. Continuous Comprehensive Assessment Theory Total=25 marks - Quiz, Test Papers, seminar Practical Total = 15 marks - Lab performance, record, viva  B. End Semester Examination Theory Total = 50 marks, Duration 1.5 hrs Short Essays 5 out of 7 x4 = 20 marks Short questions 10 out of 12 x2 = 20 marks Fill in the blanks 10x1 = 10 marks  Practical Total = 35 marks Duration 2 hrs Record 10 marks, Examination 25 marks: Tests for assessing quality of fish - 9 marks					
	Spotter identification (8) – 16 marks					

#### REFERENCES

- 1. Advances in Harvest Technology. (2003). ICAR winter school Manual Fishing Technology Division, CIFT, Cochin.
- 2. Balachandran K.K. (2001) Fish Canning Principles & Practices.
- 3. Balachandran K.K., (2016) Post harvest Technology of Fish and Fishery Products.
- 4. Balachandran, K.K. (2001). Post-harvest technology of fish and fish products, Daya Publishing house, Delhi
- 5. Bensam K., (2020) Development of marine Fisheries Science in India.
- 6. Biswas. K.P (1990). A text book of fish, fisheries and technology. Narendra Publishing house, Delhi.
- 7. Borgastrom G.(1962), Fish as a food, vol. I -4, Academic press. New York
- 8. Borgstrom, (1965) G. Fish as Food.
- 9. Brandt. A. V. (1984). Fishing Catching Methods of the World. Fishing news books printed, London 418pages.
- 10. ClucasI.J. and Ward, A. R. (1996). Post-harvest fisheries development guide to handling preservation, processing and quality NRI, Chatham, Kent, U.K.
- 11. Connell, J.J. (1989) Advances in Fish science and Technology.
- 12. David, Jaireus, R. D. Grabes, Ralph-H and Carison. V.R., (1985). Aseptic packaging of food Boca Varatom, CRC press.
- 13. F.A.O. (1947). Otter board design and performance. FAO. Fishing manuals.

- 14. Farder Jetty .M. and Todd Ewen. C.D. (2000). Safe handling of foods, New York, Marcel dekker.
- 15. Fridman, A.L.(1973). Theory and design of commercial fishing gear. Israel Programmed for scientific translation. Jerusalem.
- 16. Gopakumar K., (2006) Text Book of Fish Processing Technology, ICAR, New Delhi
- 17. Gopakumar, K. (1995). Fish packaging technology. Concept publication co., New Delhi. Connell.J.J. (Ed). 1980. Advances in fishery Science and Technology, fishing news books printed. England.
- 18. Gopakumar, K. (1997). Tropical fishery products, Oxford and HBH publishing co. New Delhi.
- 19. Govindan, T.K. (1987) Fish Processing Technology Oxford I B H, ; ISBN, 0836421116, 9780836421118
- 20. Hall G.M. Ed. (2008) Fish Processing Technology Chopra & Hall. Madras.
- 21. Hard.Norman.F.And Simpson, Benjamine .K. (2000). Sea food enzymes, New York. Marcel dekker.
- 22. Jermiah Lester, E. Freezing. (1996). Effect on sea food quality. New York. Marcel dekker.
- 23. John C. Sainsbury. (1971). Commercial fishing methods. An introduction to Vessels and Gears.
- 24. John Garner (1957. How to make and set nets. Fishing news books Ltd. England.
- 25. Khan, (1999). Marine Fishery Resources. Rajpat Publications, New Delhi.
- 26. Krista K. Johnson. (1971). Modern Fishing Gear of the world. PART I, II, III.
- 27. Lammer Tyre C and Lee Chong M. (1992). Surimi Technology, New York. Marcel dekker.
- 28. Larousseg and Brown Bruce E. (1997). Food canning Technology, Wiley, BCH, New York
- 29. Gopakumar, K. (2000). Text book of Fish Processing Technology, New York, ICAR.
- 30. Shahul Hameed M.and Boopendranath. M. R. (2000). Modern fishing gear technology. Daya Publishing, New Delhi.
- 31. Martin A.M., ed. (1999) Fisheries Processing: Biotechnological applications, Chapman & Hall, Madras
- 32. Moorjani, M.V. (1984) Fish Processing in India.
- 33. P.E.Bensam (1991) Development of Marine fisheries Science in India. Daya Publishing House, New Delhi.
- 34. Robertson, G.L. (1993). Food packaging, New York. Marcel dekker.
- 35. Roy e. Martin. (1982). Chemistry and biochemistry marine food products, AVI publication. Co. west fort. Ruiter. A. 1995. Fish and Fishery Products Composition, nutritive properties and stability, CAV international, Walling Ford.

- 36. Sacharow, S. and Griffin R.C. (1998). Principles of food package- second edition AVI publication, co. Connecticut.
- 37. Santhanam S.(1990), Fisheries Science. Daya Books.
- 38. Sen D.P.(2005) Advances in Fish Processing Technology.
- 39. Shahul Hameed, M, Boopendranath M. R,(2021) Modern fishing gear technology, Daya Publishing House
- 40. Technological change and the development of marine Fishing Industry in India. (1999). Daya Publishing House, New Delhi.
- 41. Wheaton, F.N. and Lawson, T.B. (1985). Processing aquatic food products, Wiley and Intersicence Publishers.
- 42. Wheatson, F.W. and Lawson, T.B. (1985) Processing Aquatic Food Products USA: John Wiley & Sons.



MGU - UGP Syllabus Index



## MAHATMA GANDHI UNIVERSITY KOTTAYAM

Programme	BSc (Hono	BSc (Honours) ZOOLOGY				
Course Name		BIOLOGICAL SPECIMEN PREPARATION TECHNIQUES				
Type of Course	DCE	AN	DV			
Course Code	MG8DCE	ZGY404	24/			
Course Level	400	400				
Course Summary	Helps to acquire knowledge on preparation of laboratory specimens for display in Biology museums for study purpose and also as an entrepreneurship. Develops research aptitude by introducing frontier areas of biological science such as historic genetic analysis- a valuable tool for study and application of Conservation Genetics- of endangered species.			urpose itude by historic		
Semester	VIII	OTT	Credits		4	Total
Course Details	Learning	Lecture	Tutorial	Practical	Others	Hours
Course Details	Approach	3	य गाउँ -	5-7 T		75
Pre-requisites, if any						

## COURSE OUTCOMES (CO)

CO No.	Expected Course Outcome	Learning Domain*	PO No	
1	Describe different animal collection techniques and their application	U	1,2	
2	Explain the methods of skeleton preservation blood and smear preparation	U	1,2	
3	Apply the knowledge acquired in preserving the specimens	An	9,10	
4	Formulate innovative ideas to taxidermize a dead specimen	C	1,10	
5	Demonstrate skills in Alizarin preparation.	S,C	1,2	
*Remember (K) Understand (U) Apply (A) Analyse (An) Evaluate (E) Create				

## **COURSE CONTENT Content for Classroom transaction (Units)**

Module	Units	Course description	Hrs	CO No.
1		Importance and applications of the specimen preparation techniques		
		Introduction: importance and applications of the specimen preparation techniques – laboratory/study purpose; museum display; entrepreneurial. Probable application in DNA extraction, Conservation Genetics.		1,3,5
2		Collection and Preservation of animals	15	
		Collection techniques for insects, fishes, and birds. Preservation methods for animals belonging to various taxa		1,2
3		Preparation of museum specimens, permanent slides and blood smear	20	
	3.1	Preparation of museum specimens, Display methods: - wet & dry.	4	
	3.2	Skeletal techniques: - Articulated skeleton, general methods- Clearing- fleshing, maceration, boiling, degreasing, mounting. Staining techniques (alizarin preparations). Taxidermy	9	2,4
	3.3	Preparation of permanent slides- whole mounts, various tissues, sections, stages of cell divisions	5	
	3.4	Preparation of thick and thin blood smear, & its significance	2	
4		Practicals	30	
	1	Whole mount preparation of small animals, tissues and sections of animals	10	
	2	Alizarin preparation of small invertebrates and vertebrate skeletal system	5	2
	3	Preparation of articulated skeletons	6	
	4	Demonstration of Taxidermy	9	
5		Teacher Specific Module		

Teaching and Learning Approach	Classroom Procedure (Mode of transaction) Lecture, Hands on training, demonstration
	MODE OF ASSESSMENT
	A. Continuous Comprehensive Assessment
	Theory Total =25 marks - Quiz, Test Papers, seminar
	Practical Total = 15 marks - Lab performance, record,
	Submission of alizarin preparation
Assessment Types	B. End Semester Examination Theory Total = 50 marks, Duration 1.5 hrs Short Essays 5 out of 7 x4 =20 marks Short questions 10 out of 12 x2 =20 marks Fill in the blanks 10x1 =10 marks
	Practical Total = 35 marks Duration 2 hrs  Record 10 marks, Examination 25 marks:  Whole mount preparations - submission of 5 slides. 5 slides-10 marks; Principle and procedure for the preparation - 6 marks, Alizarin preparation submission - 5 marks,  Taxidermy Steps - 4 marks

### **REFERENCES**

- 1. Bhaskaran.K.K., (1986). Microtechnique and Histochemistry, Ever shine Press, Vellangallur
- 2. Christopher J. Raxworthy, Brian Tilston Smith (2021) Mining museums for historical DNA: advances and challenges in museomics, Trends in Ecology and Evolution, Vol.36 (11). Science Direct
- Cooper, A. (1994). DNA from Museum Specimens. In: Herrmann, B., Hummel, S. (eds) Ancient DNA. Springer, New York, NY. https://doi.org/10.1007/978-1-4612-4318-2 10
- 4. Frederick C H, (1975). Techniques for Skeletonizing Vertebrates in American Antiquity, vol 40(2): pages 215-219.
- 5. Jairajpuri MS, (1990). Collection and Preservation of Animals. Zoological Survey of India, Calcutta, Pub.
- 6. Knudsen, J.W (1966) Biological Techniques Harper International Edition by Harper & Row.
- 7. Maynard CJ,(2002). Manual of Taxidermy. Botson SE, Cassino& Co. Pub.
- 8. Mukherjee KL,(1998). Medical Laboratory Techniques -Vol.1,11& III. Tata McGraw Hill Pub.
- 9. Proger, L W, (1951). Preparation of Museum Specimens: in Annals of Royal College of Surgeons of England, vol 8 (5): pages 388-391.
- 10. Vieria K S, Vieria WLS and Alves R, (2015). An introduction to Zoological Taxonomy and the Collection and Preservation of Zoological Specimens.



## MAHATMA GANDHI UNIVERSITY KOTTAYAM

Programme	BSc (Honours) ZOOLOGY						
<b>Course Name</b>	BIOINFO	BIOINFORMATICS & COMPUTATIONAL BIOLOGY					
<b>Type of Course</b>	DCE	DCE					
<b>Course Code</b>	MG8DCEZGY405						
<b>Course Level</b>	400						
Course Summary	Applies computational methods to analyze large collections of biological data, to make new predictions or discover new biology. Familiarize with biological databases & construction of phylogenetic trees using appropriate software. Principles of conventional drug designing & computer aided drug designing introduced. Scope of AI in Biology is discussed.						
Semester	VIII	Credits		: 7//	4	Total	
Course Details	Learning	Lecture	Tutorial	Practical	Others	Hours	
Course Details	approach	3		1		75	
Pre requisites, if any							

### **COURSE OUTCOMES (CO)**

COCK	MCII - HCD		
CO No.	Expected Course Outcome	Learning Domains *	PO No
1	Understand the basics of biological databases & sequence analysis.	U	1,2
2	Discuss genomics and proteomics System Biology & Computational Biology	U, I	3,1
3	Apply bioinformatics tools to analyze molecular sequences	A, An	1,2 ,10
4	Understand different approaches in computational biology and the basic principles of computer aided drug design	U	2,3
5	Appreciate the role of Artificial Intelligence in Biology	Ap	3,6

<sup>\*</sup>Remember (K), Understand (U), Apply (A), Analyse (An), Evaluate (E), Create (C), Skill (S), Interest (I) and Appreciation (Ap)

### **COURSE CONTENT**

Module	Units	Course description	Hr s	CO No.
1		Biological Databases & Sequence Analysis	20	110.
	1.1	Scope of Bioinformatics. Bioinformatics Resources - NCBI, EBI, ExPASy, RCSB, DDBJ.	2	1
		Biological Databases		
	1.2	Classification of biological databases: Primary databases: Nucleotide sequence databases - GenBank, EMBL, DDBJ; Protein sequence databases – PDB, SWISS-PROT, TrEMBL, PIR; Secondary Databases: Pfam, PROSITE, UniProt K, CATH; Composite Databases – NDB, OWL. Sequence file format: FASTA, GenBank format.	5	1
	1.3	Genome Databases: Viral genome database - ICTV; Bacterial Genome database - GOLD; Organism specific database - OMIM/OMIA, FlyBase; Sequence submission tool – BankIt, sequin.	3	1
		Sequence Analysis		
	1.4	Basic concepts of sequence alignment; Pairwise sequence alignment: BLAST, types of BLAST - blastn, blastp, blastx, tblastn, tblastx; Global and local alignment. Multiple sequence alignment: CLUSTAL W and CLUSTAL Omega. Significance of sequence alignment.	4	1
	1.5	Phylogenetics: Distance based methods - UPGMA, NJ and Minimum Evolution methods, Character based methods - Maximum Parsimony (MP), Maximum Likelihood. Construction of phylogenetic tree - PHYLIP, MEGA. Bootstrapping.	6	1
2		Genomics and Proteomics	7	
	2.1	Genomics- Introduction, Structural, functional and comparative genomics.  Proteomics – Introduction.	3	2
	2.2	Protein modelling: - Homology modelling; Threading, <i>ab initio</i> prediction, structure evaluation.	4	2
3		Systems Biology & Computational Biology	18	
	3.1	Fundamentals of Systems Biology, Definition and principles, Historical perspectives.	2	2
	3.2	Metabolomics, Metabolic pathway database - KEGG, Gene network, Synthetic Biology.	4	2
	3.3	Computational Biology - Introduction, Scope and Application.	2	2

	3.4	Artificial Intelligence: Applications and challenges of AI in Biology. Role of AI in Bioinformatics. Algorithms for Bioinformatics prediction: HMM (Hidden Markov Models) and Neural Network.	4	5
	3.5	Drug designing: Principles of Pharmacokinetics and Pharmacodynamics - ADME.	3	4
	3.6	High-throughput screening (HTS), Computer aided drug design (CADD). Molecular docking - Autodock.	3	4
4		Practicals	30	
	1	Data base search and data retrieval-using NCBI, PDB and Expasy		
	2	Pairwise sequence alignment –BLAST		
	3	Multiple sequence alignment - Clustal W		
	4	Construction of phylogenetic tree using MEGA		1,2,
	5	Protein structure visualization using RASMOL		4
	6	Secondary structure prediction of protein - Chou- Fasman method		
		Protein motif & domain analysis: eMOTIF& Pfam		
		Homology modeling - SWISS-MODE		
5		Teacher Specific Module		

Teaching and	Classroom Procedure (Mode of transaction)
Learning	Lecturing, virtual classes, You -tube videos
Approach	
	MODE OF ASSESSMENT
	A. Continuous Comprehensive Assessment
	Theory Total=25 marks - Quiz, Test Papers, seminar
	Practical Total = 15 marks - Lab performance, record, viva
	B. End Semester Examination
	Theory Total = 50 marks, Duration 1.5 hrs
Assessment	Short Essays 5 out of 7 x4 = 20 marks
Types	Short questions 10 out of 12 x2 =20 marks
	Fill in the blanks $10x1 = 10$ marks
	Practical Total = 35 marks Duration 2 hrs
	Record 10 marks, Examination 25 marks:
	Experiment for Pairwise/ multiple sequence alignment – 12 marks
	Construction of phylogenetic tree – 8 marks
	Visualization of molecular model – 5 marks

### REFERENCES

1. Ann Gibbons, (1998) Comparative Genomics, Science. Analysis of Genes and Proteins, Wiley India Pvt Ltd. Education. Laboratory Press, New York.

- 2. Baxevanis, A.D. and Francis Ouellellette, B.F., (2009) Bioinformatics A Practical Guide to the analysis of genes.
- 3. Brown, T.A (2001) Genomes, Taylor and Francis Group.
- 4. Jeremy O. Baum, Marketa J. Zvelebil. (2007) Understanding Bioinformatics,, Garland Science, USA.
- 5. Mount D , (2004) Bioinformatics: Sequence and Genome Analysis ., Cold Spring Harbor
- 6. Teresa K. Attwood, David J. Parry-Smith (1999) Introduction to Bioinformatics. Addison Wesley Longman Limited.



MGU-UGP Syllabus Index

#### SCHEME OF EVALUATION FOR INTERNSHIP

### A. INTERNAL EVALUATION - 15 MARKS

Sl.No	Head	Marks
1	Content & relevance of Dissertation as evidenced from work diary	8
2	Presentation	4
3	Viva	3

### **B.** END SEMESTER EXAMINATION - 35 MARKS

Sl No	Head	Marks
1	Content & relevance of Dissertation as evidenced from work diary	20
2	Presentation	10
3	Viva	5

## EVALUATION OF PROJECT IN THE EIGHTH SEMESTER OF FOUR YEAR UNDER-GRADUATEPROGRAM

### **Evaluation of Project**

### The project should contain:

- 1. Title page/Front page (Certified by the HOD)
- 2. Declaration by the candidate
- 3. Certificate attested by the Supervising teacher
- 4. Acknowledgement, if any
- 5. Table of contents
- 6. Abbreviation, if any
- 7. Abstract
- 8. Introduction & Review of Literature
- 9. Methodology
- 10. Results and Discussion
- 11. Summary and Conclusion
- 12. References

The project report submitted must be duly attested by the Supervising Teacher and certified by the Head of the Department. There shall be a pre submission presentation and evaluation of the project in the middle of the eighth semester. **Mark for internal** 

## evaluation is 60.

### **Scheme for internal evaluation**

Sl No	Component	Marks
1	Topic/Area selected (relevance)	5
2	Experimentation/Data collection	15
3	Punctuality	5
4	Compilation	10
5	Content	10
6	Presentation	15
	TOTAL	60

## The end semester evaluation of the Project shall be according to the Scheme given below.

Sl No	Component	Marks
1	Originality of approach, Introduction & aim of the project/objectives, Organization and Precision of Printed work	10
2	Relevance of the Topic	10
3	Review of Literature	10
4	Methodology	20
5	Involvement	10
6	Result and discussion: tabulation of data, presentation of figure/graphs, clarity of explanations etc.	20
7	Bibliography in correct format	10
8	Conclusions/ Applications to the society	10
9	Presentation of Report and Viva voce	30
10	Exceptional quality of the project	10
	TOTAL	140

## PARTICIPANTS OF THE FIVE DAY FYUGP CURRICULUM DESIGNING WORKSHOP CONDUCTED AT UC COLLEGE FROM 13/11/2023 TO 17/11/2023

- 1. Dr. Revathy V S, Assistant Professor in Zoology, Union Christian College Aluva.
- 2. Dr. Revathy S, Assistant Professor in Zoology, St. Xavier's College for Women, Aluva:683101
- 3. Reemy Sara Mathai, Assistant Professor & Head, Dept of Zoology, MarThoma College, Perumbayoor
- 4. Leena Joseph, K Assistant Professor in Zoology, M S H S College, Angamaly
- 5. Mr. Varghese Thomas K, Assistant Professor, Department of Biosciences, U.C.College, Aluva.
- 6. Dr Simi Joseph P., Assistant Professor in Zoology, Bharata Mata College Thrikkakara, Kochi
- 7. Sany Mary Benjamin, Assistant Professor, Department of Zoology, Baselius College, Kottayam
- 8. Raagam P M, Assistant Professor in Zoology, S. H. College (Autonomous), Thevara, Kochi.
- 9. Jobin C Tharian, Assistant Professor in Zoology, S. H. College (Autonomous), Thevara, Kochi.
- 10. Dr. R.Aruna Devy, Associate Professor, Department of Zoology, St.Thomas College, Ranni
- 11. Dr. Sareen Sarah John, Assistant Professor, Department of Biosciences, Union Christian College, Aluva
- 12. Dr Ani Kurian, Assistant Professor in Zoology, Nirmala College, Muvattupuzha
- 13. Dr. Elizabeth V. Mathew, Assistant Professor, Dept of Zoology, U C College, Aluva 683102
- 14. Jaya S, Assistant Professor, Department of Zoology, Nirmala College, Muvattupuzha
- 15. Diya Dominic D V, Assistant Professor, Department of Biosciences, U C College, Aluva
- 16. Bincy Jacob, Assistant Professor, Department of Biosciences, Union Christian College, Aluva.
- 17. Dr. Anu Anto, Assistant Professor, Department of Zoology, St. Xavier's College for Women Aluva
- 18. Dr. Mini K.D. Associate Professor, Dept. of Zoology, Sree Sankara College, Kalady
- 19. Dr.Minimol K.C, Associate Professor, Dept. of Zoology, Sree Sankara College Kalady

- 20. Dr.Binitha R.N, Assistant Professor in Zoology, Mar Athanasius College (Autonomous), Kothamangalam
- 21. Dr. Helvin Vincent, Assistant Professor in Zoology, St. Teresa's College (Autonomous), Ernakulam
- 22. Bany Joy, Assistant Professor, Department of Zoology, Newman College Thodupuzha
- 23. Prof. Dr.Rema.L.P, Principal, Government Arts and science College, Vypin
- 24. Dhanya Balakrishnan, Assistant Professor, Department of Zoology, Maharajas College, Ernakulam
- 25. Dr. Susha T K, Associate Professor and Head (Retd), St. Peters College, Kolencherry.
- 26. Dr.A.U.Arun, Professor and Head, St.Peters College, Kolencherry.
- 27. Dr.Reema Kuriakose, Associate Professor and Head (Retd), St.Teresas College, Ernakulam
- 28. Dr.Niladevi.K.N, Assistant Professor, Dept of Zoology, Union Christian College, Aluva 683102
- 29. Dr. Meera Jan Abraham, Associate Professor, St. Teresas College, Ernakulam
- 30. Job Liyo, Assistant Professor, Dept of Zoology, St. Thomas College, Kozhencherry, Pathanamthitta.
- 31. Dr. Prabha Pillai, Assistant Professor., P.G. & Res. Dept. of Zoology, NSS Hindu College, Changanacherry
- 32. Dr.C.P.Anithadevi, Assistant Professor, P.G. & Res. Dept. of Zoology, NSS Hindu College, Changanacherry
- 33. Dr.Retina I Cleetus, Assistant Professor, Dept. of Zoology, St. Alberts College (Autonomous), Ernakulam
- 34. Hayarnnisa.M, Assistant Professor, Dept. of Zoology, Government Arts and Science College, Elanthoor.
- 35. Nimila.P.J, Assistant Professor, Dept. of Zoology, St. Alberts College (Autonomous), Ernakulam
- 36. Syam Mohan, Associate Professor, Department of Biosciences, Union Christian College, Aluva.
- 37. Asha M P, Assistant Professor, Department of Biosciences, Union Christian College, Aluva.
- 38. Feba Achu Andrews, Assistant Professor, Dept. of Zoology, Kuriakose Gregorios College, Pampady
- 39. Dr. Anu P Sebastian, Assistant Professor in Zoology, Assumption College (Autonomous),

- Changanacherry.
- 40. Dhanush B Danes, Assistant Professor, Dept of Zoology, Union Christian College, Aluva 683102
- 41. Ahna Ameer, Assistant Professor, Department of Biosciences, Union Christian College, Aluva
- 42. Dr. Raju Thomas K, Assistant Professor, Dept of Zoology, Mar thoma College, Thiruvalla 689103
- 43. Dr. Tessa Thomas, Assistant Professor, Dept of Zoology, St. Aloysius College, Edathua
- 44. Dr. Don Xavier N D, Assistant Professor, Dept. of Zoology, St. Alberts College (Autonomous), Ernakulam
- 45. Dr.Smitha N R, Assistant Professor & HoD, Dept. of Zoology, The Cochin College, Kochi.
- 46. Dr. Vineeth Kumar T V, Assistant Professor, Dept. of Zoology, The Cochin College, Kochi.
- 47. Dr.Manju V Subramanian, Assistant Professor, Dept. of Zoology, The Cochin College, Kochi.
- 48. Teena James, Assistant Professor, Dept. of Zoology, Alphonsa College, Pala
- 49. Dr.Teji K T, Assistant Professor in Zoology, Morning Star Home Science College, Angamaly.
- 50. Dr. Aneymol V S, Assistant Professor, Dept of Microbiology, St. Xavier's College for Women Aluva.
- 51. Sherin A Abraham, Assistant Professor, Department of Biosciences, Union Christian College, Aluva.
- 52. Dr. Mathew Thomas, Assistant Professor in Zoology, St. Thomas College Palai.
- 53. Dr.Sr. Manju Elizabeth Kuruvila, Associate Profssor. & HoD, Dept. of Zoology, Alphonsa College, Pala.
- 54. Dr. Pushpa Geetha S, Assistant Professor, Dept. of Zoology, CMS College, Kottayam.
- 55. Dr. Prakasan K, Associate Professor, Dept. of Zoology, Maharaja's College, Ernakulam.
- 56. Dr. Latha P Cheriyan, Associate Professor, Dept. of Zoology, Marthoma College, Thiruvalla 689103.
- 57. Priya Thomas, Assistant Professor, Dept of Zoology, BCM College, Kottayam.
- 58. Varun Jolly, Assistant Professor, Dept. of Zoology, BCM College, Kottayam.
- 59. Binu Correya, Assistant Professor in Zoology, St. Xavier's College for Women,

#### Aluva:683101

- 60. Dr. Annie Feby, Assistant Professor in Zoology, St. Xavier's College for Women, Aluva:683101
- 61. Dr. Baby Divya, Assistant Professor in Zoology, St. Xavier's College for Women, Aluva:683101
- 62. Dr. Seema K, Assistant Professor in Zoology, St. Xavier's College for Women, Aluva:683101
- 63. Rose Mary N J, Assistant Professor in Zoology, K E College, Mannanam.
- 64. Dr.Femi Anna Thomas, Assistant Professor in Zoology, Union Christian College, Aluva.
- 65. Dr. Ann Mary Jacob, Assistant Professor in Zoology, Union Christian College Aluva
- 66. Dr. Maya George, Assistant Professor, Dept. of Zoology, Alphonsa College, Pala.
- 67. Poornima Baby, Assistant Professor, Dept. of Zoology, Alphonsa College, Pala
- 68. Rima Joseph, Assistant Professor in Zoology, Union Christian College Aluva.

